

2017 CCRPI Post Data Collection





gadoe.org

- When is the Post Data Collection Application open?
 - May 2nd June 22nd
- What is the purpose of this application?
 - This application collects post data for Innovative Practice and Personalized Climate from schools that provided pre data.
- How is information from this application used?
 - The application provides needed post data to support the outcomes outlined in the submitted pre data application.
- Who can access this application?
 - District Level Users
 - Principal Level Users
- Are schools required to participate in this activity?
 - No, these indicators are optional and schools are not required to participate.

2017 CCRPI Optional Exceeding The Bar Indicators



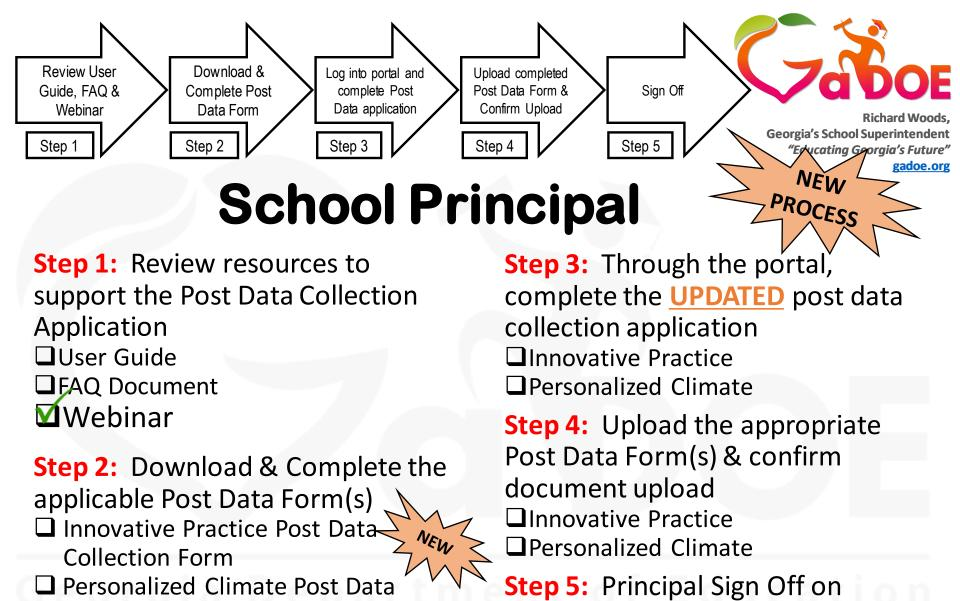
gadoe.org

School or LEA Defined Innovative Practice

- Exceeding the Bar indicator #8 for high schools, #5 for middle schools, and #5 for elementary schools:
- School or LEA-defined innovative practice accompanied by data supporting improved student achievement: examples include but are not limited to Charter System, Georgia College and Career Academy, Striving Reader initiative, dual language immersion program, Literacy Design Collaborative (LDC) and/or Mathematics Design Collaborative (MDC), Response to Intervention (RTI), Positive Behavioral Interventions & Supports (PBIS), local instructional initiatives, etc. Practice must be reported via the CCRPI Data Collection application.

School or LEA Research/Evidence-Based Program/Practice designed to facilitate a Personalized Climate

- Exceeding the Bar indicator # 9 for high schools, #6 for middle schools and #6 for elementary schools. This data collection also supports additional considerations for the School Climate Star Rating for all school levels.
- School or LEA **Research/Evidence-based Program/Practice** designed to facilitate a **personalized climate** in the school: examples include but are not limited to Teachers as Advisors program; mentoring program; Positive Behavioral Interventions & Supports (PBIS); service-learning program; peer mediation; conflict mediation.



Application through Portal

☐ Completed

Collection Form You will need your pre data collection application to successfully complete

the post data collection application



Download & Complete Post Data Form

Step 2

Log into portal and complete Post-Data application

Step 3

Upload completed Post Data Form & Confirm Upload

Step 4

Sign Off Step 5



Georgia's School Superintendent "Educating Georgia's Future" gadoe.org

Steps 1 & 2: Review Resources & **Download Post Data Forms**

- www.Gadoe.org → Accountability → Resources for Educators \rightarrow "2017 CCRPI Resources"
- **Resources for Educators:** http://www.gadoe.org/Cur riculum-Instruction-and-Assessment/Accountability /Pages/For-Educators.aspx



CCRPI Reports

General Resources

- Principals' Guide to the CCRPI 05.18.16
- Ensuring Accurate Career Data for CCRPI 04.16.16
- Ensuring Accurate Graduation Data for CCRPI 03.15.17
- Cohort Graduation Rate Guidance



- 2017 CCRPI Post Data Collection Webinar 05.03.17 (PPT, Recording)
- 2017 CCRPI Post Data Collection FAQ
- 2017 CCRPI Post Data Collection User Guide
- 2017 CCRPI Innovative Practice Post Data Collection Form.
- 2017 CCRPI Personalized Climate Post Data Collection Form

Accountability Archives

Troubleshooting: Read Mode



File Tools

View

<u>Tip 1</u>

Richard Woods, Georgia's School Superintendent "Educating Georgia's Future" gadoe.org

2017 CCRPI Innovative Practice Post Data Collection Form

The User Guide provides critical guidelines to complete both the portal application and the post data collection form. Post data user guide, FAQ, and webinar resources are posted on the Accountability website. Only schools that submitted a pre data form will be able to upload the post data form in the portal.

All shaded cells <u>must</u> be completed in order to be eligible for review to potentially receive credit for this optional ETB.

System Code: Numeric district code	Click to enter text.	Click to enter text.	
System Name:	Click here to enter text.		
School Name:	Click here to enter text.		

If you continue to have trouble with the form please contact August Ogletree at aogletree@doe.k12.ga.us

- Open the document in word
- Select View
- Select "Edit Document"

Tip 2

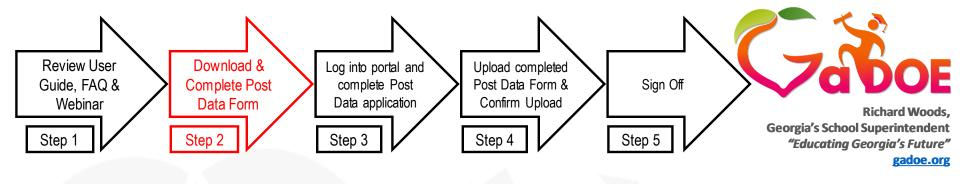
Click on "File"
Click on "Options" (on the left)
On the General Tab look for "Start Up
Options"

Remove the Check in front of the box "Open e-mail attachments and other uneditable files in reading view" under the Start up options heading

- Click OK
- Open document

5/3/2017

6



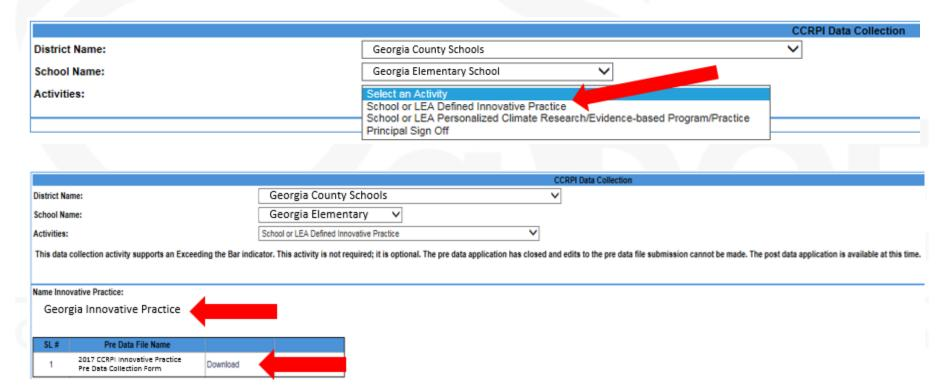
Step 2: Complete Innovative Practice Post Data Collection Form

Review the Pre Data Form



Richard Woods, Georgia's School Superintendent "Educating Georgia's Future" gadoe.org

- 1. Review the Pre Data Collection Form
- Download the document from the portal to review





"Educating Georgia's Future"

gadoe.org

2017 CCRPI Innovative Practice Post Data Collection Form

The User Guide provides critical guidelines to complete both the portal application and the post data collection form. Post data user guide, FAQs and webinar resources are posted on the Accountability website. Only schools that submitted a pre data form will be able to upload the post data form in the portal.

All shaded cells <u>must</u> be completed in order to be eligible for review to potentially receive credit for this optional ETB.

System Code: Numeric district code	Click to enter text.	School Code: Numeric four digit school code	Click to enter text.
System Name:	Click here to enter text.		
School Name:	Click here to enter text.		

Innovative Practice Target Population

All shaded cells <u>must</u> be completed in order to be eligible for application review to potentially receive credit for this optional ETB. Refer to Post Data User Guide for critical guidelines and additional information

additional information.	
Target Grade Level(s)	 Indicate the grade level(s) of the students included in this practice (may be 1 grade level or multiple grade levels) This should match the target grade levels as identified in the predata application. Only those students in the identified target grade level(s) and who participated in this practice should be included in the post data form
Target Subgroup(s) (can be all students)	 Identify the subgroup population If including all students in the grade level(s), use "All" as the subgroup This should match the target subgroup(s) identified in the predata application Only those students in the identified target subgroup(s) and who participated in this practice should be included in the post data form
Target Content Area(s)	 Indicate the content area(s) of focus for this practice which were included in this innovative practice This should match the target content area(s) as identified in the pre data application and who participated in this practice Only those students who participated in this practice in the identified target content area(s) should be included in the post data form



Richard Woods, Georgia's School Superintendent "Educating Georgia's Future" gadoe.org

Innovative Practice Post Data			
All shaded cells <u>must</u> be completed in order to be eligible for review to potentially receive credit for this optional ETB. Refer to Post Data User Guide for critical guidelines and additional information.			
Post data collection period (may be same day)	 Enter beginning and end of the post data collection period dates using mm/dd/yyyy format All post data may be collected in a single day Pre and post data may be current school year (fall to spring) or prior school year to current school year (spring to spring) 		
Total number of students in target population Minimum 15 students required (in both pre and post data)	 This is the total number of students (n count) who completed the post data collection and were included in the innovative practice treatment The minimum student count for both pre and post is 15 These are the students identified in the previous table (target population) If your school included multiple goals and/or aggregate scores in the pre data application, then an n count for each identified subgroup must be entered here. Each of those subgroups must meet the required n count of 15. While the target student population must remain the same, the actual students included in this application may change due to student mobility as students enter/exit the program or school. 		
Post data source Must be the same one used in the pre data application	 The identified post data source in the post data application should be the same as the identified pre data source found in the pre data application Please remember that the pre data application required that the pre data source must be generated from a norm referenced or criterion referenced measurement; or a GaDOE approved assessment utilized in CCRPI (ACCESS, ACT, AP, GAA, Georgia Milestones, IB, SAT) 		





Richard Woods,
Georgia's School Superintendent
"Educating Georgia's Future"
gadoe.org

Single Numeric goal of practice • Copy and paste the single numeric goal stated in the pre data form here in the post data form	The numeric increase which must be met in order to be eligible for award One goal for the entire identified target population	
Post data score description Description of the post data score below (e.g. average of Georgia Milestones 3 rd grade ELA Scale Scores)	 This is a description of the post data score such as "average" or "frequency" and should be the same as the description used in the submitted pre data form. For example: if an average was reported in the pre data form then an average must be reported in the post data form to ensure comparable scores in measuring change toward the identified single number goal of the practice. 	
Post data score (aggregate score) Provide the single numeric score (e.g., 510) Student level data used in the calculation of the post data score must be maintained at the local level	 This is the single, aggregate, numeric post data score or value In the event that multiple aggregate scores were provided for multiple subgroups in the pre data application, then scores for each of those subgroups must be provided in the post data application. Student level data used in the data score for both the pre and post data forms should be maintained at the local level 	

2017 Innovative Practice Form Scoring Rubric Pre and/or post form not uploaded or field(s) are blank/missing Pre and/or post form was modified Innovative Practice Description Description of practice is unclear Dates of program are not clearly defined or are outside of school year Frequency of program is not clearly defined Innovative Practice Target Population Target grade level(s) not clearly identified Target subgroup(s) not clearly identified Target content area(s) are not clearly identified Target population is not aligned with description of practice Target population is not aligned between pre and post forms Innovative Practice Pre and Post Data Date of pre data and/or post data collection period are not clearly identified Date of pre data and/or post data collection period are outside of acceptable window as defined as either (1) current year and prior year or (2) fall and spring of current year Total number of students in target population (1) are not identified, (2) are unfounded, or (3) does not meet minimum student count (15) Data source not clearly identified Data source does not come from a norm or criterion referenced measurement or data source utilized for CCRPI (ACCESS, ACT, AP, GAA, Georgia Milestones, IB, SAT) Data source reference not clearly cited Data are not aligned with description of practice Numeric goal of the program is not clearly stated Aggregate data score missing or format not aligned between pre and post forms Data sources not aligned between pre and post forms Identified numeric goal not met (pre to post data)



Richard Woods, Georgia's School Superintendent "Educating Georgia's Future" gadoe.org

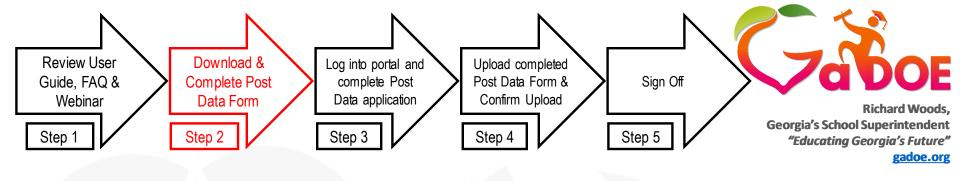


Does it all line up from pre to post?




Richard Woods, Georgia's School Superintendent "Educating Georgia's Future"

System & School Code in post data collection application match information entered in pre data
application
Target Grade Level(s) listed in post data collection application match target grade level(s) from
pre data application (do not add to or omit any grade levels reported from pre data application)
Target Subgroup(s) in post data collection application match the identified target subgroup(s)
from the pre data application
Target Content Area(s) in post data collection application match the identified content area(s)
from the pre data application
Total number of students comes from only those students from the target subgroup(s) &
grade(s) listed above which are included in my post data aggregate score
Post data source is the same one used in the pre data application. The same norm-referenced
assessment measure was used for both the pre and post test
Single numeric goal of the practice is the same in both my pre and post data forms
Post data score description reports the same calculation of data
Post data score includes only those students listed above for the target grade level(s), target
subgroup(s), target content area(s), target number of students who had post data scores for the
identified post data norm referenced assessment



Step 2: Complete Personalized Climate Post Data Collection Form

PBIS Schools





If your school recognized by the GaDOE for implementation of Positive Behavioral Interventions and Supports (PBIS) with fidelity, then you do not need to fill out or submit the Post Data Collection form or complete the application. The final award will be provided to Safe and Drug Free Schools by the PBIS Team.

PBIS must be implemented with fidelity and approved by the GaDOE PBIS team

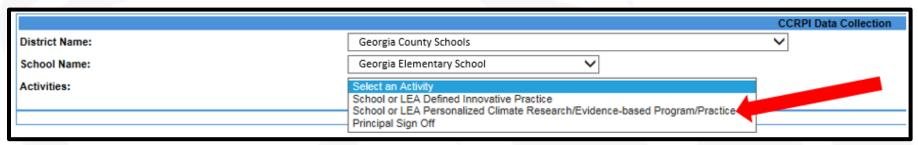
Review the Pre Data Application

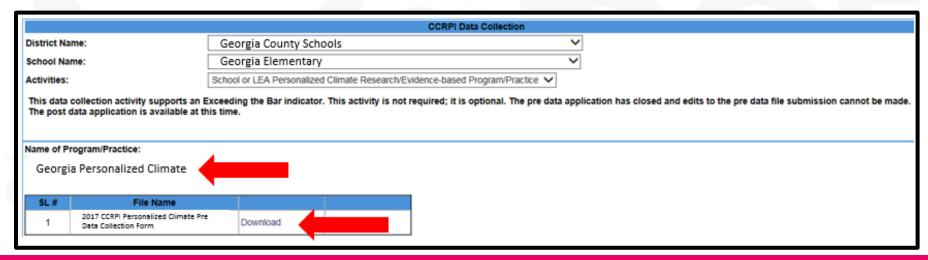


Georgia's School Superintendent
"Educating Georgia's Future"

gadoe.org

- 1. Review the document saved to your computer
- 2. Download the document from the portal to review







Richard Woods, Georgia's School Superintendent "Educating Georgia's Future" gadoe.org

2017 CCRPI Personalized Climate Post Data Collection Form

The User Guide provides critical guidelines to complete both the portal application and the post data collection form. Post data user guide, FAQs, and webinar resources are posted on the Accountability website. Only schools that submitted a pre data form will be able to upload the post data form in the portal.

All shaded cells <u>must</u> be completed in order to be eligible for review to potentially receive credit for this optional ETB and School Climate Star Ratings.

System Code: Numeric district code	Click here to enter text.	School Code: Numeric four digit school code	Click here to enter text.
System Name:	Click here to enter text.		
School Name:	Click here to enter text.		

P	ersona	lized	Clima	ate Po	net D	ata
	CIOUIIA	11264	CHILL		JOL D	ala

All shaded cells <u>must</u> be completed in order to be eligible for review to potentially receive credit for this optional ETB. Refer to Post Data User Guide for critical guidelines and additional information.

this optional ETB. Refer to Post Data Oser Guide for childal guidelines and additional information.					
Total number of students and	Student Count	Total number of students in the building			
adults in school (all students must be included in practice while the count of adults is only applicable if described in the practice)	Adult Count (if applicable)	Total number of adults included in the practice If adults are not included, enter "NA"			
Post data collection period (may be same day)	 Enter beginning and end of the post data collection period dates using mm/dd/yyyy format All data may be collected in a single day Pre and post data may be current school year (fall to spring) or prior school year to current school year 				
Post data source (select one)	The identified post data source in the post data application should be the same as the identified pre data source found in the pre data application				
Single numeric goal of program/practice Copy and paste the goal from the pre data collection application	The numeric increase which must be met in order to be eligible for award One school wide goal				
Post data score description	 This is a description of the post data score such as "average" or "frequency" and should align with the description of the pre data score For example: if a frequency was reported in the pre data form then a frequency must be reported in the post data form to ensure comparable scores in measuring change toward the identified single number goal of the practice. 				
Post data score (aggregate score) Student level data used in the calculation of the post data score must be maintained at the local level	 This is the single, aggregate, numeric post data score or value Student level data used in the data score for both the pre data form and post data form should be maintained at the local level 				

local level




Richard Woods, Georgia's School Superintendent "Educating Georgia's Future" gadoe.org

2017 Personalized Climate Application Scoring Rubric Pre and/or post application not uploaded or field(s) are blank/missing Pre and/or post application form was modified Personalized Climate Description Goal of program/practice not identified Description of program/practice is unclear Description of program/practice is not aligned to identified goal of the program/practice Research/evidence-based program/practice not identified Research/evidence-based program/practice is not listed on NREPP website Research/evidence-based program/practice is not replicated in peer-reviewed publication Research/evidence-based program/practice is not clearly cited PBIS must be implemented with fidelity and approved by the GaDOE PBIS team Dates of program/practice are not clearly defined or are outside of school year Frequency of program/practice is not clearly defined Personalized Climate Pre and Post Data Description of how the program serves the school wide population is not clear Target population is not school wide Total number of students and adults (if applicable) is not clearly identified or is unfounded Date of pre data and/or post data collection period are not clearly identified Date of pre data and/or post data collection period are outside of acceptable window as defined as either (1) current year and prior year or (2) fall and spring of current year Data source not clearly identified Data are not aligned with description of program/practice Numeric goal of the program/practice is not clearly stated Aggregate data score missing or format not aligned between pre and post application Data sources not aligned between pre and post application Identified numeric goal not met (pre to post data)

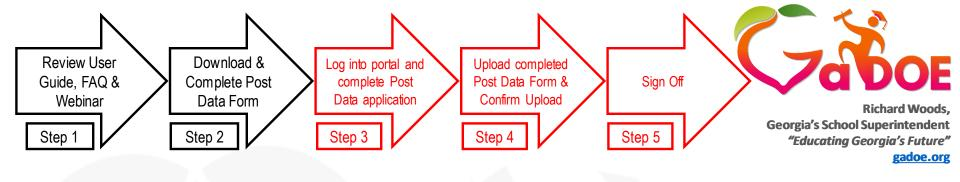


Richard Woods, Georgia's School Superintendent "Educating Georgia's Future" gadoe.org

Does it all line up from pre to post?



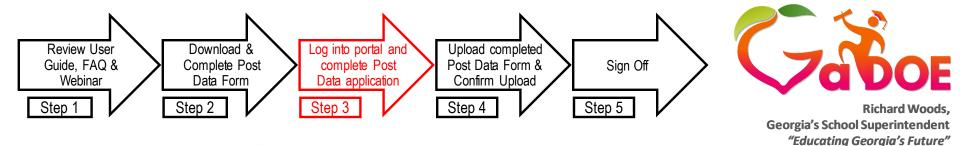
□ System & School Code in post data collection application match information entered in pre data application
 □ Post data source is the same one used in the pre data application
 □ The single numeric goal of the practice is the same in both my pre and post data forms
 □ The post data score description reports the same calculation of data
 □ The post data score includes data for all students at the school level & adult data if reported in the pre data collection form



Steps 3 - 5 Completing Post Data Collection Application, Confirming Upload, & Sign Off


5/3/2017 22

Georgia Department of Education



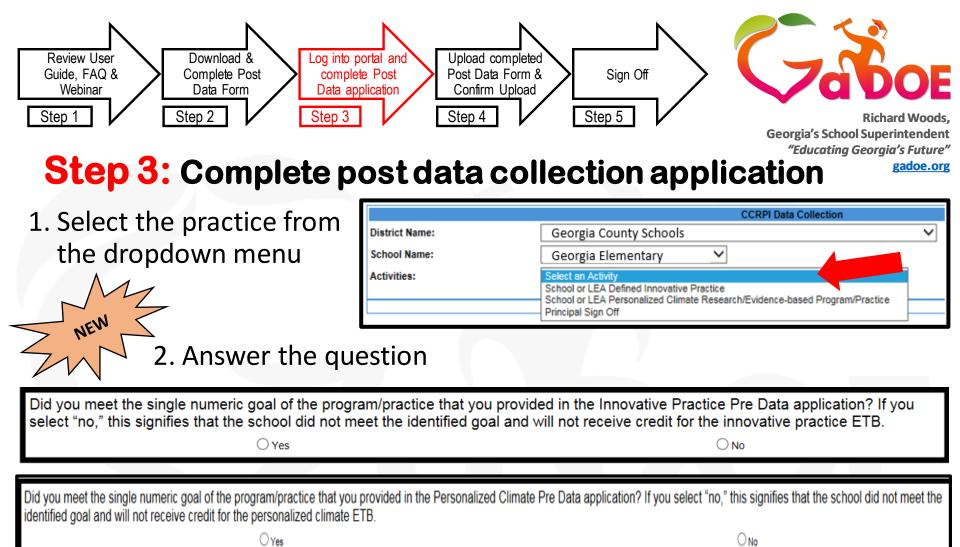
Step 3: Logging into the portal

- Browser: Internet Explorer
- Use GaDOE Portal & Login https://portal.doe.k12.ga.us/Login.aspx
- CCRPI → CCRPI Data Collection

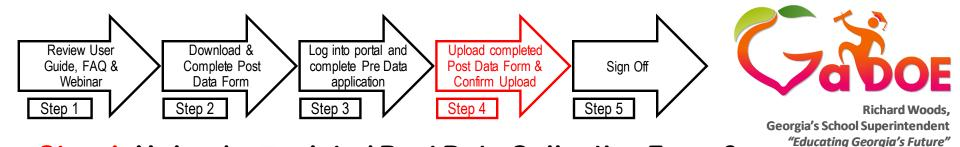


gadoe.org

- Trouble Accessing the Portal:
 - Contact the GaDOE Information Systems Customer Support Center: 800 869-1011 or dticket@doe.k12.ga.us



- YES signifies that the school did meet the identified goal. The completed appropriate post data collection form must be uploaded.
- No signifies that the school did not meet the identified goal. The school will not receive credit for this optional ETB.



Step 4: Upload completed Post Data Collection Form & Confirm upload

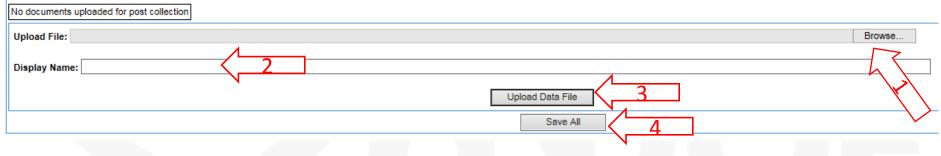
Upload Post Data Collection Form

- 1. Browse & select document to upload
- 2. Enter Display Name

3. Select "Upload Data File

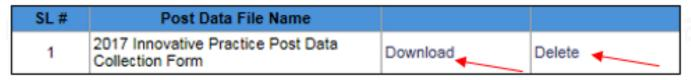
gadoe.org

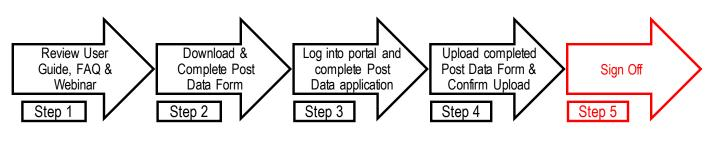
4. Select "Save All"



Confirm

- Document has uploaded
- ☐ Correct document is associated with the correct practice



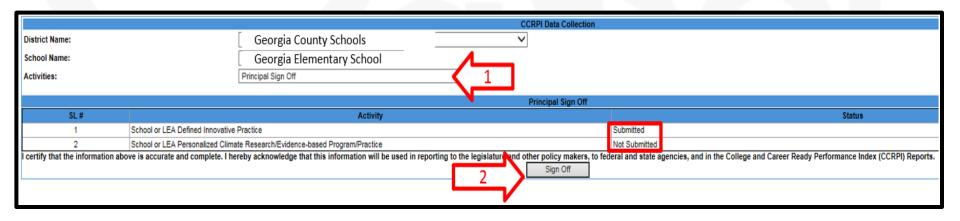





Georgia's School Superintendent "Educating Georgia's Future" gadoe.org

Step 5: Principal Sign Off

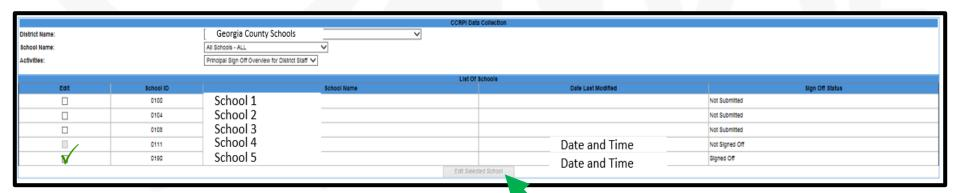
- Select "Principal Sign Off"
- Confirm Status
- Select Sign Off




District User



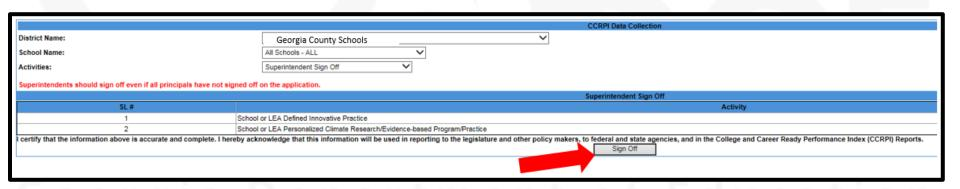
- Review applications at school level
- Monitor status of schools as they work to submit their applications
- Reopen a school's application
 - Select box beside school
 - Select "Edit Selected School"



Superintendent Sign Off




- Select "Superintendent Sign Off"
- Select "Sign Off"
- After Sign Off, name, date and time stamp will replace the Sign Off button






Support





- GaDOE Portal: https://portal.doe.k12.ga.us/Login.aspx
- Accountability: http://www.gadoe.org/Curriculum-Instruction-and-assessment/Accountability/Pages/default.aspx
- Accountability Resources For Educators: <u>http://www.gadoe.org/Curriculum-Instruction-and-Assessment/Accountability/Pages/For-Educators.aspx</u>
- Safe and Drug-Free Schools: https://www.gadoe.org/Curriculum-Instruction/Pages/Safe-and-Drug-Free-Schools.aspx
- Positive Behavioral Interventions and Supports (PBIS):
 http://www.gadoe.org/Curriculum-Instruction-and-Assessment/Special-Education-Services/Pages/Positive-Behavioral-Interventions-and-Support.aspx





Contact your Accountability Specialist for

- questions about the functionality of the Portal
- support navigating to the 2017 data collection resources
- questions about <u>innovative practice</u>

Contact Safe and Drug-Free Schools for

- questions about <u>personalized climate</u>
- support accessing 2016 Georgia School Climate survey data

Contact the PBIS team for

- inquires about officially recognized GaDOE PBIS schools
- The 2017 list of school has not been finalized at this time

Additional Contact Information



Safe and Drug-Free Schools

Marilyn Watson
Program Manager,
mawatson@doe.k12.ga.us
or (404) 461-7179

Jeff Hodges Program Specialist, jhodges@doe.k12.ga.us or (404) 463-7891

PBIS Team

Justin Hill
Program Manager,
juhill@doe.k12.ga.us
or (404) 657-9953

Sharon Champion
Administrative Support,
sharon.champion@doe.k12.ga.us
or (404) 463-9238

Questions and Answers



Richard Woods, Georgia's School Superintendent "Educating Georgia's Future" gadoe.org

Allison Timberlake, Ph.D., Director of Accountability atimberlake@doe.k12.ga.us or (404) 463-6666

Kris Floyd, Accountability Specialist kfloyd@doe.k12.ga.us or (404) 463-1175

August Ogletree, Ph.D., Accountability Research Specialist aogletree@doe.k12.ga.us or (404) 463-6675

Qi Qin, Assessment Specialist, Growth Model qqin@doe.k12.ga.us or (404) 657-0311 Re Tianna Sims, Ph.D., Accountability Research Specialist tsims@doe.k12.ga.us or (404) 463-1166

Paula Swartzberg, Program Manager pswartzberg@doe.k12.ga.us or (404) 463-1539

Melissa Fincher, Ph.D., Deputy Superintendent for Assessment and Accountability mfincher@doe.k12.ga.us or (404) 651-9405

GaDOE Customer Service Survey: http://gadoe.org/surveys/AsAc-H8PBVZM