

## eDIRECT: Monitor Student Progress Quick Start Guide

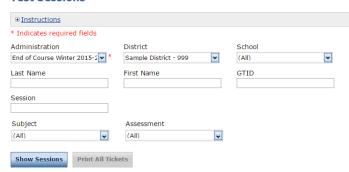
## Finding Sessions "In Progress"

- https://ga.drcedirect.com/
- Log on to the eDIRECT website.
- Choose Test Management then click on Manage Test Sessions.



- Choose the correct Administration
- Choose the school if required
- Click the Status Summary Tab
- Click Show Sessions
  - This shows all students who are in the system.

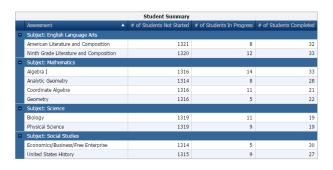
## **Test Sessions**



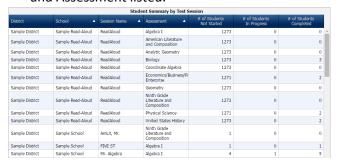
 The Session Summary will show the total number of Sessions in Progress

3		
Session Summary		
Status	Session Count	
Not Started		12
In Progress		32

 The Student Summary will show the number of Students in Progress for each course.



 The Student Summary by Test Session will show the number of students in progress with School, Session and Assessment listed.

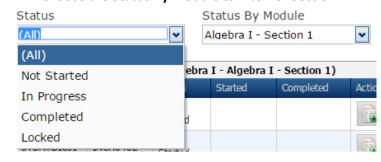


## **Unlocking Test Sessions**

- In **Test Sessions**, click on the **Sessions** tab.
- Choose your **School**, **Subject** and **Assessment**.
- Click Show Sessions.
- Choose Edit/Print Ticket Status for the correct Session.



- Search for students by the Status of In Progress or Locked. The status of a section that is In Progress will change to Locked overnight.
- Choose the **Status By Module** to filter for **Section**.



 Click the **Unlock** icon to Unlock student's test.

