Funding Overview and Practical Considerations



Dr. John D. Barge, State School Superintendent "Making Education Work for All Georgians" www.gadoe.org

5/3/2012

1

Agenda

Types of Charter Schools

• Funding Differences

Funding Overview

- State
- Local
- Federal
- Grants/Fundraising

State/QBE Funding

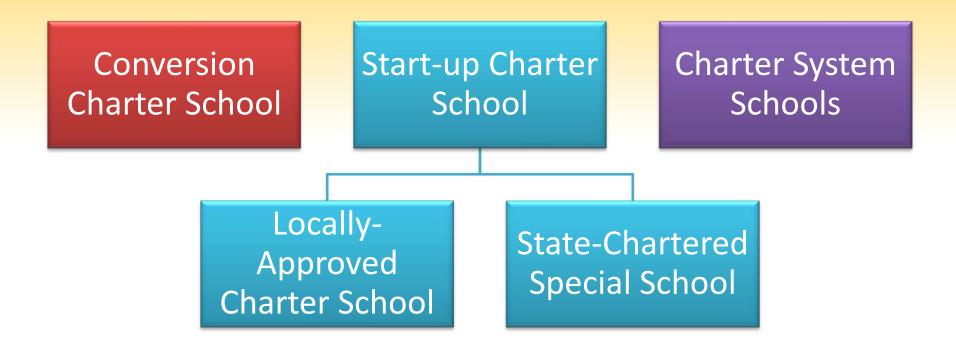
- Formula
- Waivers
- Allotment Sheet

Local Funding

Helpful Links

Questions

Types of Charter Schools



Dr. John D. Barge, State School Superintendent

Conversion Charter School

Definition	 Traditional public school that becomes a charter school Gains additional flexibility in exchange for higher levels of accountability
Facts & Features	 31 conversion charter schools in Georgia Strategy for turning around low-performing schools
Relative Advantages:	 Student population, building, and operational systems and structures are already in place
Federal/State Compliance	 Must comply with all Federal laws and regulations Must comply with all State laws, rules and regulations not waived by the Charter

Dr. John D. Barge, State School Superintendent

Start-up Charter School

Definition	 Started by private individuals, private organizations, or state and local public entities
Facts & Features	 Did not exist prior to the petition Most common type of charter school in Georgia (85)
Relative Advantages	 Opportunity to start a school with everything needed to be a successful school
Federal/State Compliance	 Must comply with all Federal laws and regulations Must comply with all State laws, rules and regulations not waived by the Charter

Dr. John D. Barge, State School Superintendent 6/27/2011 5

State Chartered Special School • A start-up charter school approved by the State Board of Definition Education after being denied by a local district Facts & Functions as its own Local Education Agency (LEA) Did not exist prior to the petition Features Relative Freedom from the oversight of a local district **Advantages** Federal/State Must comply with all Federal laws and regulations Must comply with all State laws, rules and regulations not Compliance waived by the Charter

Funding Overview



Dr. John D. Barge, State School Superintendent "Making Education Work for All Georgians" www.gadoe.org

5/3/2012

7

State/QBE

- The Quality Basic Education Act was enacted into law by the 1985 session of the Georgia General Assembly.
- The Act set out the provisions for educational funding for grades Kindergarten through twelve.
- Pre-K is not funded through QBE

State/QBE (cont'd)

- Georgia utilizes a state funding formula that is based on the full-time equivalent (FTE) student counts in nineteen instructional programs.
- Cost components are identified for each program.
- Programs are weighted to reflect estimated costs associated with each program.

Waivers

- The QBE Act (as amended) imposes certain requirements on school systems:
 - Maximum class sizes
 - Minimum expenditure levels
 - Employment requirements for Certificated Staff
- Charter schools have the ability to waive these requirements through specific or broad flexibility waivers.
 - A charter school may waive most state laws and SBOE rules, with the exception of those pertaining to health and safety, <u>funding formulas</u>, and accountability provisions.

Components of the QBE Formula



Dr. John D. Barge, State School Superintendent "Making Education Work for All Georgians" www.gadoe.org

Full Time Equivalent Students (FTE)

- Obtained by using the student counts from March and October
- The count records the actual classes the students are attending for six segments of the school day.

Direct Instructional Costs

Include salaries and benefits for Teachers, paraprofessionals (Kindergarten only), Subject Specialists (Art, Music, Physical Education, Foreign Language), Counselors, Technology Specialists.

Consumable Materials, Textbooks, Travel, and Equipment Replacement.

Indirect Instructional Costs

Funds for Central Administration.

Funds for School Administration.

Facility Maintenance and Operations.

Funds for 20 Additional Days of Instruction.

Media

- Media Specialist salary and benefits
- Operations costs

Programs and Program Weights

- There are 19 different QBE programs.
- Six of these programs are for Exceptional Education students (Mild Resource, Moderate Resource, Moderate Self-Contained, Severe Self-Contained, Inclusion, and Gifted).
- QBE is a weighted funded formula based upon cost differentials for students in each program.

Programs and Program Weights

- Examples include:
 - Grades 9-12 is the Base Unit Cost and carries a weight of 1.0000.
 - Kindergarten carries a weight of 1.6601.
 - Middle School carries a weight of 1.1218.

Training and Experience (T&E)

- The formula provides salary funding for a T-4 teacher with 0 years of experience.
- T&E funds are provided to compensate for the difference between beginning and experienced teachers.
- The information is obtained from the CPI (Certified Personnel Information) report submitted to GADOE each October.

What does all this look like?



Dr. John D. Barge, State School Superintendent "Making Education Work for All Georgians" www.gadoe.org

GEORGIA SCHOOL SYSTEM



Dr. John D. Barge, State School Superintendent "Making Education Work for All Georgians" www.gadoe.org

OFFICIAL

Georgia State Department Of Education

Earnings Sheet for FY 2012

of the second						Earnings She	et for FY 20	12											
School System: 611 - Bibb	County	FY12 NEW M						T(HI@1.4762%)					THE BASIC UNIT COST IS DEFINED TO BE THE AMOUNT OF \$2,431						
-	<earnings (\$)<="" th=""><th></th><th>·</th><th>-Earned F</th><th></th><th>></th><th></th><th></th><th></th><th></th><th></th><th></th><th></th><th></th><th></th></earnings>						·	-Earned F		>									
1	<		E	amings (\$)		~~~~	<	Grade	s K-12	•									
DIRECT INSTRUCTIONAL COST	FTE	SALARY	OPERATING	QBE EARNINGS	LESS LOCAL 5 MILLS	STATE FUNDS	Teacher	Subj. Spec	Couns.	Tech. Spec									
Kindergarten Pgm	2,024	9,323,985	127,029	9,451,014	1,766,257	7,684,757	134.93		4.38	1.84									
Kindergarten Early Intr Pgm	28	166,985	1,757	168,742	31,535	137,207	2.55		0.06	0.03									
Primary Grade(1-3) Pgm	5,259	19,071,436	370,816	19,442,252	3,633,474	15,808,778	309.35	15.24	11.38	4.78									
Primary Grd Early Intrv(1-3) Pgm	297	1,610,488	20,942	1,631,430	304,891	1,326,539	27.00	0.86	0.64	0.27									
Upper Elementary Grd(4-5) Pgm	3,288	9,099,340	180,938	9,280,278	1,734,349	7,545,929	142.96	9.53	7.12	2.99									
UppElem Grd Early Intrv(4-5)	273	1,480,348	15,023	1,495,371	279,463	1,215,908	24.82	0.79	0.59	0.25									
Middle Grade(6-8) Pgm	8	21,889	440	22,329	4,173	18,156	0.35	0.02	0.01	0.01									
Middle School(6-8) Pgm	4,514	13,998,755	248,403	14,247,158	2,662,587	11,584,571	225.70	13.08	7.23	4.10									
High School Gen Educ(9-12)	4,715	12,371,686	463,065	12,834,751	2,398,628	10,436,123	205.00		11.79	4.29									
Vocational Lab(9-12) Pgm	1,004	3,000,930	314,060	3,314,990	619,523	2,695,467	50.20		2.51	0.91									
Students with Disab Cat I	117	824,606	27,327	851,933	159,214	692,719	14.63			0.11									
Students with Disab Cat II	162	1,403,351	18,785	1,422,136	265,777	1,156,359	24.92			0.15									
Students with Disab Cat III	697	7,838,633	131,598	7,970,231	1,489,520	6,480,711	139.40			0.63									
Students with Disab Cat IV Students with Disab Cat V	80	1,496,795	32,562	1,529,357	285,815	1,243,542	26.67			0.07									
Gifted Student Category VI	220 906	1,550,542	89,546	4,349,718	306,509 812,899	1,333,579	27.50			0.20									
	13	4,272,246 49,173	77,472	4,349,718	9,292	3,536,819 40,428	0.87			0.02									
Remedial Education Pgm Alternate Education Pgm	255	1,106,729	14,033	1,120,762	209,454	911,308	17.00		2.55	0.01									
Eng.Spkrs.of Other Lang.(ESOL)	255	466,756	2,439	469,195	87,686	381,509	8.29		2.55	0.25									
Spec Ed. Itinearant	30	400,700	2,433	34,294	6,409	27,885	0.23			0.00									
Spec Ed. Supplemental Speech				114,633	21,423	93,210									Earner	d Position	nc		
TOTAL DIRECT INSTRUC.	23,918	89,154,673	2,136,782	91,440,382	17,088,878	74,351,504	1,457.64	39.52	48.26	21.74	Supt.	Asst Supt	Prin.	Asst Prin.	Secty.	Acont.	VT/SW	Psych.	Sp Lo
INDIRECT COST																			<u> </u>
Central Admin		2,193,384	368,106	2,561,490	478,705	2,082,785					1.00	6.00			1.00	1.00	9.67	9.67	10
School Admin		5,639,815	169,182	5,808,997	1,085,617	4,723,380							42.00	37.61	47.88				
Fadility M & O			7,127,561	7,127,561	1,332,038	5,795,523													
Sub Total (INDIRECT O	OST)	7,833,199	7,664,849	15,498,048	2,896,360	12,601,688					1.00	6.00	42.00	37.61	48.88	1.00	9.67	9.67	10
MEDIA CENTER PGM.		2,340,735	337,116	2,677,851	500,451	2,177,400													
20 DAYS ADDITIONAL INSTRUC	TION	804,040		804,040	150,263	653,777													
STAFF & PROFESSIONAL DEV				560,515	104,752	455,763													
MIDTERM HOLD HARMLESS				1,369,743	255,985	1,113,758													
Amended Formula Adjustme	ent					(16,806,624)													
Charter System Adjustment																			
QBE FORMULA EARNINGS		100,132,647	10,138,747	112,350,579	20,996,689	74,547,266	1,457.64	39.52	48.26	21.74	1.00	6.00	42.00	37.61	48.88	1.00	9.67	9.67	10
CATEGORICAL GRANTS							NOTES	1. Expe	nditure Con	trois relation	a to dire	ct Instru	ctional cos	sts. media	center co	osts, star	T and pro	fession	al
Pupil Transportation Pgm (Inc	dudes 105 Dr	rivers and bus rep	placement funds	1,780,228		1,780,228			ment costs										
of 0)									ly to nor be										
Sparsity - Regular				0		0			th Insurance		-		-		6 In FY 20	012 (HB	78)		
Sparsity - Alternative Program Sub Total (SPARSITY)				0		0		3.'State	Special Ch	arter Suppl	ement *	subject t	to final ger	ieral fund	appropria	tion.			
Sub Total (SPARSITT)				U		0													
Migrant Education				0		0	1												
TOTAL EARNINGS FOR QU	ALITY BASIC	EDUCATION		114,130,807		76,327,494	1												
Education Equalization Fund	ng Grant			6,330,399		6,330,399	1												
Nursing Services				346,130		346,130	1												
TOTAL STATE FUNDING OF	THIS ALLO	TMENT SHEET		120,807,336		83,004,023	1												
Charter Commission Admin -	State					0	1												
Charter Commission Local Re	evenue					0	1												
State Health Reimbursement						67,132	1												
State Special Charter Supple				0		0													
TOTAL FUNDING ON THIS ALL	LOTMENT S	HEET		120,807,336		83,071,155													
							-												

9.67 10.91

9.67 10.91

9.67 10.91

3/2

8p Ed

Ldr

LEA APPROVED CHARTER



Dr. John D. Barge, State School Superintendent "Making Education Work for All Georgians" www.gadoe.org

OFFICIAL

Georgia State Department Of Education

Earnings Sheet for FY 2012

Robert Burley 701 Alto		chaole				-	HI@1.4762%)				THE	BASIC	UNIT CO	ST IS DEFI	NED TO	BE THE	AMOUN	T OF \$2	431.69
School System: 761 - Atla						FT12 SILE(F	<						01411 00				748000		
School: 0605 - KIPP West Academy-0605	Adanta You I<	ng scholars	E	amings (\$)			-	-Earned F Grade											
	-			anningo (#)			~	Grader	01012		1								
DIRECT INSTRUCTIONAL COST	FTE	SALARY	OPERATING	QBE EARNINGS	LESS LOCAL 5 MILLS	STATE FUNDS	Teacher	Subj. Spec	Couns.	Tech. Spec									
Kindergarten Pgm	0	0	0	0	0	0													
Kindergarten Early Intr Pgm	0	0	0	0	0	0]								
Primary Grade(1-3) Pgm	0	0	0	0	0	0]								
Primary Grd Early Intrv(1-3) Pgm	0	0		0	0	0]								
Upper Elementary Grd(4-5) Pgm	70	167,474	3,852	171,326	83,405]								
UppElem Grd Early Intrv(4-5)	7	32,815	385	33,200	16,162	17,038													
Middle Grade(6-8) Pgm	0	0	0	0	0	0													
Middle School(6-8) Pgm	238	638,080	13,097	651,177	317,004	334,173]								
High School Gen Educ(9-12)	0	0	0	0	0	0													
Vocational Lab(9-12) Pgm	0	0	0	0	0	0													
Students with Disab Cat I	0	0	0	0	0	0					1								
Students with Disab Cat II	0	0	0	0	0	0					1								
Students with Disab Cat III	5	48,613	944	49,557	24,125	25,432]								
Students with Disab Cat IV	0	0	0	0	0	0					1								
Students with Disab Cat V	0	0	0	0	0	0													
Gifted Student Category VI	0	0	0	0	0	0					1								
Remedial Education Pgm	0	0	0	0	0	0					1								
Atternate Education Pgm											1								
Eng.Spkrs.of Other Lang.(ESOL)	0	0	0	0	0	0					1								
Spec Ed. Itinearant				865	421	444					1								
Spec Ed. Supplemental Speech				0	0	0										d Position			
TOTAL DIRECT INSTRUC.	320	886,982	18,278	906,125	441,117	465,008					Supt.	Asst Supt	Prin.	Asst Prin.	Secty.	Acont.	VT/SW	Peych.	Sp Ed Ldr
INDIRECT COST																			
Central Admin		27,154	4,925	32,079	15,617	16,462													
School Admin		89,496	2,076	91,572	44,579	46,993													
Facility M & O			95,360	95,360	46,423	48,937													
Sub Total (INDIRECT C	OST)	116,650	102,361	219,011	106,619	112,392													
MEDIA CENTER PGM.		27,019	4,345	31,364	15,269	16,095													
20 DAYS ADDITIONAL INSTRUC	TION	10,221		10,221	4,976	5,245													
STAFF & PROFESSIONAL DEV				6,472	3,151	3,321													
MIDTERM HOLD HARMLESS																			
Amended Formula Adjustm	ent																		
Charter System Adjustment																			
QBE FORMULA EARNINGS		1,040,872	124,984	1,173,193	571,132	602,061													
	+						NOTES				·								
							NOTES												
							-												

STATE-CHARTERED SPECIAL SCHOOL



Dr. John D. Barge, State School Superintendent "Making Education Work for All Georgians" www.gadoe.org

OFFICIAL

Georgia State Department Of Education

Earnings Sheet for FY 2012

						Earnings She	et for FY 20	12											
School System: 7830103 -	CCAT					FY12 NEW MT	(HIM21.4762	%)			THE	BASIC	UNIT CO	ST IS DEFI	NED TO	BE THE	AMOUN	T OF \$2	,431.69
								-Earned P	ositions-										
	<		Ea	mings (\$)			-	Grades											
DIRECT INSTRUCTIONAL COST	FTE	SALARY	OPERATING	QBE EARNINGS	LESS LOCAL 5 MILLS	STATE FUNDS	Teacher	Subj. Spec	Couns.	Tech. Spec	ĺ								
Kindergarten Pgm	0	0	0	0	0	0	0.00		0.00	0.00	1								
Kindergarten Early Intr Pgm	0	0	0	0	0	0	0.00		0.00	0.00	1								
Primary Grade(1-3) Pgm	0	0	0	0	0	0	0.00	0.00	0.00	0.00	1								
Primary Grd Early Intrv(1-3) Pgm	0	0	0	0	0	0	0.00	0.00	0.00	0.00	1								
Upper Elementary Grd(4-5) Pgm	0	0	0	0	0	0	0.00	0.00	0.00	0.00	1								
UppElem Grd Early Intrv(4-5)	0	0	0	0	0	0	0.00	0.00	0.00	0.00]								
Middle Grade(6-8) Pgm	7	19,651	385	20,036	0	20,036	0.30	0.02	0.01	0.01]								
Middle School(6-8) Pgm	37	117,731	2,036	119,767	0	119,767	1.85	0.11	0.06	0.03	1								
High School Gen Educ(9-12)	46	123,842	4,518	128,360	0	128,360	2.00		0.12	0.04]								
Vocational Lab(9-12) Pgm	4	12,267	1,251	13,518	0	13,518	0.20		0.01	0.00	1								
Students with Disab Cat I	0	0	0	0	0	0	0.00			0.00	1								
Students with Disab Cat II	0	0	0	0	0	0	0.00			0.00]								
Students with Disab Cat III	4	46,156	755	46,911	0	46,911	0.80			0.00]								
Students with Disab Cat IV	3	57,591	1,221	58,812	0	58,812	1.00			0.00]								
Students with Disab Cat V	0	0	0	0	0	0	0.00			0.00									
Gifted Student Category VI	14	67,736	1,197	68,933	0	68,933	1.17			0.01	1								
Remedial Education Pgm	17	65,978	715	66,693	0		1.13			0.02]								
Alternate Education Pgm	2	8,906	110	9,016	0	9,016	0.13		0.02	0.00]								
Eng.Spkrs.of Other Lang.(ESOL)	0	0	0	0	0	0	0.00			0.00]								
Spec Ed. Itinearant				0	0														
Spec Ed. Supplemental Speech				0	0	_						Asst				Positio		_	Sp Ed
TOTAL DIRECT INSTRUC.	134	519,858	12,188	532,046	0	532,046	8.58	0.13	0.22	0.11	Supt.	Supt	Prin.	Asst Prin.	Secty.	Acont.	VT/SW	Peyoh.	Ldr
INDIRECT COST																			
Central Admin		12,202	2,062	14,264	0						0.00	0.00			0.00	0.00	0.05	0.05	0.10
School Admin		86,790	850	87,640	0								1.00	0.25	0.24				
Facility M & O			39,932	39,932	0														
Sub Total (INDIRECT C	OST)	98,992	42,844	141,836	0						0.00	0.00	1.00	0.25	0.24	0.00	0.05	0.05	0.10
MEDIA CENTER PGM.		10,650	1,746	12,396	0														
20 DAYS ADDITIONAL INSTRUC	TION	4,274		4,274	0														
STAFF & PROFESSIONAL DEV				3,245	0														
MIDTERM HOLD HARMLESS				0	0														
Amended Formula Adjustme	311					(124,309)													
Charter System Adjustment																			
QBE FORMULA EARNINGS		633,774	56,778	693,797	0	569,488	8.58	0.13	0.22	0.11	0.00	0.00	1.00	0.25	0.24	0.00	0.05	0.05	0.10
CATEGORICAL GRANTS	during 0 Date	and have even by	and the start of			-	NOTES	1. Expe	nditure Con	trois relatin	ng to dire	ct Instruc	ctional cos	sts, media	center co	sts, stat	f and pro	fessiona	al
Pupil Transportation Pgm (inc 0)	audes o Drive	ers and bus repla	cement runds or	0		•		develop	ment costs	and 20 Da	ys on Ad	ditional I	nstruction	have bee	n walved	and sha	all		
Sparsity - Regular				0		0		not appl	ly to nor be	enforceabl	ie againsi	ta local :	system in	FY 2012.					
Sparsity - Alternative Program	n			0		0			h Insurance								78)		
Sub Total (SPARSITY)				0		0		State	Special Ch	arter Suppl	lement 's	subject to	o final ger	ieral fund a	appropria	tion.			
				-															
Migrant Education				0		0													
TOTAL EARNINGS FOR QU	ALITY BASIC	EDUCATION		693,797		569,488													
Education Equalization Fund	ng Grant			0		0													
Nursing Services				21,762		21,762													
TOTAL STATE FUNDING OF	ITHIS ALLO	TMENT SHEET		715,559		591,250													
Charter Commission Admin -	State					0													
Charter Commission Local R	evenue					0													
State Health Reimbursement						94,528													
State Special Charter Supple				316,335		316,335													
TOTAL FUNDING ON THIS AL	LOTMENT S	HEET		1,031,894		1,002,113													
-						•	-												

Midterm Adjustment

- Funding count updated for Amended Budget.
- Fall 2010 Student Count used to update FY 2012.
- Fall 2011 count will update FY2012 (Amended).
- Systems with FTE gains receive additional funding.
- Systems with declining enrollment <u>DO Not</u> lose State Funds in the Amended Budget (Hold Harmless).

Austerity Cut

- Due to the current economic conditions in Georgia and the country as a whole an austerity reduction is included in the calculation of state funds earned by a school system.
- The deduction is approximately 16% of state funds earned by a school system.
- This deduction is identified on the allotment sheets as an amended formula adjustment.

Local Funding



Dr. John D. Barge, State School Superintendent "Making Education Work for All Georgians" www.gadoe.org

How is local funding calculated?

- Local revenue should be allocated to a local charter school on the same basis as for any local school in the local school system.
- Local funding is only earned by Start-Up and Conversion Charter Schools (Not by State-Chartered Special Schools).

How is local funding calculated? (cont'd)

- A ratio is created by dividing the QBE earnings of the charter school by the QBE earnings of the local approving school system.
- That ratio is multiplied by the local revenue generated by the local school system.

Example

Charter (C) QBE	System QBE (S)	Ratio (R)	Local Revenue (L)	Local Charter Funding
\$100	\$1,000	100/1,000	\$1,500	\$150
С	S	C/S=R	L	L*R



Dr. John D. Barge, State School Superintendent "Making Education Work for All Georgians" www.gadoe.org

Helpful Links

- Allotment Sheets
 - <u>http://app3.doe.k12.ga.us/ows-</u>
 <u>bin/owa/qbe_reports.public_menu?p_fy=2000</u>
- Revenue/Expenditure Reports by School System
 - <u>http://app3.doe.k12.ga.us/ows-</u>
 <u>bin/owa/fin pack revenue.entry form</u>
- Data Reporting/GADOE
 - <u>http://www.gadoe.org/Technology-Services/Data-</u> <u>Collections/Pages/Home.aspx</u>
- Charter Schools/GADOE
 - <u>http://www.gadoe.org/External-Affairs-and-Policy/Charter-</u>
 <u>Schools/Pages/default.aspx</u>



Dr. John D. Barge, State School Superintendent "Making Education Work for All Georgians" www.gadoe.org

Creating a Sustainable 5 Year Charter School Budget



Dr. John D. Barge, State School Superintendent "Making Education Work for All Georgians" www.gadoe.org

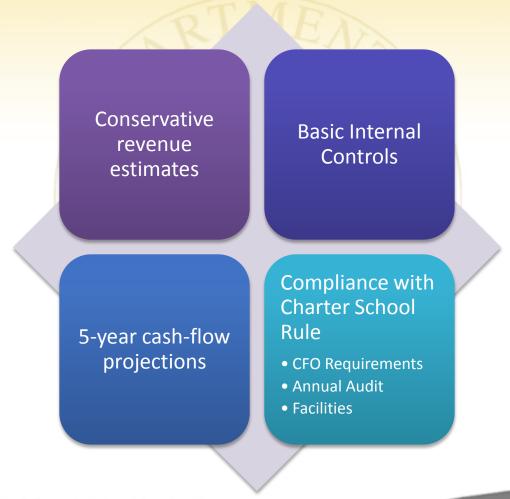
Governing Board Financial Management

- The ideal board member should have the following characteristics:
 - expertise in financial management and accounting.
 - experience in the financing and negotiation of commercial real estate.
 - broad management experience.



Dr. John D. Barge, State School Superintendent "Making Education Work for All Georgians" www.gadoe.org

Reasonable Financial Plan





Dr. John D. Barge, State School Superintendent "Making Education Work for All Georgians" www.gadoe.org

CFO Requirement

At the time you submit your petition you should have a highly qualified CFO or be in the process of recruiting one.

> Name the person OR provide details of job qualification and rigorous hiring process

List how their qualifications match state requirements

If CFO selected, please provide resume



Dr. John D. Barge, State School Superintendent "Making Education Work for All Georgians" www.gadoe.org

Dr. John D. Barge, S

CFO Requirement

Designation of a chief financial officer possessing the following credentials

Baccalaureate or higher degree in business, accounting, or finance from an accredited college or university and a minimum of four years experience in a field related to business; or

Documented experience of ten or more years in the field of business and financial management.



Dr. John D. Barge, State School Superintendent "Making Education Work for All Georgians" www.gadoe.org

Operational/ Financial Plan

What is a reasonable budget/financial plan? How do we make accurate, conservative revenue estimates?





Dr. John D. Barge, State School Superintendent "Making Education Work for All Georgians" www.gadoe.org

Dr. John D. Barge, State School Superintendent



A Quick Look at the Budget Template

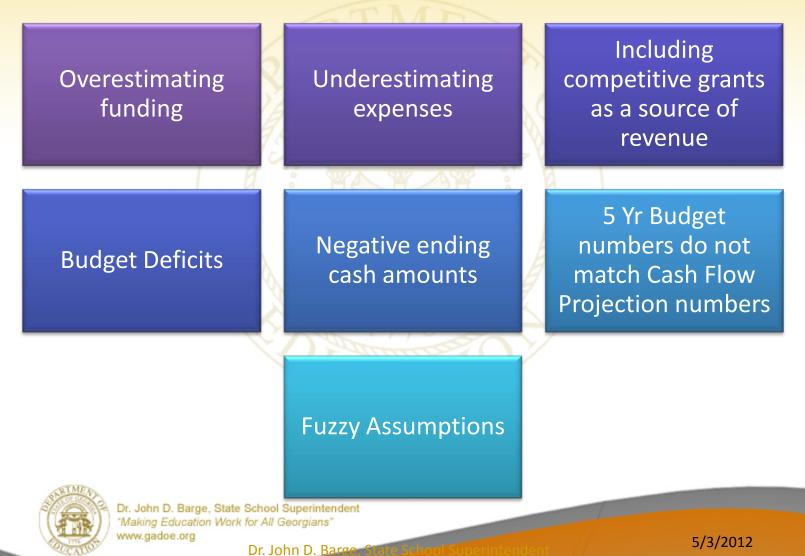
Charter Petitioner Resources - GCSA Conf\Petition Budget Templates.xls



Dr. John D. Barge, State School Superintendent "Making Education Work for All Georgians" www.gadoe.org

Dr. John D. Barge

Common Petition Budget Mistakes



39



Make reasonable rent or mortgage estimates when a facility hasn't been secured

Provide documentation to support your estimate

Provide all information requested on the application

- Geographic region
- Facility descriptions
- Permits, Certificate of Occupancy and documents of ownership/lease



Dr. John D. Barge, State School Superintendent "Making Education Work for All Georgians" www.gadoe.org

Useful Links

Budget Template

• <u>http://www.gadoe.org/External-Affairs-and-Policy/Charter-Schools/Pages/Charter-Petition-Application.aspx</u>

School System Revenues/Expenditures

 <u>http://app3.doe.k12.ga.us/ows-</u> bin/owa/fin pack revenue.entry form

QBE Reports

 <u>http://app3.doe.k12.ga.us/ows-</u> bin/owa/qbe reports.public menu?p fy=2000



Dr. John D. Barge, State School Superintendent "Making Education Work for All Georgians" www.gadoe.org

Charter Schools Division

Louis Erste Director (404) 651-8734 lerste@doe.k12.ga.us	Tabitha Press Strategic Development Coordinator (404) 463-6458 tpress@doe.k12.ga.us	Terence Washington <i>Fiscal Analyst</i> (404) 651-0042 twashington@doe.k12.ga.us
Morgan Felts	Sarah Oliver	Marc Johnson
<i>Staff Attorney</i>	Operations Analyst	Grants and Accountability
(404) 656-0027	(404) 657-2948	Consultant
mfelts@doe.k12.ga.us	soliver@doe.k12.ga.us	malexander@doe.k12.ga.us

Jennifer Wilson Staff Attorney (404) 232-1346 jwilson@doe.k12.ga.us Jackie Clarke-Dodd Administrative Assistant (404) 657-0515 jclarkedodd@doe.k12.ga.us

Dr. John D. Barge, State School Superintendent