

PCGENESIS FINANCIAL ACCOUNTING AND REPORTING (FAR) SYSTEM OPERATIONS GUIDE

3/23/2022 Section J: Financial Reporting and Closing

[Topic 1C: Monthly Financial Reports and Special Audit File Reports, V3.4]

Revision History

Date	Version	Description	Author
3/23/2022	3.4	22.01.00 – Remove School Food Service <i>DE Form 0396</i> control file option.	D. Ochala
09/13/2021	3.3	21.03.00 – Move DE Form 0396 Reports off the Monthly Reports Menu.	D. Ochala
02/05/2018	3.2	18.01.00 – Add DE Form 0396-CMB for the Consolidated and General Fund	D. Ochala
		combined.	
04/03/2017	3.1	17.01.00 – Add DE Form 0396-150 for the Consolidated Fund.	D. Ochala
06/14/2016	3.0	16.02.00 – Reorganize Topic 1: Monthly/Annual/Fiscal Report Processing to	D. Ochala
		make finding reports easier. Add DE Form 0396-SFS for School Food Service.	
03/02/2016	2.14	16.01.00 – Update Logo and Footers.	S. Scrivens
09/22/2014	2.13	14.02.00 – Add instructions for button bar processing.	D. Ochala
12/26/2013	2.12	13.04.00 – Updated Procedure L: Printing Monthly Financial Reports with	D. Ochala
		information about account warning messages.	
03/27/2013	2.11	13.01.00 – Updated Vendor Payments for Any Period sections.	D. Ochala
10/11/2011	2.10	11.03.00 – Added selection option to Journal Vouchers for Any Period – by	D. Ochala
		Voucher Sequence Number. Update School Nutrition Online Reporting System	
		File (DE 106) screenshot examples.	
05/25/2011	2.9	11.02.00 – Added Inventory Type to the School Nutrition Online Reporting	D. Ochala
		System File (DE 106) section.	
03/31/2011	2.8	11.01.00 – Added School Nutrition Online Reporting System File (DE 106)	D. Ochala
		section.	
01/20/2011	2.7	10.04.00 – Update screenshots for Procedure L: Finalizing Current Month/Year-	D. Ochala
		End Figures. Added Procedure A5 Vendor Payment Report by Vendor.	
11/29/2010	2.6	10.03.01 – Update screenshots for Vendor Payment Report by Fund & Program.	D. Ochala
		Add information for Expenditure Reports (Detail and Summary) Across Multiple	
		Fiscal Years.	
10/04/2010	2.5	10.03.00 – Added information for creating .csv export files when running the	D. Ochala
		Reports for Any Period selections. Added Vendor Payment Report by Fund &	
		Program.	
07/06/2010	2.4	10.02.00 – Added information for creating .csv export files when running the	D. Ochala
		Revenue and Expenditure Summary and Detail Reports.	
04/01/2009	2.3	09.01.00 – Updated Procedure H: Trial Balance & Audit processing information	C. W. Jones
		and instructions.	
06/30/2008	2.2	08.02.00 – Modified Overview's daily GL Out-of-Balance information.	C. W. Jones
03/19/2008	2.1	08.01.00 – Added Summary Bank by Bank and Fund Report inclusion of all	C. W. Jones
		banks' information and screenshot example.	
12/18/2007	2.0	07.04.00 – Updates to screenshots. Added General Ledger - Balance Account	C. W. Jones
		Summary (All Funds) Fund 199 exclusion information to the Overview and	
		screenshot example at K10. Monthly General Ledger Report - Example. Added	
		Procedure J: Performing the Daily Test for the General Ledger (G/L) Out-of-	
		Balance Condition.	

Table of Contents

Overview	1
Procedure A: Printing Monthly Financial Reports	3
A1. Monthly Detail of Investment Activity Report – Example	8
A2. Monthly Combined Journal by Bank and Fund Report – Example	9
A3. Monthly Summary of Balances by Bank and Fund Report – Example	10
A4. Monthly Cash Journal by Bank and Date Report – Example	11
A5. Monthly Revenue Journal Detail Report – Example	12
A6. Monthly Revenue Journal Summary Report – Example	
A7. Monthly Expenditure Journal Detail Report – Example	
A8. Monthly Expenditure Journal Summary Report – Example	
A9. Monthly Expenditure Journal Summary by Function and Object Report – Example	
A10. Monthly General Ledger Report – Example	
A11. Monthly Combined Balance Sheet Account Report – Example	
A12. Monthly Revenue and Expenditure Comparison Report – Example	21
Procedure B: Processing the DE Form 0396 Reports	22
B1. Adding/Displaying/Updating a DE Form 0396 Control File Record	22
B1.1. Adding a DE Form 0396 Control File Record	
B1.2. Updating/Deleting a DE Form 0396 Control File Record	
B2. Printing the DE Form 0396 Control File	35
B2.1. DE Form 0396 Control File Report – Example	
B3. Printing the Monthly DE Form 0396 Reports	
B3.1. DE Form 0396 (General Fund) Monthly Report – Example	45
B3.2. DE Form 0396 (General Fund) Error Report – Example	
Procedure C: Special Audit File Report Processing	50
C1. Audit File Listing – Example	55
C2. Audit File Exception Listing – Example	56

Overview

PCGenesis reporting and month- and year-end closing includes processing the following reports, maintaining the corresponding files, and performing the optional procedures where appropriate.

Monthly Financial Reports: PCGenesis allows the printing of summary results for the following reports by period ending date:

- Detail of Investments Report
- Combined Journal by Bank and Fund Report
- Summary of Balances by Bank and Fund Report (PCGenesis displays up to 60 banks' information on the report.)
- Cash Journal by Bank and Date Report
- Revenue Journal Detail and Summary Report
- Expenditure Journal Detail, Journal Summery and Journal Summary by Function and Object Reports
- General Ledger Report (The monthly General Ledger Report does not include Fund 199 totals.)
- Combined Balance Sheet Report
- Revenue and Expenditure Comparison Report

DE Form 0396 Report Processing: The *DE Form 0396 Reports* list annual balance sheet account information for open months. The *DE Form 0396* has been enhanced to facilitate reporting required for Senate Bill 68. The *DE 0396* report can be run for any fund or range of funds. The report can also be run for any period from the beginning of the fiscal year to the ending period date. If the range of funds selected includes 100 thru 199, the user can optionally select whether or not to also include funds 150 and 151. If any funds are selected in the range of 100 thru 199, the payroll clearing account, fund 199, will automatically be included. The *DE 0396 Report Control File* controls the beginning and ending range of object codes to be included on the report along the title or description of each range to be printed on the *DE Form 0396 Report*.

Processing the reports includes the following procedures:

- Adding, modifying, and deleting DE Form 0396 Control File records.
- Maintaining the *DE Form 0396 Control File's* records to define the *Balance Sheet* accounts (General Ledger), Expenditure *Functions* (Accounts Payable), and Revenue *Sources* (Accounts Receivables), that will be reported on the *DE Form 0396 Reports*.
- Printing the *DE Form 0396 Control File*.
- Printing the monthly *DE Form 0396 Reports*: Where appropriate, PCGenesis will automatically print a *DE Form 0396 Error Report*. To correct the errors listed, follow the instructions in *B1.1*. *Adding a DE Form 0396 Control File Record*, or *B1.2*. *Updating/Deleting a DE Form 0396 Control File Record*.

Special Audit File Report Processing

The Department of Audits will request these reports as needed.

- Printing the Audit Records Outside a Particular Period Report
- Printing the Unprocessed Audit Records Report
- Printing the Audit Exceptions Report

Finalizing Current Month/Year-End Figures: Procedure-specific processing guidelines are included within the *Financial Accounting and Reporting (FAR) System Operations Guide, Section J: Financial Reporting and Closing, Topic 2: Finalizing Current Month and Year-End Figures.*

Procedure A: Printing Monthly Financial Reports

Financial Accounting & Reporting MASTER1 FKey Master Menu 1 Budget Account Master Menu
1 Pudget Account Moster Menu
2 Purchase Order Processing Menu
3 Claim Processing Menu
_4 Vendor Check Processing Menu
5 Revenue Account Master Menu
6 Accounts Receivable Processing Menu
7 Receipt Processing Menu
8 Cash Management & Investment Management Menu
9 Financial Reporting & Month/Yr-End Close Menu
10 Account Master Description File Menu
11 General Ledger Account Master Menu
12 Year End Processing Menu
13 Special Functions Menu
14 Vendor Master Menu
15 Source Master Menu
20 File Reorganization
er User _{list} 13.94.0
Action
Select 9 (F9 - Financial Reporting and Month/Yr-End Close Menu).

_

	PCG Dist=8991 Rel=16.02.00 06/13/2016 PCW 001 SV C:\DEVSYS C:\SECOND	WHITE	x
	Financial Accounting & Reporting	MT 00P	
	FKey Reporting & Closing Menu		
	1 Reports for Any Period Menu		
	3 Budget & Revenue Account Master Reports Menu		
	4 Special Reports for Audit File Menu		
	Monthly Financial Reports:		
	17 List Summary & Current Month Detail (including DE Form 03	196)	
	21 Finalize Current Month/Year-End Figures		
	26 DE Form 0396 Menu		
	Annual/Fiscal Financial Reports:		
	27 DE Form 0046 Menu		
	30 Print CS-1 Report with Transmission File		
	31 DOAA Transparency in Government Export File		
Mast	ster UserList	10.03.	00
F16			
<u> </u>			
	Action		
	Select 17 (F17 - Monthly Financial Reports: List	Summary and Current M	Mont

	▶ PCG Dist=6861 Rel=21.02.00 09/08/2021 PCG 001 SV C:\SQLSYS C:\SECOND WHITE - X
	Monthly Reports MNTH0050
	Enter Period Ending: <u>09</u> <u>30</u> <u>21</u> (MMDDYY)
	Enter 'X' next to Reports to be Printed:
	 MRPTU010 - Detail of Investments MRPTB010 - Combined Journal by Bank and Fund MRPTB020 - Summary of Balances by Bank and Date MRPTB030 - Cash Journal by Bank and Date MRPTR010 - Revenue Journal Detail MRPTR020 - Revenue Journal Detail MRPTE010 - Expenditure Journal Detail MRPTE020 - Expenditure Journal Summary MRPTE030 - Expenditure Journal Summary by Function and Object MRPTJ010 - General Ledger MRPTM010 - Revenue and Expenditure Comparison NOTE: The Monthly Reports above have NO ROLL-UP CAPABILITIES
	ENTER = Continue, F16 = Reenter/Exit
Step	Action
3	Enter the ending date (MM DD YY) in the Enter Period Ending field.
	PCGenesis defaults to the current date.
	1 Coenesis aejamis io ine curreni aaie.
4	Enter X in the appropriate field to the left of the Program – Report name .
5	Select (Enter) twice.
	"** Processing Request **" briefly displays.

A warning box is displayed when balance accounts are missing from budget or revenue accounts. The warning box will let the user know exactly which accounts have a problem and will prevent errors when closing the month or year. The warning messages will be displayed when running the *Revenue Journal Detail* or the *Expenditure Journal Detail* reports from the *Monthly Financial Reports* menu.

Fund Bala	ince Account Warning
	Warning!
	Expense account: 14-100-0-1011-1000-11300-0111-0-0000000 is missing the FUND BALANCE ACCOUNT.
	Go to the Budget Account Master Menu and add the FUND BALANCE ACCOUNT.
	ОК
Fund Bala	nce Account Warning
	Warning!
<u>•</u>	Revenue account: 14-100-0-1011-3120-00000-0000-0-000000 is missing the FUND BALANCE ACCOUNT.
	Go to the Revenue Account Master Menu and add the FUND BALANCE ACCOUNT.

J.

The following screen displays:

PCG Dist=8991 Rel=16.02.00 06/13/2016 PCW 001 SV C:\DEVSYS C:\SECOND WHITE	
Financial Accounting & Reporting	MT 00P
FKey Reporting & Closing Menu	
1 Reports for Any Period Menu 3 Budget & Revenue Account Master Reports Menu 4 Special Reports for Audit File Menu	
Monthly Financial Reports: 17 List Summary & Current Month Detail (including DE Form 0396) 21 Finalize Current Month/Year-End Figures	
26 DE Form 0396 Menu	
Annual/Fiscal Financial Reports: 27 - DE Form 0046 Menu 30 Print CS-1 Report with Transmission File 31 DOAA Transparency in Government Export File	
Master Ues Master Montage Master Master <td>10.03.00</td>	10.03.00

Georgia Department of Education March 23, 2022 • 3:53 PM • Page 6 of 56 All Rights Reserved.

Step	Action					
6	To print the report via the Uqueue Print Manager: Select (Uqueue). To print the report via Microsoft® Word: Select (MS WORD).					
	Follow the instructions provided in the <u>Technical System Operations Guide</u> , User Interface Procedures, Creating the Microsoft®-PCGenesis QWORD Macro for Report Printing to create the macro necessary to use the feature where appropriate.					
7	Select (F16 - Exit) to return to the Financial Accounting & Reporting Master Menu, or select (Master) to return to the Business Applications Master Menu.					

A1. Monthly Detail of Investment Activity Report – Example

REPORT ID: MRPTV010 PERIOD END: 05/31/2016			DETAIL OF INVESTMENT ACTIVITY SMITH CITY BOARD OF EDUCATION				PAGE: RUN DATE/TIME: 20160613-09				
TUND	BANK CODE	INVEST#	TYPE	BANK NAME	SERIAL#	AMOUNT	RATE	DATE INVESTED	DATE DUE	DATE REDEEMED	STATUS
720	BK01	000193	CERT DEP	FNB 001 OF SMITH C	IT 2020164	11,000.00	0.3000	07-30-15	07-30-16		OPEN
720	BK01	000194	CERT DEP	FNB 001 OF SMITH C	IT 2020235	38,000.00	0.3000	12-04-15	12-04-16		OPEN
				*** TOTAL FOR BK01		49,000.00					
				*** TOTAL FOR 720		49,000.00					
	** TOT	AL OPEN I	NVESTMENTS			49,000.00					

Georgia Department of Education March 23, 2022 • 3:53 PM • Page 8 of 56 All Rights Reserved.

A2. Monthly Combined Journal by Bank and Fund Report – Example

REPORT ID: MRPTB010 PERIOD END: 05/31/2016	COMBINED JOU SMITH CITY H BANK BK01 F1					RUN DATE/TIME:	PAGE: 71 20160613-0923
ACCOUNT NUMBER	- ACTIVITY -		CODE	DATE	DEBITS	CREDITS	
	***]	FUND 605	0 TOTAL			70.00-C	
					55,008.01 R	23,094.30 E	
					.00 N	.00 N 55,008.01 X	
					26,041.49 X 2,877.19 BAL	55,008.01 X	
					2,8//.19 BAL .00 I	.00 I	
					2,877.19 BAL		
5-606-0-0000-0101-00000-0000-0-000000			XTO 0	2/11/16		24,306.	34 X
5-606-0-0000-0101-00000-0000-0-000000			XFR 0	2/29/16	9,600.30 X		
5-606-0-0000-0101-00000-0000-0-000000 5-606-0-0000-0101-00000-0000-0-000000			X10 0	3/17/16 3/31/16		2/,/63.	57 X
-606-0-9990-3100-11400-0108-1-000000				3/31/16 2/29/16		957.	00 E
-606-0-9990-3100-11400-0108-1-000000				3/31/16		1,783.	
-606-0-9990-3100-18400-0108-1-000000				2/29/16		6,228.	
-606-0-9990-3100-18400-0108-1-000000				3/31/16		6,116.	
-606-0-9990-3100-21000-0108-1-000000				2/29/16		1,678.	
5-606-0-9990-3100-22000-0108-1-000000 5-606-0-9990-3100-22000-0108-1-000000				2/29/16 2/29/16		71. 437.	
5-606-0-9990-3100-22000-0108-1-000000				3/31/16		437. 134.	
5-606-0-9990-3100-22000-0108-1-000000				3/31/16		42.9	
5-606-0-9990-3100-23000-0108-1-000000	TRS			2/29/16		226.	28 E
5-606-0-9990-3100-23000-0108-1-000000	TRS			3/31/16		226.	28 E
-606-0-9990-4510-00000-0000-0-000000				2/11/16			
5-606-0-9990-4510-00000-0000-0-000000 5-606-0-9990-4511-00000-0000-0-000000			DEPO	3/17/16	19,053.29 R 6,815.74 R		
5-606-0-9990-4511-00000-0000-0-000000			DEP 0	2/11/16 3/17/16	7,885.40 R		
5-606-0-9990-4513-00000-0000-0-000000	CHANGED		DEP 0	2/11/16	202.44 R		
5-606-0-9990-4513-00000-0000-0-000000	CHANGED		DEP 0	3/17/16	824.88 R		
	***]	FUND 606	0 TOTAL			.00 C	
					52,069.91 R	18,290.25 E	
					.00 N 19.969.20 X	.00 N 52,069.91 X	
					1.678.95 BAL	02,003.31 A	
					.00 I	.00 I	
					1,678.95 BAL		
	CHANGED				35,770.68 C		
)-720-0	CHANGED		HV1 0	1/31/16		49,000.	00 I
= CARRY FWD OR BEGINNING CASH, R = R							
		(7257)	TT LEDGEP				
= CARRY FWD OR BEGINNING CASH, E = EX							
··· ··· ··· ··· ··· ··· ··· ··· ··· ··							

A3. Monthly Summary of Balances by Bank and Fund Report – Example

		٢						ן ו
'UND-F	ISC	BANK BK01	BANK BK02	BANK BK03	BANK BK04	BANK BKOS	BANK BK06	
L00-0	CARRY FORWARD	4,246,826.02	3,120,408.62	.00	.00	1,029,721.52	413,283.39	
	DEBITS - REV	2,415,455.27	1,753.05	.00	.00	349.86	. 00	
	DEBITS - NON	.00	.00	.00	.00	.00	. 00	
	CREDIT - EXP	2,900,649.08	.00	.00	.00	.00	. 00	PCGenesis
	CREDIT - NON	340.00-	.00	.00	.00	.00	. 00	diaplays up to 60
	TRANSFER - IN	1,908.75	.00	.00	.00	.00	. 00	displays up to 60
	TRANSFER - OUT	.00	.00	.00	.00	.00	. 00	banks on the
	BALANCE	3,763,880.96	3,122,161.67	.00	.00	1,030,071.38	413,283.39	
	INVESTMENTS	.00	.00	.00	.00	.00	. 00	report.
	ADJ. BALANCE	3,763,880.96	3,122,161.67	.00	.00	1,030,071.38	413,283.39	
		r					_	
		BANK BK08	BANK BK0 9	BANK BK10	BANK BK11	BANK BK12		CASH BALANCE
		DRIVE DROD	DRIVE DRUS	DANK DRIC	DANK DRII	DRINK DRIZ		
100-0	CARRY FORWARD		.00	.00	.00	.00	. 00	8,810,239.55
	DEBITS - REV	.00	.00	.00	.00	.00	. 00	2,417,558.18
	DEBITS - NON	.00	.00	.00	.00	.00	. 00	. 00
	CREDIT - EXP	.00	.00	.00	.00	.00	. 00	2,900,649.08
	CREDIT - NON	.00	.00	.00	.00	.00	. 00	340.00-
	TRANSFER - IN	.00	.00	.00	.00	.00	. 00	1,908.75
	TRANSFER - OUT	.00	.00	.00	.00	.00	. 00	.00
	BALANCE	.00	.00	.00	.00	.00	. 00	8,329,397.40
	INVESTMENTS	.00	.00	.00	.00	.00	.00	.00
	ADJ. BALANCE	.00	.00	.00	.00	.00	. 00	8,329,397.40
'UND-F	ISC	BANK BK01	BANK BK02	BANK BK03	BANK BK04	BANK BK05	BANK BK06	
99-0	CARRY FORWARD	.00	.00	.00	.00	.00	. 00	
	DEBITS - REV	.00	.00	.00	.00	.00	. 00	
	DEBITS - NON	699,218.31	.00	.00	.00	.00	. 00	
	CREDIT - EXP	.00	.00	.00	.00	.00	. 00	
	CREDIT - NON	622,787.41	.00	.00	.00	.00	. 00	
	TRANSFER - IN	.00	.00	.00	.00	.00	. 00	
	TRANSFER - OUT	.00	.00	.00	.00	.00	. 00	
	BALANCE	76,430.90	.00	.00	.00	.00	. 00	
	INVESTMENTS	.00	.00	.00	.00	.00	. 00	
	ADJ. BALANCE	76,430.90	.00	.00	.00	.00	.00	

A4. Monthly Cash Journal by Bank and Date Report – Example

The final page of the report lists cash receipt and bank totals.

CODE CHECK NUMBER CA1 011730 CA1 011731 CA1 011732 CA1 011732 CA1 011735 CA1 011735 CA1 011735 CA1 011735 CA1 011736 XFR 049456 XFR 049457 XFR 049457 XFR 049457 XFR 049457		VENDOR 001603 VENDOR 001603	DEBITS 0.00 0.00 0.00 0.00 0.00 0.00 3,054.00 139,873.08 270,116.55 0.00 14.00 80.50 0.00 3,917.20	2,892.00 224.16 1,140.00 16,532.91 11,907.49 3,838.37 322.35 0.00 0.00
CA1 011731 CA1 011732 CA1 011733 CA1 011734 CA1 011735 CA1 011736 XFR 049456 XFR 049457 XFR 049457 XFR DEP DEP DEP DEP DEP	006822 002753 002756 002802 002803		0.00 0.00 0.00 0.00 3,054.00 139,873.08 270,116.55 0.00 14.00 80.50 0.00 3,917.20	224.16 1,140.00 16,532.91 11,907.49 3,838.37 322.35 0.00 0.00 151,495.70 0.00 0.00 0.00 0.00 0.00 0.00 0.00 0.00
CA1 011732 CA1 011733 CA1 011734 CA1 011735 CA1 011735 CA1 011736 XFR 049456 XFR 049457 XFR 049457 XFR 049457	006822 002753 002756 002802 002803		0.00 0.00 0.00 3,054.00 139,873.08 270,116.55 0.00 14.00 80.50 0.00 3,917.20	1,140.00 16,532.91 11,907.49 3,838.37 322.35 0.00 0.00 151,495.70 0.00 0.00 0.00 0.00 0.00 0.00
CA1 011733 CA1 011734 CA1 011735 CA1 011735 CA1 011736 XFR 049456 XFR 049457 XFR 049457 XFR 049457	006822 002753 002756 002802 002803		0.00 0.00 0.00 3,054.00 139,873.08 270,116.55 0.00 14.00 80.50 0.00 3,917.20	16,532.91 11,907.49 3,838.37 322.35 0.00 0.00 151,495.70 0.00 0.00 0.00 0.00 0.00
CA1 011734 CA1 011735 CA1 011736 KFR 049456 KFR 049457 KFR 049457 DEP DEP DEP DEP DEP	006822 002753 002756 002802 002803		0.00 0.00 3,054.00 139,873.08 270,116.55 0.00 14.00 80.50 0.00 3,917.20	11,907.49 3,838.37 322.35 0.00 0.00 151,495.70 0.00 0.00 0.00 0.00 0.00
CA1 011735 CA1 011736 XFR 049456 XFR 049457 XFR 049457 DEP DEP DEP DEP DEP	006822 002753 002756 002802 002803		0.00 0.00 3,054.00 139,873.08 270,116.55 0.00 14.00 80.50 0.00 3,917.20	3,838.37 322.35 0.00 151,495.70 0.00 0.00 0.00 0.00 0.00
CA1 011736 KFR 049456 KFR 049457 DEP DEP DEP DEP DEP DEP	006822 002753 002756 002802 002803		0.00 3,054.00 139,873.08 270,116.55 0.00 14.00 80.50 0.00 3,917.20	322.35 0.00 0.00 151,495.70 0.00 0.00 0.00 0.00
XFR 049456 XFR 049457 DEP DEP DEP DEP DEP DEP	006822 002753 002756 002802 002803		3,054.00 139,873.08 270,116.55 0.00 14.00 80.50 0.00 3,917.20	0.00 0.00 151,495.70 0.00 0.00 0.00 0.00
XFR 049456 XFR 049457 DEP DEP DEP DEP DEP DEP	006822 002753 002756 002802 002803		270,116.55 0.00 14.00 80.50 0.00 3,917.20	151,495.70 0.00 0.00 0.00 0.00
XFR DEP DEP DEP DEP DEP	006822 002753 002756 002802 002803		270,116.55 0.00 14.00 80.50 0.00 3,917.20	151,495.70 0.00 0.00 0.00 0.00
DEP DEP DEP DEP DEP	002753 002756 002802 002803	* CASH DISBURSEMENT TOTALS *	0.00 14.00 80.50 0.00 3,917.20	0.00 0.00 0.00 0.00
DEP DEP DEP DEP DEP	002753 002756 002802 002803		14.00 80.50 0.00 3,917.20	0.00 0.00 0.00
DEP DEP DEP DEP	002756 002802 002803		80.50 0.00 3,917.20	0.00
DEP DEP DEP	002802 002803		0.00 3,917.20	0.00
DEP DEP	002803		3,917.20	
DEP				0.00
	002804			
סקס			3,962.96	0.00
	002805		4,907.27	0.00
DEP	002806		7,090.53	0.00
DEP	002807		2,609.50	0.00
DEP				0.00
XTO		VENDOR 000110		55,407.10
DEP				0.00
XTO	006835	VENDOR 000110	0.00	56,596.73
		* CASH RECEIPT TOTALS *	48,002.48	112,003.83
		*** BANK BK12 TOTALS ***	318,119.03	263,499.53
		BANK BK12 ENDING CASH BALANCE	240),077.23
DE XT DE DE DE DE DE DE	5 5 5 5 5 5 5 5 5 5 5 5 5 5 5 5 5 5 5	P 002829 O 006811 P 002825 P 002828 P 002828 P 002828 P 002840 P 002841 P 002842 P 002842 P 002842	D 002829 0 006811 VENDOR 000110 P 002831 P 002825 P 002830 P 002840 P 002842 P 002843 O 006835 VENDOR 000110 * CASH RECEIPT TOTALS * **** BANK BK12 TOTALS ***	P 002829 20.77 O 006811 VENDOR 000110 0.00 P 002831 21.00 P 002825 59.50 P 002830 3,392.75 P 002841 3,825.10 P 002842 5,387.45 P 002843 0.00 O 006835 VENDOR 000110 0.00 * CASH RECEIPT TOTALS * 48,002.48 **** BANK EK12 TOTALS *** 318,119.03

A5. Monthly Revenue Journal Detail Report – Example

The final page of the report list estimated, revenue, and uncollected balance grand totals.

REPORT ID: MRPTR010 PERIOD END: 05/31/2016	REVENUE JO SMITH CITY BOP Fund 606 (DURNAL DETAIL ARD OF EDUCATION) Fund 606		RUN DATE/	PAGE: 4 TIME: 20160613-092
REVENUE ACCOUNT R FND F PRGM SRCE OBJCT FCTY B ADDT'L	CODE BANK	DATE	EST IMATED	REVENUE	UNCOLLECTED BALANCE
6-606-0-9990-4513-00000-0000-0-000000 ERS	AR1	03/10/16		824.88	
6-606-0-9990-4513-00000-0000-0-000000 SOURCE 000002	AR2	03/10/16		824.88-	
6-606-0-9990-4513-00000-0000-0-000000 SOURCE 000002	AR2	03/17/16		824.88-	
6-606-0-9990-4513-00000-0000-0-000000 CHANGED	DEP BK01	03/17/16		824.88	
6-606-0-9990-4513-00000-0000-0-000000 VENDOR 000003	AR1	03/31/16		1,053.36	
	AT RISK SNACKS		11,985.00	2,913.12	9,071.88 *
6-606-0-9990-4520-00000-0000-0-000000 PERIOD ENDING 01/28/16	HR2	01/31/16		1,111.26	
	USDA WAREHOUSE/STO	DRAGE	.00	1,111.26	1,111.26-*
-606-0-9990-4900-00000-0000-00000 PERIOD ENDING 01/29/16 -606-0-9990-4900-00000-0000-0-000000 CHANGED -606-0-9990-4900-00000-0000-0-000000 CHANGED -606-0-9990-4900-00000-0000-0-000000 CHANGED	HR2	01/31/16	22,514.00	14,410.14	
	DEP	02/29/16		1,351.85-	
	DEP	02/29/16		2,481.98	
	DEP	03/31/16		925.93-	
6-606-0-9990-4900-00000-0000-0-000000 CHANGED	DEP	03/31/16		3,898.10	
	REV. ASSOC. WITH U	JSDA COMM	22,514.00	18,512.44	4,001.56 *
6-606-0-9990-5200-00000-0000-0-000000 PERIOD ENDING 12/31/15	HR2	01/31/16		474.56	
	SUMMER FEEDING CLO	SEOUT	.00	474.56 N	474.56-*
	Fund 606 Fisca	al O Total	416,949.00	271,208.95	145,740.05 *
			REVENUE RECEIPTS NON-REV RECEIPTS	270,734.39 474.56	
REPORT ID: MRPTR010 PERIOD END: 05/31/2016	SMITH CITY BOA	OURNAL DETAIL ARD OF EDUCATION *** ALL FUNDS *		RUN DATE/	PAGE: 5 TIME: 20160613-092
R FND F FRGM SRCE OBJCT FCTY B ADDT'L	CODE BANK	DATE	ESTIMATED	REVENUE	UNCOLLECTED BALANCE
	** GI	RAND Total	23,731,902.25	16,984,836.93	6,747,065.32 *
			REVENUE RECEIPTS	16,960,194.16	

A6. Monthly Revenue Journal Summary Report – Example

The final page of the report lists revenue period and year-to-date totals, as well as estimated revenue, uncollected balance, and uncollected percentage totals.

REPORT ID: MRPTR020 PERIOD END: 05/31/2016	REVENUE JOURNA SMITH CITY BOARD FUND 604 0 Fu	OF EDUCATION		RUN DATE/TIME:	PAGE: 2' 20160613-092:
R FND F PRGM SRCE OBJCT FCTY B ADDT'L	REVENUE THIS PER	REVENUE YTD	ESTIMATED REVENUE	UNCOLLECTED BALANCE	UNCOL.
6-604-0-9990-1500-00000-0000-0-000000 INTEREST ON NOW ACCOUNT	8.75	26.27	40.00	13.73	34.3
SRCE # 1500 EARN/INVSMT/DEP	8.75	26.27 R	40.00	13.73	
6-604-0-9990-1611-00000-0000-0-000000 STUDENT SALES	5,958.31	19,139.68	24,500.00	5,360.32	21.9
SRCE # 1611 STUDENT LUNCH	5,958.31	19,139.68 R	24,500.00	5,360.32	
6-604-0-99990-1621-00000-0000-0-000000 SUPPLEMENTAL SALES	782.50	2,224.00	1,100.00	1,124.00-	
SRCE # 1621 SUPP. MEALS	782.50	2,224.00 R	1,100.00	1,124.00-	
6-604-0-99990-1622-00000-00000-0-000000 ADULT SALES	2,506.50	7,365.76	11,000.00	3,634.24	33.0
SRCE # 1622 ADULT MEALS	2,506.50	7,365.76 R	11,000.00	3,634.24	
6-604-0-9990-4510-00000-0000-0-000000 SNP GRANT (FEDERAL FUNDS)	57,704.24	194,374.08	232,000.00	37,625.92	16.2
SRCE # 4510 FEDERAL SCH GR	57,704.24	194,374.08 R	232,000.00	37,625.92	
6-604-0-99990-4511-00000-00000-0-000000 SNP BREAKFAST (FEDERAL FUNDS)	29,066.58	101,569.06	200,733.00	99,163.94	49.4
SRCE # 4511 SCHL BFST	29,066.58	101,569.06 R	200,733.00	99,163.94	
6-604-0-9990-4520-00000-0000-0-000000 USDA WAREHOUSE/STORAGE		1,111.26		1,111.26-	
SRCE # 4520 FEDERAL GRANTS	.00	1,111.26 R		1,111.26-	
6-604-0-9990-4900-00000-0000-0-000000 REV ASSOC. USDA COMMODITIES	6,520.93	14,646.30	23,000.00	8,353.70	36.3
SRCE # 4900 REV. USDA	6,520.93	14,646.30 R	23,000.00	8,353.70	
FUND TOTAL	102,547.81	340,456.41	492,373.00	151,916.59	30.9
REVENUE RECEIPTS NON-REV RECEIPTS	102,547.81 * .00 *	340,456.41 * .00 *			
REPORT ID: MRPTR020 PERIOD END: 05/31/2016	REVENUE JOURNA SMITH CITY BOARD FUND 999 **			RUN DATE/TIME:	PAGE: 3 20160613-092
R FND F PRGM SRCE OBJCT FCTY B ADDT'L	REVENUE THIS PER	RE VENUE YTD	ESTIMATED REVENUE	UNCOLLECTED BALANCE	UNCOL.
GRAND TOTAL	3,261,179.02	16,984,836.93	23,731,902.25	6,747,065.32	28.4
REVENUE RECEIPTS NON-REV RECEIPTS	3,261,179.02 * .00 *	16,960,194.16 * 24,642.77 *			

A7. Monthly Expenditure Journal Detail Report – Example

The final page of the report lists encumbrance, expenditure, appropriation, and unencumbered balance grand totals.

REPORT ID: MRPTE010 PERIOD END: 05/31/2016	SMITH	ENDITURE JOUR CITY BOARD O UND 606 0 Fun	F EDUCATION		RUN DATE/	PAGE: 21 FIME: 20160613-092
EXPENDITURE ACCOUNT						UNENCUMBERED
R FND F PRGM FNCT OBJCT FCTY B ADDT'L	CODE	DATE	ENCUMBRANCE	EXPENDITURE	APPROPRIATION	BALANCE
VENDOR 003193	E01	03/24/16		213.77		13,517.25
VENDOR 000404	E01	03/25/16		931.54		12,585.71
VENDOR 003193	E 01	03/29/16		270.02		12,315.69
VENDOR 003247		03/29/16		142.00		12,173.69
VENDOR 002129		03/29/16		1.033.45		11,140.24
VENDOR 002129		03/29/16		874.39		10,265.85
VENDOR 002129		03/29/16		1,033.45-		11,299.30
VENDOR 005013		03/30/16		52.06		11,247.24
VENDOR 004843	E01	03/30/16		905.68		10,341.56
VENDOR 005013	E01	03/30/16		114.48		10.227.08
VENDOR 003193	E01	03/31/16		213.92		10,013.16
Food				122,486.84	132,500.00	10,013.16 *
-606-0-9990-3100-63500-0108-1-000000						
PERIOD ENDING 01/31/16		01/31/16		14.410.14	00 514 00	8,103,86
					22,514.00	
CHANGED		02/29/16		1,351.85-		9,455.71
CHANGED		02/29/16		2,481.98		6,973.73
CHANGED	E01	03/31/16		925.93-		7,899.66
CHANGED	E01	03/31/16		3,898.10		4,001.56
USDA Food				18,512.44	22,514.00	4,001.56 *
-606-0-9990-3100-73000-0108-1-000000						
PERIOD ENDING 01/31/16	HA1	01/31/16			4,000.00	4,000.00
equip>5k					4,000.00	4,000.00 *
-606-0-9990-3100-81000-0108-1-000000						
PERIOD ENDING 01/31/16	HA1	01/31/16		290.00	150.00	140.00-
dues and fees				290.00	150.00	140.00-*
	FIND	606 0 TOTAL		273 416 90	412,677.00	139 260 10
REPORT ID: MRPTE010		ENDITURE JOUR			RUN DATE/	PAGE: 2
PERIOD END: 05/31/2016			ALL FUNDS ***		RON DAIL/.	IIME: 20160613-092
EXPENDITURE ACCOUNT FND F PRGM FNCT OBJCT FCTY B ADDT'L	CODE	DATE	ENCUMBRANCE	EXPENDITURE	APPROPRIATION	UNENCUMBERED BALANCE
		*GRAND TOTAL		15,004,764.05	24,301,282.08	9,296,518.03

A8. Monthly Expenditure Journal Summary Report – Example

The final page of the report lists encumbrance, expenditure, appropriation, and unencumbered balance grand totals.

REPORT ID: MRPTE020 PERIOD END: 05/31/2016	SMITH CI	ITURE JOURNAL SUMMARY TY BOARD OF EDUCATION 606 0 Fund 606		RUN	PAG DATE/TIME: 20160	
YR FND F PRGM FNCT OBJCT FCTY B ADDT'L	EXPENDED THIS PER	EXPENDED YTD	ENCUMBERED	APPROP.	UNENCUMBERED BALANCE	UNENC.
16-606-0-1850-3100-73000-0108-1-000000 EQUIPMENT GRANT				38,500.00	38,500.00	100.0
16-606-0-9990-3100-11400-0108-1-000000 Subs	2,740.50	6,472.45		6,486.00	13.55	. 2
16-606-0-9990-3100-18400-0108-1-000000 Workers	14,045.00	67,359.48		86,630.00	19,270.52	22.2
16-606-0-9990-3100-19100-0108-1-000000 Other Admin Personnel	493.90	3,691.26		14,977.00	11,285.74	75.3
16-606-0-9990-3100-21000-0108-1-000000 GHI	3,842.93	16,530.79		64,920.00	48,389.21	74.5
16-606-0-9990-3100-22000-0108-1-000000 FICA	1,241.37	5,601.85		7,773.00	2,171.15	27.9
16-606-0-9990-3100-23000-0108-1-000000 TRS	856.31	4,624.45		4,230.00	394.45-	
16-606-0-9990-3100-26000-0108-1-000000 WC		5,055.72		7,197.00	2,141.28	29.7
16-606-0-9990-3100-30003-0108-1-000000 Consultant				2,000.00	2,000.00	100.0
16-606-0-9990-3100-41000-0108-1-000000 Water/sewer	623.50	3,555,75		4.000.00	444.25	11.1
16-606-0-9990-3100-43000-0108-1-000000 R6M	1,632.00	3,696.17		3,000.00	696.17-	
16-606-0-9990-3100-58000-0108-1-000000 Travel	1,032.00	3,030117		100.00	100.00	100.0
16-606-0-9990-3100-59100-0108-1-000000	98.55	442.38		1,200.00	757.62	63.1
Commodity Hauling 16-606-0-9990-3100-61000-0108-1-000000						63.1
Supplies 16-606-0-9990-3100-61200-0108-1-000000	4,784.61	15,097.32		10,000.00	5,097.32-	
Software 16-606-0-9990-3100-61600-0108-1-000000				500.00	500.00	100.0
Exp Equipment 16-606-0-9990-3100-63000-0108-1-000000				2,000.00	2,000.00	100.0
Food 16-606-0-9990-3100-63500-0108-1-000000	36,207.28	122,486.84		132,500.00	10,013.16	7.5
USDA Food 16-606-0-9990-3100-73000-0108-1-000000	4,102.30	18,512.44		22,514.00	4,001.56	17.7
equip>5k 16-606-0-9990-3100-81000-0108-1-000000				4,000.00	4,000.00	100.0
dues and fees		290.00		150.00	140.00-	
TOTAL-3100 EXP SCHOOL NUTR	70,668.25	273,416.90		412,677.00	139,260.10	33.7
FUND 606 TOTAL:	70,668.25	273,416.90		412,677.00	139,260.10	33.7
REPORT ID: MRPTE020 PERIOD END: 05/31/2016	SMITH CI	ITURE JOURNAL SUMMARY TY BOARD OF EDUCATION 999 *** ALL FUNDS	** *	RUN	PAG DATE/TIME: 20160	
YR FND F PRGM ENCT OBJCT FCTY B ADDT'L	EXPENDED THIS PER	EXPENDED YTD	ENCUMBERED	APPROP.	UNENCUMBERED BALANCE	UNENC. %
GRAND TOTAL 3	,812,577.21	15,004,764.05		24,301,282.08	9,296,518.03	38.2

A9. Monthly Expenditure Journal Summary by Function and Object Report – Example

The final page of the report lists grand totals for each column.

PERIOD END): 05/31/2016	EX PENDITUR:	E JOURNAL SUMMARY SMITH CITY BOARI YR/FUND 16/0	Y BY FUNCTION AND D OF EDUCATION 606 0 Fund 606 YEAR-TO-DATE EXPENDED	OBJECT	RUN D.	PAGE ATE/TIME: 201606	5: 2 513-092
FNCT OBJCT	DESCRIPTION	TOTAL APPROPRIATION	MONTH-TO-DATE EXPENDED	YEAR-TO-DATE EXPENDED 6, 472.45 67, 359.48 3, 691.26 16, 530.79 5, 601.85 4, 624.45 5, 055.72 00 3, 555.75 3, 696.17 00 442.38 15, 097.32 00 122,486.44 18, 512.44 00 290.00	ENCUMBERED	UNENCUMBERED BALANCE	UNEX PENDED BALANCE	UNE:
3100 11400 S	UBS-NON-CERT	6,486.00	2,740.50	6,472.45	.00	13.55	13.55	
3100 18400 S	INS CAFETERIA	86,630.00	14,045.00	67,359.48	.00	19,270.52	19,270.52	22.
3100 19100 I	NFORMATION SER	14,977,00	493,90	3, 691, 26	.00	11,285,74	11,285,74	75.
100 21000 5	VHEALTH SUM	64 920 00	3 842 93	16 530 79	0.0	48 389 21	48 389 21	74
100 22000 8	TCA/MED SUM	7 773 00	1 241 37	5 601 85	00	2 171 15	2 171 15	27
100 22000 1	DC CIMMADY	4 220 00	056 21	4 624 45	.00	294 45-	204 45-	21.
100 25000 1	ODIMENIC/C CIM	7,230.00	000.01	5 055 72	.00	2 1 41 20	2 141 20	20
100 20000 0	ORFIEN S/C SUP	7,197.00	.00	3,033.72	.00	2,141.20	2,141.20	23.
100 30003 C	JONSULTANT	2,000.00	.00	.00	.00	2,000.00	2,000.00	100.
\$100 41000 W	WATER/SEW/CLEAN	4,000.00	623.50	3,555.75	.00	444.25	444.25	11.
100 43000 B	REPAIR-MAINT	3,000.00	1,632.00	3,696.17	.00	696.17-	696.17-	
100 58000 1	TRAVEL	100.00	- 00	- 00	.00	100.00	100.00	100.
100 59100 C	COMMODITY HAUL	1,200.00	98.55	442.38	.00	757.62	757.62	63.
100 61000 G	EN SUPPLIES	10,000.00	4,784.61	15,097.32	.00	5,097.32-	5,097.32-	-
100 61200 F	PURCH COMP SOFT	500.00	.00	. 00	.00	500.00	500.00	100.
8100 61600 E	XP COMPUTER EQ	2,000.00	.00	. 00	.00	2,000.00	2,000.00	100.
100 63000 F	TOOD USAGE	132,500.00	36,207.28	122,486.84	.00	10,013.16	10,013.16	7.
3100 63500 F	TOOD USDA	22,514.00	4,102.30	18,512.44	.00	4,001.56	4,001.56	17.
3100 73000 F	PURCH OF EQUIP	42,500.00	.00	. 00	.00	42,500.00	42,500.00	100.
3100 81000 E	UES AND FEES	150.00	.00	290.00	.00	140.00-	140.00-	-
E	EXP SCHOOL NUTR	412,677.00	70,668.25	273,416.90	.00	139,260.10	139,260.10	33.
F	Fund Total	412,677.00	70,668.25	273,416.90	.00	139,260.10	139,260.10	33.
REPORT IL	D: MRPTE030	EXPENDITUR	E JOURNAL SUMMARY	Y BY FUNCTION AND	OBJECT		PAGE	C :
REPORT IL PERIOD ENI	D: MRPTE030 D: 05/31/2016	EX PENDITUR	E JOURNAL SUMMARY SMITH CITY BOARI YR/FUND 16/0	Y BY FUNCTION AND D OF EDUCATION 607 0 Fund 607	OBJECT	RUN D.	PAGE ATE/TIME: 201600	5: 513-09
PERIOD END	D: MRPTE030 D: 05/31/2016 DESCRIPTION	EX PENDITURI TOTAL APPROPRIATION	E JOURNAL SUMMAR SMITH CITY BOARI YR/FUND 16/0 MONTH-TO-DATE EXPENDED	Y BY FUNCTION AND D OF EDUCATION 607 0 Fund 607 YEAR-TO-DATE EXPENDED	OBJECT ENCUMBERED	RUN D. UNENCUMBERED BALANCE	PAGE ATE/TIME: 20160 UNEX PENDED BALANCE	C: 513-09 UNE
REPORT IL PERIOD ENE	DESCRIPTION	EX PENDITUR TOTAL APPROPRIATION	E JOURNAL SUMMAR SMITH CITY BOARI YR/FUND 16/4 MONTH-TO-DATE EXPENDED	Y BY FUNCTION AND D OF EDUCATION 607 0 Fund 607 YEAR-TO-DATE EXPENDED 11 421 48	OBJECT ENCUMBERED	RUN D. UNENCUMBERED BALANCE	PAGE ATE/TIME: 201606 UNEX PENDED BALANCE 11 421 49-	2: 513-09 UNE
REPORT IL PERIOD ENE INCT OBJCT): MRPIE030): 05/31/2016 DESCRIPTION SNS CAFETERIA	EXPENDITUR TOTAL APPROPRIATION .00	E JOURNAL SUMMAR SMITH CITY BOARI YR/FUND 16/6 MONTH-TO-DATE EXPENDED .00	Y BY FUNCTION AND D OF EDUCATION 607 0 Fund 607 YEAR-TO-DATE EXPENDED 11,421.48 973 76	OBJECT ENCUMBERED	RUN D UNENCUMBERED BALANCE 11,421.48- 972.76-	PAGE ATE/TIME: 201604 UNEX PENDED BALANCE 11, 421.48- 973.76-	2: 513-09 UNE %
REPORT IL PERIOD ENE INCT OBJCT 100 18400 S 100 22000 F	MRPTE030 0: 05/31/2016 DESCRIPTION NNS CAFETERIA FICA/MED SUM TOAMEL SUM TOAMEL	EXPENDITUR TOTAL APPROPRIATION .00 .00	E JOURNAL SUMMAR: SMITH CITY BOARI YR/FUND 16/4 MONTH-TO-DATE EXPENDED .00 .00	Y BY FUNCTION AND D OF EDUCATION 607 0 Fund 607 YEAR-TO-DATE EXPENDED 11,421.48 873.76 620.43	OBJECT ENCUMBERED .00 .00	RUN D UNENCUMBERED BALANCE 11,421.48- 873.76- 620.43-	PAGH ATE/TIME: 201604 UNEX PENDED BALANCE 11, 421.48- 873.76- 52.422	2: 513-09 UNE %
REPORT IL PERIOD ENE NCT OBJCT 3100 18400 S 100 58000 F 1000 58000 C	DESCRIPTION DESCRIPTION SNS CAFETERIA FICA/MED SUM TRAVEL TH SUBDITES	EXPENDITUR TOTAL APPROPRIATION .00 .00	E JOURNAL SUMMAR SMITH CITY BOAR YR/FUND 16// MONTH-TO-DATE EXPENDED .00 .00	Y BY FUNCTION AND D OF EDUCATION 607 0 Fund 607 YEAR-TO-DATE EXPENDED 11,421.48 873.76 620.43 26 92	OBJECT ENCUMBERED .00 .00 .00	RUN D UNENCUMBERED BALANCE 11,421.48- 873.76- 620.43- 26 96-	PAGE ATE/TIME: 201606 UNEX PENDED BALANCE 11, 421.48- 873.76- 620.43- 26 85- 26 85-	2: 513-09 UNE - - -
REPORT IL PERIOD ENI 100 18400 S 100 22000 F 100 58000 T 100 61000 C	DESCRIPTION DESCRIPTION ENS CAFETERIA TICA/MED SUM TRAVEL EN SUPPLIES FOOD USACE	TOTAL APPROPRIATION .00 .00 .00	E JOURNAL SUMMAR SMITH CITY BOARI YR/FUND 16/6 MONTH-TO-DATE EXPENDED .00 .00 .00	Y BY FUNCTION AND D OF EDUCATION 607 0 Fund 607 YEAR-TO-DATE EXPENDED 11,421.48 873.76 620.43 26.86 2.578.34	OBJECT ENCUMBERED .00 .00 .00 .00	RUN D UNENCUMBERED BALANCE 11,421.48- 873.76- 620.43- 26.86- 2 5.79 34-	PAGE ATE/TIME: 201604 UNEX PENDED BALANCE 11, 421.48- 873.76- 620.43- 26.86- 2579 34-	2: 513-09 UNE - - -
100 18400 S 100 22000 F 100 58000 T 100 61000 G 100 63000 F	SNS CAFETERIA FICA/MED SUM TRAVEL SEN SUPPLIES FOOD USAGE	- 00 - 00 - 00 - 00 - 00	- 00 - 00 - 00 - 00 - 00	11,421.48 873.76 620.43 26.86 2,579.34	-00 -00 -00 -00 -00	11,421.48- 873.76- 620.43- 26.86- 2,579.34-	11,421.48- 873.76- 620.43- 26.86- 2,579.34-	-
100 18400 S 100 22000 F 100 58000 T 100 61000 G 100 63000 F	ENS CAFETERIA FICA/MED SUM TRAVEL EN SUPPLIES FOOD USAGE EXP SCHOOL NUTR	.00 .00 .00 .00 .00	00 00 00 00 00	11, 421.48 873.76 620.43 26.86 2,579.34 15,521.87	.00 .00 .00 .00 .00	11,421.48- 873.76- 620.43- 26.86- 2,579.34- 15,521.87-	11,421.48- 873.76- 620.43- 26.86- 2,579.34- 15,521.87-	-
100 18400 S 100 22000 F 100 58000 T 100 61000 G 100 63000 F	ENS CAFETERIA FICA/MED SUM TRAVEL EN SUPPLIES FOOD USAGE EXP SCHOOL NUTR	.00 .00 .00 .00 .00	00 00 00 00 00	11,421.48 873.76 620.43 26.86 2,579.34	.00 .00 .00 .00 .00	11,421.48- 873.76- 620.43- 26.86- 2,579.34- 15,521.87-	11,421.48- 873.76- 620.43- 26.86- 2,579.34- 15,521.87-	-
100 18400 S 100 22000 E 100 58000 T 100 61000 G 100 63000 E E 000 93000 T	NNS CAFETERIA FICA/MED SUM TRAVEL EN SUPPLIES FOOD USAGE EXP SCHOOL NUTR TRANS-OTH FUNDS	.00 .00 .00 .00 .00 .00	00 -00 -00 -00 -00 -00	11, 421.48 873.76 620.43 26.86 2,579.34 15,521.87	00. 00. 00. 00. 00.	11,421.48- 873.76- 620.43- 26.86- 2,579.34- 15,521.87- 474.56-	11,421.48- 873.76- 620.43- 26.86- 2,579.34- 15,521.87- 474.56-	-
100 18400 S 100 22000 F 100 58000 T 100 61000 G 100 63000 F 000 93000 T C	NNS CAFETERIA FICA/MED SUM TRAVEL SEN SUPPLIES FOOD USAGE EXP SCHOOL NUTR TRANS-OTH FUNDS FILTER USES	.00 .00 .00 .00 .00 .00 .00	00 -00 -00 -00 -00 -00 -00	11,421.48 873.76 620.43 26.86 2,579.34 15,521.87 474.56 474.56 15,996.43	00. 00. 00. 00. 00. 00. 00.	11,421.48- 873.76- 620.43- 26.86- 2,579.34- 15,521.87- 474.56- 474.56- 15,996.43-	11,421.48- 873.76- 620.43- 26.86- 2,579.34- 15,521.87- 474.56- 474.56- 15,996.43-	-
100 18400 S 100 22000 F 100 58000 T 100 61000 G 100 63000 F 000 93000 T C	NNS CAFETERIA FICA/MED SUM TRAVEL SEN SUPPLIES FOOD USAGE EXP SCHOOL NUTR TRANS-OTH FUNDS FILTER USES	.00 .00 .00 .00 .00 .00 .00	00 -00 -00 -00 -00 -00 -00	11,421.48 873.76 620.43 26.86 2,579.34 15,521.87 474.56 474.56 15,996.43	00. 00. 00. 00. 00. 00. 00.	11,421.48- 873.76- 620.43- 26.86- 2,579.34- 15,521.87- 474.56- 474.56- 15,996.43-	11,421.48- 873.76- 620.43- 26.86- 2,579.34- 15,521.87- 474.56- 474.56- 15,996.43-	-
100 18400 S 100 22000 F 100 58000 T 100 61000 G 100 63000 F 000 93000 T C	NNS CAFETERIA FICA/MED SUM TRAVEL SEN SUPPLIES FOOD USAGE EXP SCHOOL NUTR TRANS-OTH FUNDS FILTER USES	.00 .00 .00 .00 .00 .00 .00	00 -00 -00 -00 -00 -00 -00	11,421.48 873.76 620.43 26.86 2,579.34 15,521.87 474.56 474.56	00. 00. 00. 00. 00. 00. 00.	11,421.48- 873.76- 620.43- 26.86- 2,579.34- 15,521.87- 474.56- 474.56- 15,996.43-	11,421.48- 873.76- 620.43- 26.86- 2,579.34- 15,521.87- 474.56- 474.56- 15,996.43-	-

A10. Monthly General Ledger Report – Example

REPORT ID: MRPTJ PERIOD END: 05/31	L/2016 SMITH C		AL LEDGER ARD OF EDUCAT Fund 604	ION	RUN	PAGE: 244 DATE/TIME: 20160613-0923
G/L ACCOUNT YR FND F PRGM BLNC	ACTIVITY DESCRIPTION	CODE	DATE	DEBIT	CREDIT	BALANCE
16-604-0-0000-0602 16-604-0-0000-0602 16-604-0-0000-0602	CHANGED	JE 3	03/31/16 03/31/16 03/31/16	289.63 3,280.40 8,174.49 307,364.30	1,867.59	294,041.82 297,322.22 305,496.71 305,496.71 *
	CLOSING ENTRY BUDGET CONTROL				305,496.71	305,496.71CR*
L6-604-0-0000-0740	PERIOD ENDING 01/31/16 UNRESERVED RETAINED EARNINGS	HJE	01/31/16		193.28 193.28	193.28CR 193.28CR*
16-604-0-0000-0751 16-604-0-0000-0751	CHANGED	JE2	01/31/16 02/01/16 02/01/16	9,135.53 5,928.71	15,064.24	15,064.24CR 5,928.71CR
16-604-0-0000-0751 16-604-0-0000-0751 16-604-0-0000-0751 16-604-0-0000-0751	CHANGED CHANGED	JE2 JE2	02/29/16 02/29/16 03/01/16 03/01/16	12,232.38 4,973.31	12,232.38 4,973.31	12,232.38CR 17,205.69CR 4,973.31CR
16-604-0-0000-0751	FUND BAL - RESERVED FOR INVENT		03/01/16	32,269.93	32,269.93	•
16-604-0-0000-0785	PERIOD ENDING 01/31/16 UNRES FUND BAL DESIGN FOR EQUI		01/31/16		11,819.91 11,819.91	11,819.91CR 11,819.91CR*
16-604-0-0000-0799	PERIOD ENDING 01/31/16 UNRESERVED FUND BALANCE	HJE	01/31/16		283,494.59 283,494.59	283,494.59CR 283,494.59CR*
	CLOSING ENTRIES TO FUND BLNC.			305,496.71	340,456.41	34,959.70CR*
	*** FUND BALANCING TOTALS ***					
	ASSETS			793,030.48		
	LIABILITIES			51,160.10	102,025.33	50,865.23CR*
	FUND EQUITY			459,614.38	790,081.86	330,467.48CR*

0101 0102 0104 0111 0141 0142 0171 0173 0199 0211		CODE	DATE		CREDIT	BALANCE
0102 0104 0111 0141 0142 0171 0173 0199 0211	CASH ON HAND CHANGE FUND INVESTMENTS INTERGOV'T ACCOUNTS RECEIVABLE			17.245.796.75		
0104 0111 0141 0142 0171 0173 0199 0211	CHANGE FUND INVESTMENTS INTERGOV'T ACCOUNTS RECEIVABLE				5,616,400.71	11,629,396.04
0111 0141 0142 0171 0173 0199 0211	INVESTMENTS INTERGOV'T ACCOUNTS RECEIVABLE			4,072,612.45	4,071,057.45	1,555.00
0141 0142 0171 0173 0199 0211	INTERGOV'T ACCOUNTS RECEIVABLE			275.00		275.00
0142 0171 0173 0199 0211	INTERGOV'T ACCOUNTS RECEIVABLE			49,000.00		49,000.00
0171 0173 0199 0211				37,689.67	6,605.02 634,119.86	31,084.65
0199 0211	INT GOV FED A/R			912,205.96	634,119.86	278,086.10
0199 0211	INVENTORY FOR CONSUMPTION INVENTORU FOR USDA COMMODITIES			87,469.89	87,469.89 59,864.55	
0211	INVENTORU FOR USDA COMMODITIES			59,864.55	59,864.55	
					8,472.96	640.10
	LAND			1,000,886.00		1,000,886.00
	LAND IMPROVEMENTS			819,087.00		819,087.00
	ACCUM DEPREC-LAND IMPROVEMENTS				405,046.00	405,046.00CR
	BUILDINGS			32,851,490.00		32,851,490.00
	ACCUM DEPRECIATION-BUILDINGS				6,645,142.00	6,645,142.00CR
	MACHINERY & EQUIPMENT			3,748,652.00		3,748,652.00
0242					2,553,169.00	
	CIP			1,058,813.00		1,058,813.00
	REVENUE				18,024,479.60	16,986,391.93CR
0304	AMOUNTS TO BE PROVIDED-LT DEBT ACCOUNTS PAYABLE			5,350,000.00	1,789,047.94	5,350,000.00 310,083.50CR
	ACCTS PAYABLE			1,478,964.44	99.526.45	
	BONDS PAYABLE - CURRENT				725,000.00	
0442	FEDERAL THOME TAY DAVADLE			171,112.40	171,112.40	725,000.00CR
0472	FEDERAL INCOME TAX PAYABLE GEORGIA INCOME TAX PAYABLE TDS DAVABLE			79,979.58	79,979.58	
0472	TRS PAYABLE			111,566.75		
0474	DEFDE DAVABLE			830.00		
0475	GROUP HEALTH INSURANCE PAYABLE			68,606.42		68,660.86CR
0477	SOCIAL SECURITY PAYABLE				159,411.64	
0479	OTHER PAYABLES			31,280.62		7,770.04CR
	GEN OBLIGATION BONDS PAYABLE			-	4.625.000.00	4.625.000.00CR
0602	EXPENDITURES			15,050,544.82	45,780.77	4,625,000.00CR 15,004,764.05
0711	INVESTED IN CAPITAL ASSETS NET				30,648,736.00	30,648,736.00CR
0740	UNRESERVED RETAINED EARNINGS				1,889.88	30,648,736.00CR 1,889.88CR
0751	FUND BAL - RESERVED FOR INV			147,334.44	147, 334.44	-
0785	UNRESERVED FUND BAL FOR EQUIP				38,401.12	38,401.12CR
0799	UNRES. FUND BAL			1,080,256.82	9,789,168.98	8,708,912.16CR

The final page of the report lists Balance Account Summary for All Funds balancing totals.

A11. Monthly Combined Balance Sheet Account Report – Example

REPORT ID: 1 PERIOD END:	05/31/2016		COMBIN SMITH CIT	ED BALANCE SH Y BOARD OF ED	EET UCATION		P	UN DATE/TIME	PAGE: : 20160613-092
ASSETS & OTHER :		FUND TYPES DEBT	CAPITAL			FUND TYPE			
GENERAL	REVENUE		PROJECTS		INTERNAL SERV				
CONSTR IN PROGR .00		.00	.00	.00	- 00	.00	1058813.00	. 00	1058813.00
AMTS TO BE PROV .00	- 00	.00	.00	.00	. 00	.00	.00	5350000.00	5350000.00
 TOTAL CURREN 8439108.05 		3009777.99	180685.64-	475891.08	- 00	84268.16	29875571.00	5350000.00	47215607.89
** TOTAL ASSETS 8439108.05		3009777.99	180685.64-	475891.08	- 00	84268.16	29875571.00	5350000.00	47215607.89
REPORT ID: 1 PERIOD END:				ED BALANCE SH Y BOARD OF ED			P	UN DATE/TIME	PAGE: : 20160613-092
	VERNMENTAL SPECIAL		CAPITAL	ENTER-	FUND TYPES MIGRANT ED	FUND TYPE TRUST &	ASSETS	LONG-TERM DEBT	(MEMO- RANDUM
GENERAL ACCTS PAYABLE 193520.20-	28356 40-		PROJECTS	PRISE 88292.90-	INTERNAL SERV				
ACCTS PAYABLE	. 00		.00		.00	.00			99526.45-
CURRENT BOND AP .00	. 00	.00	.00	.00	- 00	.00	.00	725000.00-	725000.00-
FED TAX PAYABLE .00		.00	.00	.00	- 00	-00	.00	. 00	. 00
GA TAX PAYABLE .00	. 00	.00	.00	.00	- 00	.00	.00	. 00	. 00
CH RET PAYABLE	. 00	.00	.00	.00	- 00	.00	.00	. 00	. 00
PSER PAYABLE	. 00	.00	.00	.00	. 00	.00	.00	. 00	. 00
GROUP HLTH INS		.00	.00	.00	. 00	.00	.00	. 00	68660.86-
SOC SEC PAYABLE	. 00	.00	.00	.00	- 00	.00	.00	. 00	- 00
THER PAYABLES 7770.04-	. 00	.00	.00	.00	. 00	.00	.00	. 00	7770.04-
GEN OB BONDSPAY	. 00	.00	.00	.00	- 00	.00	.00	4625000.00-	4625000.00-
 TOTAL LIABIL 269951.10- 		00	.00	187819.35-	- 00	86.00	.00	5350000.00-	5836040.85-4
REVENUES 16250247.38-	1689246.11-	- 563468.85-	277928.65-	1284951.26-	- 00	147.00-	.00	. 00	20065989.25-
EXPENDITURES 14717389.58	1736741.40	111420.71	343373.86	1175435.82	- 00	.00	.00	. 00	18084361.37
NET CAP ASSETS .00	. 00	.00	.00	.00	. 00	.00	30648736.00-	. 00	30648736.00-
JNRES-RET EARNG .00	. 00	.00	.00	1889.88-	. 00	.00	.00	. 00	1889.88-

REPORT ID: PERIOD END:			COMBINE SMITH CITY				R	UN DATE/TIME	PAGE: 4 20160613-0923
	VERNMENTAL SPECIAL	FUND TYPES DEBT SERVICE	CAPITAL	ENTER-	MIGRANT ED	TRUST &	FIXED ASSETS	LONG-TERM DEBT	(MEMO- RANDUM
FUND BAL RES IN .00	-	.00	.00	.00	- 00	.00	.00	. 00	. 00
UNRESERV DESIGN .00	•	.00	.00	38401.12-	- 00	.00	.00	. 00	38401.12-
UNRES. FUND BAI 6636299.15-	-	2557729.85-	115240.43	138265.29-	. 00	84207.16-	773165.00	. 00	8708912.16-
 TOTAL FUND F 8169156.95- 		3009777.99-	180685.64	288071.73-	. 00	84354.16-	29875571.00-	. 00	41379567.04-*
**** TOTAL LIAP 8439108.05-			180685.64	475891.08-	. 00	84268.16-	29875571.00-	5350000.00-	47215607.89-**

The final page of the report lists liability and equity grand totals for each column.

Georgia Department of Education March 23, 2022 • 3:53 PM • Page 20 of 56 All Rights Reserved.

A12. Monthly Revenue and Expenditure Comparison Report – Example

REPORT ID: MRPIM010 PERIOD END: 05/31/2016	REVENUE AND EXPE SMITH CITY BOARD Fund 606 F		N	RUN DAT	PAGE E/TIME: 201606	
YR FND F PRGM SRCE OBJCT FCTY B ADDT'L	MTD	YTD	ESTIMATED AMT	BALANCE	BAL.(%)	
L6-606-0-1850-4521-00000-0000-0-000000 EQUIPMENT GRANT	.00	.00	38,500.00	38,500.00	100.0	
L6-606-0-9990-1500-0000-0000-0-000000 INTEREST NOW ACCOUNT	8.75	26.24	40.00	13.76	34.4	
16-606-0-9990-1611-00000-0000-0-000000 STUDENT LUNCH & BREAKFAST	11,492.99	37,041.48	44,636.00	7,594.52	17.0	
16-606-0-9990-1621-00000-0000-0-000000 SUPPLEMENTAL SALES HIGH SCHOOL	2,827.37	10,531.36	23,000.00	12,468.64	54.2	
L6-606-0-99990-1622-00000-0000-0-000000 ADULT MEALS HIGH SCHOOL	1,952.40	6,479.30	6,274.00	205.30-	- 0	
L6-606-0-9990-4510-00000-0000-0-000000 SCHOOL GRANTS (FEDERAL FUNDS)	39,594.90	137,996.87	200,000.00	62,003.13	31.0	
16-606-0-9990-4511-00000-0000-0-000000 SCHOOL BREAKFAST	16,161.52	56,122.32	70,000.00	13,877.68	19.8	
16-606-0-9990-4513-00000-0000-0-000000 AT RISK SNACKS	1,878.24	2,913.12	11,985.00	9,071.88	75.6	
L6-606-0-9990-4520-00000-0000-0-000000 USDA WAREHOUSE/STORAGE	.00	1,111.26	. 00	1,111.26-	- 0	
L6-606-0-9990-4900-00000-0000-0-000000 REV. ASSOC. WITH USDA COMM	4,102.30	18,512.44	22,514.00	4,001.56	17.7	
16-606-0-9990-5200-0000-0000-0-000000 SUMMER FEEDING CLOSEOUT	.00	474.56	. 00	474.56-	.0	
** FUND 606 TOTAL	78,018.47	271,208.95				
EXCESS REVENUE OVER EXPENSE (YTD)		2,207.95-				
FUND BALANCE (JULY 1) FUND BALANCE (CURRENT MONTH)		69,729.48 93,363.16				
REPORT ID: MRPTM010 PERIOD END: 05/31/2016	REVENUE AND EXPE SMITH CITY BOARD Fund 999 *		N	RUN DAT	PAGE E/TIME: 201606	: 12 13-092
YR FND F PRGM SRCE OBJCT FCTY B ADDT'L	MTD	YTD	ESTIMATED AMT	BALANCE	BAL.(%)	
** GRAND TOTAL REVENUE ** GRAND TOTAL EXPENDITURES		17,684,055.24 15,703,982.36	23,731,902.25 24,301,282.08			

Procedure B: Processing the DE Form 0396 Reports B1. Adding/Displaying/Updating a DE Form 0396 Control File Record

PCG Dist=89	991 Rel=16.02.00 06/13/2016 PCW 001 SV C:\DEVSYS C:\SECOND WHITE	- - X
	Financial Accounting & Reporting	MASTER1
FI	Key Master Menu	
	 1 Budget Account Master Menu	
	2 Purchase Order Processing Menu	
	3 Claim Processing Menu	
-	4 Vendor Check Processing Menu	
	5 Revenue Account Master Menu	
	6 Accounts Receivable Processing Menu	
	7 Receipt Processing Menu	
-	8 Cash Management & Investment Management Menu	
	9 Financial Reporting & Month/Yr-End Close Menu	
	10 Account Master Description File Menu	
	11 General Ledger Account Master Menu	
	12 Year End Processing Menu	
	13 Special Functions Menu	
	14 Vendor Master Menu	
	15 Source Master Menu	
_		
-	20 File Reorganization	
Master ^{User} list		13.04.00
F16 🕶 🖤 🖓 Wort	Image: Im	
<u>.</u>		
Action		
	9 (F9 - Financial Reporting and Month/Yr-End Close M	(anu)

	PCG Dist=8991 Rel=16.02.00 06/13/2016 PCW 001 SV C:\DEVSYS C:\SECOND WHITE	
	Financial Accounting & Reporting	MT 0 0P
	FKey Reporting & Closing Menu	
	 1 Reports for Any Period Menu	
	3 Budget & Revenue Account Master Reports Menu	
	4 Special Reports for Audit File Menu	
	Monthly Financial Reports:	1
	17 List Summary & Current Month Detail (including DE Form 0396)	
	21 Finalize Current Month/Year-End Figures	
	26 DE Form 0396 Menu	
	Annual/Fiscal Financial Reports: 27 DE Form 0046 Menu	
	30 Print CS-1 Report with Transmission File	
	31 DOAA Transparency in Government Export File	
		40.00.00
	Ister User List	10.03.00
F16		
	Action	
	Select 26 (F26 -DE Form 0396 Menu).	

CG Dist=6861 Rel=21.02.00 09/08/	2021 PCG 001 SV C:\SQLSYS C:\SECOND Financial Accounting & Reporti	WHITE	— □ × MT26P
FKey 	DE Form 0396 Menu	-	
1 DE Form 039	6 Report		
Report Control Fil 8 Maintain Rec 9 Print Control	ords		
Master Userlist			21.03.00
ep Action			
3 Select F8 (F8) R6	eport Control File: Maintain	Records.	

S

	Record	5	B = Balance E = Expendit R = Revenue	ture Funct	ion		
	Beginning F		in incorrige	JULI UL			
ENTER-Mair	ıtain Data	F2-First	** F F5-Next	Find Mode F1	** 11-Add Mode	F16-Exit	
NTER	F2	F5		F9	F11 F12		22.01.00
16							
Acti	n						
To a			Control	File ree	cord: Pro	bceed to $B1.1$.	Adding a DE Fo
	rol File Re						

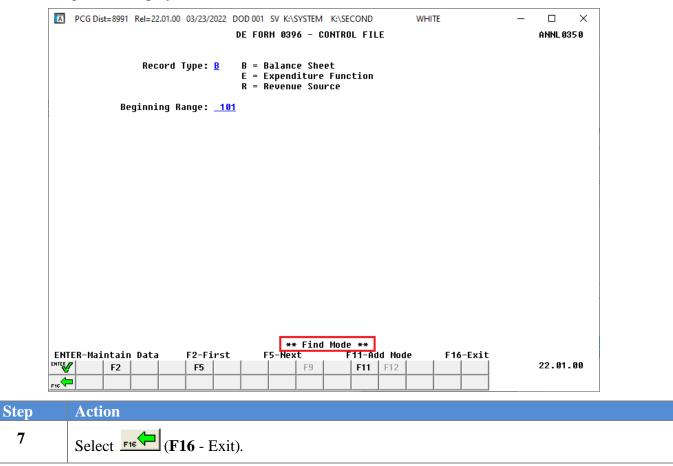
B1.1. Adding a DE Form 0396 Control File Record

	PCG Dist=8991 Rel=22.01.00 03/23/2022 D	OD 001 SV K:\SYSTEM K:\SECOND WHITE	– 🗆 ×
	r.	DE FORM 0396 - CONTROL FILE	ANNL 035 0
		B = Balance Sheet E = Expenditure Function R = Revenue Source	
	Beginning Range:		
		** Find Mode **	
	ENTER-Maintain Data F2-First	** Find Mode ** F5-Next F11-Add Mode F16-	
EN	F2 F5		Exit 22.01.00
EN	F2 F5	F5-Next F11-Add Mode F16-	
EN	F2 F5	F5-Next F11-Add Mode F16-	

	Image: Note of the state
	Record Type: _ B = Balance Sheet E = Expenditure Function R = Revenue Source
	Beginning Range: Ending Range:
	Range Description Line 1: Line 2: Line 3:
	* Note: The item range will appear on the report to the right of the 3rd description line. Therefore, if you fill in lines 1 and 2 only, your description will be automatically moved down to lines 2 and 3 when you press enter to validate. If only line 1 is entered, it will be moved down to line 3.
	*** Add Mode ** (ENTER)-Ualidate Record F16-Return to Find Mode F16 F2 F5 F9 F11 F12 20 22.01.00 F16 F10 F11 F12 F11 F12 22.01.00
Step	Action
2	Enter B (Balance Sheet), E (Expenditure Function), or R (Revenue Source) in the Record Type field to define the type of record.
3	Enter the range in the Beginning Range and Ending Range fields.
	Define the <i>Balance Sheet</i> accounts (General Ledger), Expenditure <i>Functions</i> (Accounts Payable), and Revenue <i>Sources</i> (Accounts Receivables) to report on the <i>DE Form 0396 Reports</i> .
4	Enter the description in the Line 1, Line 2, and/or Line 3 Range Description fields. The description lines are printed on the <i>DE Form 0396 Reports</i> .

Verify the screen's entries are correct, and select $\underbrace{\mathsf{Enter}}_{\mathsf{Enter}}$ (Enter) <u>twice</u>. 5

A	PCG Dist=89												
					DE FOR	M 0396	- CONTRO	DL FILE				ANNL (350
		Reco	rd Tyj	oe: <u>B</u>	E = E		Sheet ture Fund Source	tion					
		Beginnin Endin		je: <u>10</u> je: <u>10</u>									
			Line	2:	Range H BALAN			-					
		* Note:	desci your	ription	line.	There	fore, if	you fil	l in li	right of nes 1 and wn to line	2 only, s 2 and		
			it w:	ill be	press e moved d	nter to		te. If	only li	ne 1 is en	tered,		
	REC	ORD SUCC	it w: ESSFUI	ill be	press e moved d ED	nter to own to	o validat line 3. Add Mode		-		tered,		
ENTE	f	(ENT	it w: ESSFUI ER)-U	ill be	press e moved d	nter to Iown to	o validat line 3. Add Mode	**	to Find		tered,	22.01	. 99
ENTE	f	(ENT	it w: ESSFUI ER)-U	LY ADD	press e moved d ED	nter to Iown to	o validat line 3. Add Mode F16 to	** Return	to Find		tered,	22.01	. 00
	f	(ENT	it w: ESSFUI ER)-U	LY ADD	press e moved d ED	nter to Iown to	o validat line 3. Add Mode F16 to	** Return	to Find		tered,	22.01	.00

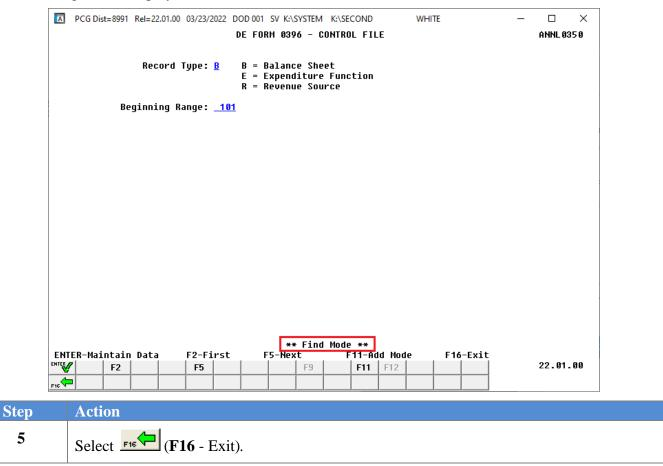


A	PCG Dist=8991 Rel=22.01.00 03/2	3/2022 DOD 001 SV K:\SYSTEM K:\SECOND	WHITE	– 🗆 X	
		Financial Accounting & Report	ting	MT26P	
	FKey	DE Form 0396 Menu			
	 1 DE Form 03	96 Report			
	Report Control F	ile			
	8 Maintain Re				
	9 Print Contro	l Records			
Maste				21.03.00	
_F16					
p	Action				
-					
3	Select F16 (F16	- Exit) to return to the Finan	cial Accounting & I	Reporting – Report	tin
	Closing Menu, or se	lect Master (Master) to retur	n to the Business Ap	plications Master	Me

B1.2. Updating/Deleting a DE Form 0396 Control File Record

A	PCG Dis	t=8991	Rel=22	.01.00	03/23/	2022 D	OD 00	1 SV K	:\SYSTEN	/ K:∖SE	COND		WHIT	E		_		×
						[DE FI	DRM 03	896 -	CONTRO	DL FII	E					ANN	L 035 0
			Rec	ord 1	Гуре:	-	E =	Exper	nce Sh nditur nue So	e Fund	ction							
		Be	ginni	ng Ra	ange:													
	R-Mai		Data		F2-F:	irst		F5-Ne			11-Ac	d Mode	e ,	F16	-Exit			
₩ (-		F2			F5	<u> </u>	-		F9		F11	F12					22.	01.00
~																		
	Acti	on																
														_	1.0	-		_
	Ente	er the	e rec	ord	type	e and	i he	ginn	ing f	und	rano	e in f	the I	Kecc)rd 🗆	vne	and	Begir
	Ente field				ENTER	11		ginn (er).	ing f	und	rang	e in t	the I	Keco	ord	lype	and	Begir

	▶ PCG Dist=8991 Rel=22.01.00 03/23/2022 DOD 001 SV K:\SECOND WHITE — — ×
	DE FORM 0396 - CONTROL FILE ANNL0350
	Record Type: B B = Balance Sheet E = Expenditure Function R = Revenue Source
	Beginning Range: 101 Ending Range: 106
	Range Description Line 1: Line 2: Line 3: CASH BALANCE
	** Display Mode ** F16-Return to Find Mode F2-First F5-Next F9-Modify Record F12-Delete ENTER F2 F5 F9 F11 F12 22.01.00 F16 F2 F3 F9 F11 F12 22.01.00
Step	Action
2	To modify a DE Form 0396 Control file record: Select F9 (F9 - Modify Record). Make the appropriate modifications, and select ENTER (Enter) twice. Verify " <i>Record</i> Successfully Updated" displays, and proceed to Step 4.
3	To delete a DE Form 0396 Control file record: Select F12 (F12 - Delete), and EVER (Enter) to confirm the record's deletion. Verify " <i>Previous Record Deleted</i> " displays, and proceed to <i>Step 4</i> .
4	Select F16 - Return to Find Mode).



A	PCG Dist=8991 Rel=22.01.00 03/23/2	022 DOD 001 SV K:\SYSTEM K:\SECOND	WHITE	— □ × MT26P
	FKey	Financial Accounting & Reporti DE Form 0396 Menu	rng	HIZOF
	 _1 DE Form 0396	Report		
	Report Control File 8 Maintain Reco 9 Print Control F	rds		
Mast F16				21.03.00
р	Action			
		Exit) to return to the <i>Financ</i> ect Master (Master) to return		

B2. Printing the DE Form 0396 Control File

	PCG Dist=8991 Rel=16.02.00	06/13/2016 PCW 001 SV C:\	DEVSYS CASECOND	WHITE	- D -X-
			ounting & Reporti		MASTER1
	FKey	Mas	ter Menu	-	
	2 Purch 3 Claim	t Account Master Menu ase Order Processing Menu Processing Menu r Check Processing Menu			
	6 Accou 7 Recei	ue Account Master Menu nts Receivable Processing M nt Processing Menu Management & Investment M			
	10 Accou 11 Gener	tial Reporting & Month/Yr-En Nt Master Description File M Al Ledger Account Master Mo End Processing Menu	enu		
	13 Specia 14 Vendo 15 Source				
	_20 File R	eorganization			
Mas F16		PR			13.04.00
	Action				
	Select 9 (F9	- Financial Report	ing and Month	/Yr-End Close	Menu).

🗖 PC	CG Dist=8991	Rel=16.02.00 06/1	3/2016 PCW 001	SV C:\DEVSY	C:\SECOND		WHITE	
			Financi	al Accounti	.ng & Repor	ting		MT 0 0P
	FKey		Rep	orting & Cl	osing Menu	I		
	1	Reports for	Any Period Mer	าน				
		Budget & R	venue Account	Master Rep	orts Menu			
	4	Special Rep	orts for Audit Fi	ile Menu				
		Monthly Financi	al Reports:					
		List Summa				Form 0396	i)	
	21	Finalize Cu	rent Month/Yea	ar-End Figure	S			
	26	DE Form 03	96 Menu					
		Annual/Fiscal Fi DE Form 00		:				
		Print CS-1 F		smission Fil				
	31	DOAA Trans	, parency in Gov	ernment Exp	ort File			
								10.03.00
Master	UserList							10.03.00
F16	₩ 3 ^{Vor} 3	PAY VEND MONITOR MONITOR]
	Action							
	Select 🔟	26 (F26 -I	DE Form 0	396 Men	u).			

	G Dist=8991 Rel=22.01.00 03/23/2022 DOD 001 SV K:\SYSTEM K:\SECOND WHITE − □ × Financial Accounting & Reporting MT26P	
	FKey DE Form 0396 Menu	
	 1 DE Form 0396 Report	
	Report Control File: 8 Maintain Records 9 Print Control Records	
Mas	Servicit Pack	
F16		
Ма: F16		
F16	Image: Network Method Action Select 9 (F9 - Print Control Records).	
F16		
F16	Image: Marked	
F16	Image: Network Method Action Select 9 (F9 - Print Control Records).	
F16	Image: Marked	

B2.1. DE Form 0396 Control File Report – Example

EPORT DATE	03/23/22		CIRL0396 - Di	E FORM 0396 CONTROL FILE	1	PAGE	1
ILE TYPE	RECTYPE	RANGE DESCRIPTION	BEGFUNC	ENDFUNC			
GENERAL	в	CASH BALANCE	0101	0106			
GENERAL	в	INVESTMENT BALANCES	0111	0111			
GENERAL	в	RECEIVABLES	0114	0153			
GENERAL	в	INVENTORIES	0171	0173			
GENERAL	В	PREPAID EXPENDITURE/ DEFERRED CHARGES	0181	0185			
GENERAL	В	OTHER CURRENT ASSETS	0199	0199			
GENERAL	в	INTERFUND LOANS PAYABLE	0401	0401			
GENERAL		INTERFUND ACCOUNTS PAYABLE	0402	0403			
GENERAL	в	ACCOUNTS PAYABLE	0411	0421			
GENERAL		ACCRUED SALARIES & BENEFITS PAYABLE	0422	0422			
GENERAL		COMPENSATED ABSENCES PAYABLE	0423	0423			
GENERAL	в	LOANS AND INTEREST PAYABLE	0451	0455			
GENERAL		FEDERAL AND STATE INCOME TAX PAYABLE	0471	0472			
GENERAL	в	RETIREMENT PAYABLE	0473	0474			

B3. Printing the Monthly DE Form 0396 Reports

PCG Dist=8991 Rel=16.02.0	0 06/13/2016 PCW 001 SV C:\DEVSYS C:\SECOND	WHITE	
	Financial Accounting & Reporti	ng	MASTER1
FKey	Master Menu		
 1 Buda	at Account Master Menu		
	et Account Master Menu ase Order Processing Menu		
	Processing Menu		
4 Vendo	or Check Processing Menu		
	nue Account Master Menu nts Receivable Processing Menu		
	pt Processing Menu		
	Management & Investment Management Menu		
	cial Reporting & Month/Yr-End Close Menu nt Master Description File Menu		
	ral Ledger Account Master Menu		
	End Processing Menu		
	al Functions Menu or Master Menu		
	e Master Menu		
20 File F	eorganization		
Master User _{List}			13.04.00
Action			
Select 9 (F	9 - Financial Reporting and Month	/Yr-End Close Mer	
	· i manetar reporting and month		

	PCG Dist=8991 Rel=16.02.00 06/13/2016 PCW 001 SV C:\DEVSYS C:\SECOND WHITE	
	Financial Accounting & Reporting	MT 00P
	FKey Reporting & Closing Menu	
	 1 Reports for Any Period Menu	
	3 Budget & Revenue Account Master Reports Menu	
	4 Special Reports for Audit File Menu	
	Monthly Financial Reports:	
	17 List Summary & Current Month Detail (including DE Form 0396)	
	21 Finalize Current Month/Year-End Figures	
	26 DE Form 0396 Menu	
	Annual/Fiscal Financial Reports:	
	27 DE Form 0046 Menu 30 Print CS-1 Report with Transmission File	
	31 DOAA Transparency in Government Export File	
Mas	ster Userlist	10.03.00
F16		
)	Action	

PCG Dist=6861 Rel=21.02.00 09/08	3/2021 PCG 001 SV C:\SQLSYS C:\SECOND Financial Accounting & Report	WHITE	— □ × MT26P
FKey 1 DE Form 03 Report Control F 8 Maintain Re 9 Print Control	DE Form 0396 Menu 96 Report ile: cords	g	
+- Print Contro	Kecoras		
11-4 User			21.03.00
Master UserList PAY VERD PIG US Vor PAY VERD Action			
Select 1 (F1) DF	E Form 0396 Report.		

	Image: PCG Dist=6861 Rel=21.02.00 09/08/2021 PCG 001 SV C:\SQLSYS C:\SECOND WHITE — ☐ MRPT 03 (MRPT 03 (× 30
	DE FORM 0396 REPORT	
	ENTER PERIOD OF FUNDS TO BE PRINTED:	
	07 01 <u> thru</u> <u> </u>	
	ENTER RANGE OF FUNDS TO BE PRINTED:	
	<u>100</u> thru <u>199</u>	
	IF THE RANGE INCLUDES FUNDS 100 - 199: INCLUDE FUNDS 150 & 151? <u>N</u> (Y or N)	
	NOTE: If any funds in the range of 100 - 199 are selected, the payroll clearning account, fund 199, will automatically be included.	
	<enter> - CONTINUE F16 - EXIT 21.03.0</enter>	10
Step	Action	
4	Enter the beginning date (MM DD YY) and the ending date (MM DD YY) Period of Funds to be Printed fields.	in the Enter
	PCGenesis defaults to July 1 st in the beginning date field.	
5	Enter the beginning fund code and ending fund code in the Enter Range of Fu Printed fields.	ınds to be
	If any funds are selected in the range of 100 thru 199 , the payroll clearing account	ount, fund

fund **199**, will *automatically* be included in the resulting *DE 0396 Report*.

Refer to Procedure B: Processing the DE Form 0396 Reports, B1. Adding/Displaying /Updating a DE Form 0396 Control File Record in this document for additional information.

Step	Action
6	When the range of funds selected includes 100 thru 199 , the user can optionally select whether or not to also include funds 150 and 151 .
	To include funds 150 and 151, enter 'Y' (Yes) in the Include Funds 150 & 151 field.
	To exclude funds 150 and 151, enter 'N' (No) in the Include Funds 150 & 151 field.
	If no funds are selected which include the range of 100 thru 199, the Include Funds 150 & 151 field will automatically default to 'N' (No).
	If <u>only</u> funds 150 and 151 are selected, the Include Funds 150 & 151 field will automatically default to ' Y ' (Yes).
7	Select (Enter) twice.
	"** Processing Request **" briefly displays.

PCG Dist=6861 Rel=21.02.00 09/08/2021 PCG 00		– 🗆 X
Finan	cial Accounting & Reporting	MT26P
FKey	DE Form 0396 Menu	
DE Form 0396 Report		
Report Control File: 8 Maintain Records 9 Print Control Records		
Master Userlist		21.03.00
FIG US WORD MONITOR MONITOR		

Step	Action
8	To print the report via the Uqueue Print Manager: Select (Uqueue). To print the report via Microsoft® Word: Select (MS WORD).
	Follow the instructions provided in the <u>Technical System Operations Guide</u> , User Interface Procedures, Creating the Microsoft®-PCGenesis QWORD Macro for Report Printing to create the macro necessary to use the feature where appropriate.

Step	Action
9	Select FIG (F16 - Exit) to return to the <i>Financial Accounting & Reporting Master</i> <i>Reporting and Closing Menu</i> , or select (Master) to return to the <i>Business</i> <i>Applications Master Menu</i> .

B3.1. DE Form 0396 (General Fund) Monthly Report – Example

The first page of the DE Form 0396 lists General Fund Revenues.

D END: 08/31/2021		UND REVENUES , 2021 THROUGH THE END OF	AUGUST 2021	RUN DATE: 03/23/2						
		RCENT OF FISCAL YEAR COMPI								
	SCHOOL SYSTE	M: SMITH CITY BOARD OF EDU	JCATION							
! ! ! PERCENT ! ! 02 MONTHS/FY 22 ! ! (COL. 3 ! ITEM ACTUAL ! DIVIDED ! DESCRIPTION NUMBER (GENERAL LEDGER) ! 22 FY BUDGET BY COL. 4)										
(1)	(2)	(3)	(4)	(5)						
REVENUES:	!			!						
LOCAL ADVALOREM TAXES	1110	0.00	7,688,996.00							
OTHER TAXES	1111/1190	0.00	754,400.00	! ! 0.00% !						
LOCAL (OTHER)	1220/1995	13,111.54	129,240.00	!!!!!!!!!!!!!!!!!!!!!!!!!!!!!!!!!!!!!!						
STATE AND LOCAL (QBE)	! ! 3120/3125	1,243,866.00	14,923,334.00	! ! ! ! 8.34% !						
QBE CONTRA ACCOUNT (LOCAL FAIR SHARE)(DEBIT)	1	169,093.00-	2,027,521.00-	8.34%						
STATE (OTHER)	! ! 3200/3995	173,712.00	2,099,355.00	! ! 8.27% !						
FEDERAL (DIRECT CATEGORICAL)	4300/4399	0.00	0.00	! 0.00% !						
FEDERAL GRANTS THROUGH GA DEPT OF EDUC	4520	0.00	0.00	0.00%						
ARRA OTHER FEDERAL GRANTS THROUGH GDOE	4521	0.00	0.00	0.00%						
FEDERAL (OTHER)	! ! 4530	0.00	0.00	0.00%						
FEDERAL (PL 81-874)	4820	0.00	0.00	. 0.00% !						
FEDERAL (REVENUES IN LIEU OF TAXES)	! ! ! 4830	0.00	33,000.00							

DE FORM 0396

PAGE 1 OF 4

REPORT ID: MRPT0320 DE396 FISCAL YEAR-TO-DATE REPORT (FUNDS 100 - 199) PAGE: DE396 FUND EXPENDITURES PERIOD END: 08/31/2021 BEGINNING JULY 1, 2021 THROUGH THE END OF AUGUST, 2021 RUN DATE: 03/23/202 16.66 PERCENT OF FISCAL YEAR COMPLETE SCHOOL SYSTEM: SMITH CITY BOARD OF EDUCATION SCHOOL SYSTEM: SMITH CITY BOARD OF EDUCATION										
DESCRIPTION	! ! ITEM ! NUMBER	02 MONTHS/FY 22 ACTUAL (GENERAL LEDGER)		! PERCENT ! ! (COL. 3 ! ! DIVIDED ! ! BY COL. 4) !	ENCUMBRANCES					
(1)	(2)	(3)	(4)	(5)	(6)					
EXPENDITURES: INSTRUCTION	1000-000	328,383.75	14,738,316.00	2.23%	0.00					
SUPPORT SERVICES (PUPIL)		100,046.47	1,225,741.00	!!! !8.16%!	0.00					
IMPROVEMENT OF INSTRUCTIONAL SERVICES	2210-000	28,116.50	381,066.00	7.38%	0.00					
EDUCATIONAL MEDIA SERVICES	2220-000	19,301.88	302,079.00	6.39%	0.00					
GENERAL ADMINISTRATION	2300-000	95,592.56	684,853.00	13.96%	0.00					
SCHOOL ADMINISTRATION	2400-000	204,198.31	1,520,005.00	!!! ! 13.43% !	0.00					
SUPPORT SERVICES (BUSINESS)	2500-000	48,260.86	320,760.00	15.05%	0.00					
MAINTENANCE AND OPERATION	! 2600-000	318,400.41	2,499,828.00	12.74%	0.00					
STUDENT TRANSPORTATION	2700-000	227,249.12	2,211,202.00	10.28%	0.00					
SUPPORT SERVICES (CENTRAL)	2800-000	129,137.39	855,261.00	15.10%	0.00					
OTHER SUPPORT SERVICES	2900-000	3,155.60-	0.00	. 0.00% !	0.00					
SCHOOL FOOD SERVICES	! ! 3100-000	58.54	7,755.00	!!!!!!!!!!!!!!!!!!!!!!!!!!!!!!!!!!!!!!	0.00 !					

The second page of the DE Form 0396 lists General Fund Expenditures.

DE FORM 0396

PAGE 2 OF 4

	DE396 FUND BALAN		
SCHOOL SYSTEM:	SMITH CITY BOARD OF	EDUCATION	
 ! !	· · · · · · · · · · · · · · · · · · ·	END OF PERIOD (AUGUST, 2021)	
DESCRIPTION	ITEM ! NUMBER !	DOLLAR AMOUNTS	
(1)	(2)	(3)	
ASSETS:	!		
CASH BALANCE	0101/0106		
INVESTMENT BALANCES	0111	0.00	
RECEIVABLES	0114/0153	2,504,201.33	
INVENTORIES	0171/0173		
PREPAID EXPENDITURE/ DEFERRED CHARGES	0181/0185	0.00	
OTHER CURRENT ASSETS	0199	0.00	
TOTAL ASSETS	0100		
! LIABILITIES & FUND EQUITY:			
INTERFUND LOANS PAYABLE		0.00	
INTERFUND ACCOUNTS PAYABLE	0402/0403	0.00	
ACCOUNTS PAYABLE	0411/0421		
ACCRUED SALARIES &	0422	0.00	
COMPENSATED ABSENCES	! ! ! 0423 !	0.00	
			-

The third page of the DE Form 0396 lists the General Fund Balance Sheet.

The final page of the report lists grand totals, and contains the equation for determining fiscal year totals.

EPORT ID: MRPT RIOD END: 08/3			R-TO-DATE REPORT (F DE396 FUND EQUITY		PAGE: RUN DATE: 03/23/20
		JULY 1, 2021 THROUGH T	HE END OF AUGUST, 2	021	
		SCHOOL SYSTEM: SMITH CI	TY BOARD OF EDUCATI	ON	
	! ! ITEMS	! ! ! DESCRIPTION	! ACCOUNT ! ! NUMBERS !	DOLLAR AMOUNTS	 ! !
		(2)	!! ! (3) !	(4)	!
	. A	JULY 1, 2021 DE396 FUND EQUITY	! ! ! 711/799 !	9,856,040.59	! ! !
	!	ADJUSTMENT TO JULY 1, 2021 DE396 FUND EQUITY (PLUS OR MINUS)	711/799	0.00	! ! !
	c	: TOTAL ! REVENUES & ! OTHER SOURCES ! (FROM PAGE 1, COLUMN 3)	6000	1,261,596.54	!
	D	: TOTAL : EXPENDITURES & : OTHER USES : (FROM PAGE 2, COLUMN 3)	6000-000	1,495,590.19	! ! !
	E ! !	END OF PERIOD DE396 FUND EQUITY (THIS LINE MUST BE THE SAME AS ITEM 711/799 PACE 3) *** OUT OF BALANCE ***	711/799		
	EQUATION:				
	ITEM A, COLUMN	4			
	PLUS OR MINUS I	TEM B, COLUMN 4			
	PLUS ITEM C, CO	LUMN 4			
	MINUS ITEM D, C	OLUMN 4			
	EQUALS ITEM E,	COLUMN 4			
DE FORM 0396					PAGE 4 OF 4

B3.2. DE Form 0396 (General Fund) Error Report – Example

The final page of the error report lists revenue, expenditure and payroll withholding totals and explanations of errors.

REPORT ID: PERIOD END:	MRP10320-ERR 05/31/2016	**** DE0396-GEN ERROR RI THE TRANSACTIONS I DID NOT FALL WITHIN I OF IIEM NUMBERS OI DE FORM 0396 CONTRO	THE RANGE N THE	RUN DATE: 06/13/201
	RECORD TYPE		BUDGETED AMOUNT	ACTUAL AMOUNT
	EXPENDITURE	16 199 0 9990 9000 00000 0000 0 000000		137.16
	EXPENDITURE			840.00
	EXPENDITURE	16 199 0 9990 9000 00000 0000 0 00000 16 199 0 9990 9000 00000 0000 0 00000		1,386.58
				603.00
		16 199 0 9990 9000 00000 0000 0 000000		1,900.00
	EXPENDITURE	16 199 0 9990 9000 00000 0000 0 00000 16 199 0 9990 9000 00000 0000 0 00000		400.00
	EXPENDITURE	16 199 0 9990 9000 00000 0000 0 00000		53.40
	EXPENDITURE	16 199 0 9990 9000 00000 0000 0 00000 16 199 0 9990 9000 00000 0000 0 00000 16 199 0 9990 9000 00000 0000 0 00000		86,845.03 40,501.35
	EXPENDITURE			18,939,83
	EXPENDITORE	16 199 0 9990 9000 00000 0000 0 000000		35,173.88
	EXPENDITURE	16 199 0 9990 9000 00000 0000 0 000000		944.66
	EXPENDITURE	16 199 0 9990 9000 00000 0000 0 00000 16 199 0 9990 9000 00000 0000 0 00000		8,535.42
	EXPENDITURE	16 199 0 9990 9000 00000 0000 0 00000 16 199 0 9990 9000 00000 0000 0 00000 16 199 0 9990 9000 00000 0000 0 00000		2,740.76
	EXPENDITURE	16 199 0 9990 9000 00000 0000 0 000000		527.02
	EXPENDITURE	16 199 0 9990 9000 00000 0000 0 000000		2,026.62
	EXPENDITURE	16 199 0 9990 9000 00000 0000 0 000000		1,827.96
	EXPENDITURE	16 199 0 9990 9000 00000 0000 0 00000 16 199 0 9990 9000 00000 0000 0 000000		173.03
	EXPENDITURE	16 199 0 9990 9000 00000 0000 0 000000		259.04
	EXPENDITURE	16 199 0 9990 9000 00000 0000 0 00000 16 199 0 9990 9000 00000 0000 0 00000		15.00
	EXPENDITURE	16 199 0 9990 9000 00000 0000 0 00000		165.50
		16 199 0 9990 9000 00000 0000 0 000000		800.00
	EXPENDITURE	16 199 0 9990 9000 00000 0000 0 00000 16 199 0 9990 9000 00000 0000 0 00000		66.28 160.00
	EXPENDITURE			56,002.11
	FXDENDITUDE	16 199 0 9990 9000 00000 0000 0 00000 16 199 0 9990 9000 00000 0000 0 00000 16 199 0 9990 9000 00000 0000 0 00000		25, 912.07
	EXPENDITURE	16 199 0 9990 9000 00000 0000 0 000000		54,686.79
	EXPENDITURE	16 199 0 9990 9000 00000 0000 0 000000		260.00
	EXPENDITURE	16 199 0 9990 9000 00000 0000 0 000000		6,005.00
	EXPENDITURE	16 199 0 9990 9000 00000 0000 0 00000 16 199 0 9990 9000 00000 0000 0 00000		3,661.00
	EXPENDITURE	16 199 0 9990 9000 00000 0000 0 000000		800.00
	EXPENDITURE	16 199 0 9990 9000 00000 0000 0 000000		150.00
	EXPENDITURE	16 199 0 9990 9000 00000 0000 0 00000 16 199 0 9990 9000 00000 0000 0 00000 16 199 0 9990 9000 00000 0000 0 00000		205.74
	EXPENDITURE	16 199 0 9990 9000 00000 0000 0 00000		137.16
	EXPENDITURE	16 199 0 9990 9000 00000 0000 0 00000 16 199 0 9990 9000 00000 0000 0 00000		840.00
	EXPENDITURE	16 199 0 9990 9000 00000 0000 0 00000		1,386.58
	EXPENDITURE	16 199 0 9990 9000 00000 0000 0 000000		603.00
	EXPENDITORE	16 199 0 9990 9000 00000 0000 0 00000 16 199 0 9990 9000 00000 0000 0 000000		1,900.00 400.00
	** FUND 199 ()	PAYROLL WITHHOLDING FUND) ** TOTAL N	REVENUES	3,079,597.32
	** FUND 199 ()	PAYROLL WITHHOLDING FUND) ** TOTAL H	EXPENDITURES	3,079,597.32
	** FUND 199 (1	PAYROLL WITHHOLDING FUND) ** FUND 15	99 IN BALANCE	
	IF ERRORS (OCCUR WITH FUND OTHER THAN FUND 199, VERIFY	Y THAT YOUR ACCOUNT NUMBER	S ARE WITHIN
		COUNT RANGES. IF YOUR ACCOUNT NUMBERS ARE (HOSE ACCOUNTS BY UTILIZING THE JOURNAL ENTR		THEN YOU SHOULD
	IF THERE I	S A DIFFERENCE NOTED IN FUND 199, RESEARCH	THIS DIFFERENCE AND MAKE (THE APPROPRIATE

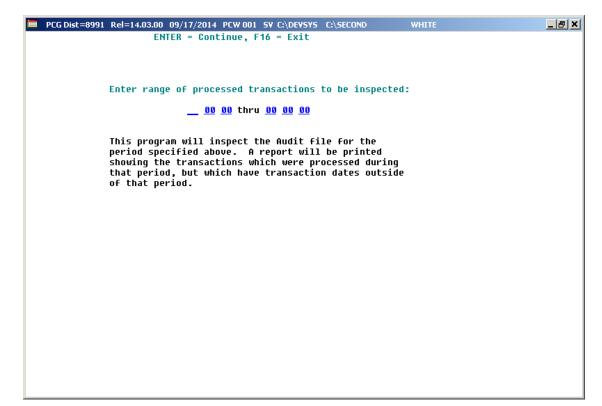
Procedure C: Special Audit File Report Processing

	Financial Accounting & Report	ing	MASTER1
FKey	Master Menu		
 1 Buda	et Account Master Menu		
	ase Order Processing Menu		
	Processing Menu		
4 Vendo	r Check Processing Menu		
E D			
	nue Account Master Menu nts Receivable Processing Menu		
	nts Receivable Processing Menu pt Processing Menu		
	Management & Investment Management Menu		
	cial Reporting & Month/Yr-End Close Menu		
	nt Master Description File Menu		
	al Ledger Account Master Menu End Processing Menu		
	Lina Processing Mena		
13 Speci	al Functions Menu		
	r Master Menu		
15 Sourc	e Master Menu		
_20 File R	eorganization		
	congumzation		
Master Userlist			13.04.00
FIG PAY WIT MONITOR MONITOR			
Action			
	9 - Financial Reporting and Montl		

	PCG Dist=8991 Rel=16.02.00 06/13/2016 PCW 001 SV C:\DEVSYS C:\SECOND		WHITE	
	Financial Accounting & Repo	rting		MT 00P
	FKey Reporting & Closing Men	u		
	3 Budget & Revenue Account Master Reports Menu			
	4 Special Reports for Audit File Menu			
	Monthly Financial Reports:			1
	17 List Summary & Current Month Detail (including DE	Form 039	96)	
	21 Finalize Current Month/Year-End Figures			
	26 DE Form 0396 Menu			
	Annual/Fiscal Financial Reports:			
	27 DE Form 0046 Menu			
	30 Print CS-1 Report with Transmission File			
	31 DOAA Transparency in Government Export File			
Mas	Ister Userlist			10.03.00
F16				
	Action			

	PCG Dist=8991 Rel=14.03.00 09/17/2014 PCW 001 SV C:\DEVSYS C:\SECOND WHITE Financial Accounting & Reporting	EX MT 04P
	FKey Special Reports for Audit File Menu	
	 Print Records with Transaction Dates Outside a Particular Processed Period 	
	5 Print All Unprocessed Transactions on the Audit File	
	7 Print Audit Record Exception Listing	
Mast		
F16		
tep	Action	
3	For transactions outside a processing period: Select 1 (F1 - transaction dates outside a particular processed period), and proceed to a	
	For unprocessed transactions: Select 5 (F5 - Print All unprocess the Audit file). <i>The Financial Accounting & Reporting – Special Repor</i>	
	Menu redisplays. Proceed to Step 6.	
	To print the Audit records Exceptions Report: Select 7 (F7 - Pr Exception Listing), and proceed to <i>Step 7</i> .	int Audit Recor

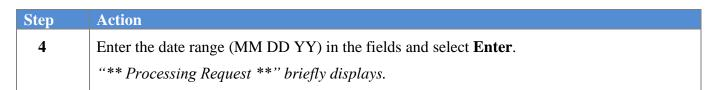
For **Step 3-F1** selections, the following screen displays:



For Step 3-F7 selections, the following screen displays:

A	PCG Dist=6861 Rel=21.02.00 09/08/2021 PCG 001 SV C:\SQLSYS C:\SECOND WHITE	_		×
	AUDITEX		AUDITE	x
	AFTER ENTERING BEGINNING AND ENDING DATES, This program prints out a report of the Unprocessed audit records that do not fall Between this date range. It will also print Out any records in which the account year DOES not agree with the transaction date.			
	ENTER APPROPRIATE DATES: EX. MAY 31, 2022 = 05 31 22			
	BEGINNING DATE			
	ENDING DATE			
	ENTER - CONTINUE, F16 - EXIT		21.03.0	90

Georgia Department of Education March 23, 2022 • 3:53 PM • Page 53 of 56 All Rights Reserved.



🔲 🛛 PCG Di	st=8991 Rel=14.03.	.00 09/17/2014	PCW 001 S	V C:\DEVSY	S C:\SECON	D	WHITE		_ & ×
		F	inancial (Accountir	ng & Repo	rting			MT 04P
	FKey 	Sp	ecial Repo	orts for	Audit Fi	Le Menu			
	Print Records with Transaction Dates Outside a Particular Processed Period								
	<u>5</u> Print.	All Unprocess	ed Transact	ions on th	e Audit File	!			
	7 Print	Audit Record I	Exception Li	sting					
Master ^{User} li									
(1)	Word (MONITOR MONITOR MONITOR								
p Ac	ction								
Ta	print the re	mort via	tha Uau	ono Du	int Ma		Salaat	Û S	I ann ann a'
10	print the re		uie Oqu						queue).
	To print the report via Microsoft® Word: Select (MS WORD).						D).		
Τα	print the re	eport via							
Fo	llow the inst	tructions p	orovided	in the					
Fo Pr	llow the inst cocedures, Ci	tructions preating th	orovided e Micro	in the soft®-l	PCGene	esis QW	ORD 1	Macro fo	
Fo Pr	llow the inst	tructions preating th	orovided e Micro	in the soft®-l	PCGene	esis QW	ORD 1	Macro fo	

Closing Menu, or select (Master) to return to the Business Applications Master Menu.

C1. Audit File Listing – Example

EPORI	I DATE 06/13/16	AUDIT FILE	LISTING			P	AGE 75
ODE	BLNC ACCOUNT NUMBER AMOUNT DESCRIPTION	TRAN DATE DATE CONTROL	TIME USER BANK PROCESS SOURCE	CHECK	PO-RCPT	SEQ	VENDOR
JE 3	0421 16604000006020000000 70.54- EMPLR SHARE FICA XF		8.54 PCW BK01 0000000 03	000000	000000	5036	00472
CA1	0421 16604099903100220000195 70.54- EMPLR SHARE FICA XF	1000000 033116 160609		000000	000000	5036	00472
JE 3	0421 1660400000010100000000 70.54 EMPLR SHARE FICA XF	0000000 033116 160609		000000	000000	5036	00472
JE 3	0421 1660400000042100000000 70.54- EMPLR SHARE FICA XF	0000000 033116 160609		000000	000000	5036	00472
E01	0421 16100010111000220000195 70.54 EMPLR SHARE FICA XF	1000000 033116 160609		000000	000000	5036	00472
JE3	0421 161000000060200000000 70.54 EMPLR SHARE FICA XF	0000000 033116 160609		000000	000000	5036	00472
JE 3	0421 161000000042100000000 70.54- EMPLR SHARE FICA XF	0000000 033116 160609		000000	000000	5036	00472
CA1	0421 16100010111000220000195			000000	000000	5036	00472
JE 3	0421 161000000042100000000 70.54 EMPLR SHARE FICA XF	0000000 033116 160609		000000	000000	5036	00472
JE3	0421 161000000010100000000 70.54- EMPLR SHARE FICA XF	0000000 033116 160609		000000	000000	5036	00472
E02	0421 16604099903100210000195 630.97- EMPLE SHARE GHI XFE	1000000 033116 160609	8.55 PCW 0000000 03	000000	000000	8731	00486
JE 3	0421 1660400000042100000000 630.97 EMPLR SHARE GHI XFE	0000000 033116 160609	8.55 PCW 0000000 03	000000	000000	8731	00486
JE 3	0421 166040000060200000000 630.97- EMPLR SHARE GHI XFE	0000000 033116 160609	8.55 PCW 0000000 03	000000	000000	8731	00486
CA1	0421 16604099903100210000195 630.97- EMPLR SHARE GHI XFE	1000000 033116 160609		000000	000000	8731	00486
JE3	0421 1660400000010100000000 630.97 EMPLR SHARE GHI XFE	0000000 033116 160609		000000	000000	8731	00486
JE3	0421 1660400000042100000000 630.97- EMPLR SHARE GHI XFE	0000000 033116 160609		000000	000000	8731	00486
E01	0421 16100010111000210000195 630.97 EMPLR SHARE GHI XFE	1000000 033116 160609		000000	000000	8731	00486
JE 3	0421 16100000006020000000 630.97 EMPLR SHARE GHI XFE	0000000 033116 160609		000000	000000	8731	00486
JE3	0421 161000000042100000000 630.97- EMPLR SHARE GHI XFE		8.55 PCW BK01 0000000 03	000000	000000	8731	00486
CA1	0421 16100010111000210000195 630.97 EMPLR SHARE GHI XFE	1000000 033116 160609		000000	000000	8731	00486

C2. Audit File Exception Listing – Example

REPORT I	ATE	06/13/	2016			AUDIT FILE ERRORS						PAGE 189
CNTL # Y	EAR	FUND	FISC	PROG	FUNC	OBJECT	FAC	BLDG	CODE	DATE	AMOUNT	DESCRIPTION
994400	00	000	0	0000	00 00	00000	0000	0	INF	04/30/15	\$0.00	UNPROCESSED RECORD - NOT BETWEEN DATES
994400 CHANGED	00	000	0	0000	0000	00000	0000	0	INF	04/30/15	\$0.00	TRANSACT. DATE NOT AGREE WITH ACCT. DATE
001838	00	000	0	0000	0000	00000	0000	0	INF	05/29/15	\$0.00	UNPROCESSED RECORD - NOT BETWEEN DATES
001838 CHANGED	00	000	0	0000	0000	00000	00 00	0	INF	05/29/15	\$0.00	TRANSACT. DATE NOT AGREE WITH ACCT. DATE
004035	00	000	0	0000	0000	00000	0000	0	INF	05/29/15	\$0.00	UNPROCESSED RECORD - NOT BETWEEN DATES
004035 CHANGED	00	000	0	0000	0000	00000	0000	0	INF	05/29/15	\$0.00	TRANSACT. DATE NOT AGREE WITH ACCT. DATE
010033	00	000	0	0000	0000	00000	0000	0	INF	06/19/15	\$0.00	UNPROCESSED RECORD - NOT BETWEEN DATES
010033 CHANGED	00	000	0	0000	0000	00000	0000	0	INF	06/19/15	\$0.00	TRANSACT. DATE NOT AGREE WITH ACCT. DATE
010198	00	000	0	0000	0000	00000	0000	0	INF	06/19/15	\$0.00	UNPROCESSED RECORD - NOT BETWEEN DATES
010198 CHANGED	00	000	0	0000	0000	00000	0000	0	INF	06/19/15	\$0.00	TRANSACT. DATE NOT AGREE WITH ACCT. DATE
013787	00	000	0	0000	0000	00000	0000	0	INF	06/30/15	\$0.00	UNPROCESSED RECORD - NOT BETWEEN DATES
013787 CHANGED	00	000	0	0000	0000	00000	0000	0	INF	06/30/15	\$0.00	TRANSACT. DATE NOT AGREE WITH ACCT. DATE
015774	00	000	0	0000	0000	00000	0000	0	INF	06/30/15	\$0.00	UNPROCESSED RECORD - NOT BETWEEN DATES
015774 CHANGED	00	000	0	0000	0000	00000	0000	0	INF	06/30/15	\$0.00	TRANSACT. DATE NOT AGREE WITH ACCT. DATE
022551	00	000	0	0000	00 00	00000	0000	0	INF	07/31/15	\$0.00	UNPROCESSED RECORD - NOT BETWEEN DATES
022551 CHANGED	00	000	0	0000	0000	00000	00 00	0	INF	07/31/15	\$0.00	TRANSACT. DATE NOT AGREE WITH ACCT. DATE
024531	00	000	0	0000	00 00	00000	0000	0	INF	07/31/15	\$0.00	UNPROCESSED RECORD - NOT BETWEEN DATES
024531 CHANGED	00	000	0	0000	0000	00000	0000	0	INF	07/31/15	\$0.00	TRANSACT. DATE NOT AGREE WITH ACCT. DATE