Career, Technical and Agriculture Education Spring Update Meetings March 2013



Dr. John D. Barge, State School Superintendent "Making Education Work for All Georgians" www.gadoe.org

1

C T A E RESOURCE NETWORK



Dr. John D. Barge, State School Superintendent "Making Education Work for All Georgians" www.gadoe.org

2

BOARD MEMBERS

Scott Chafin-President Worth County Schools schafin@worthschools.net

Tim Brown-Treasurer Marietta City Schools tbrown@marietta-city.k12.ga.us

Neil Harrison Dawson County Schools nharrisons@dawson.k12.ga.us

Trish Schimpf Catoosa County Schools tschimpf@catoosa.k12.ga.us

Lynne Wilson Lowndes County Schools lynnewilson@lowndes.k12.ga.us

Jameson Travick-Vice President Laurens County Schools jamesontravick@lcboe.net

Angie Lewis-Secretary Chatham County Schools angie.lewis@sccpss.com

Gary Price Johnson County Schools garyprice@johnson.k12.ga.us

James Stanford Henry County Schools james.stanford@henry.k12.ga.us

What are we really saying????

http://www.youtube.com/watch?v=gh5xu35bAxA&sns=em





Resource Network Board to Return \$302,773.56 to LEAS





FY2014 NEW CONTRACT FUNDING GUIDELINES

Categories of Payment are based on two levels of qualifications.

BASE RATE	#of Plu/Contact Hours Per Workshop
\$850.00	1/10
\$1000.00	2/20
\$1200.00	3/30
\$1350.00	4/40

Workshop qualifications for this payment scale will be up through Master Level of Education for the Educational Presenter and/or up to 15 years of experience for the Industry Presenter. All presentations (regardless of individual qualifications or credentials) for less than10 hours will be paid at a rate of \$30 per hour.



FY2014 NEW CONTRACT FUNDING GUIDELINES (Cont'd)

BASE RATE	Contact Hours Per Workshop
\$1000.00	1/10
\$1150.00	2/20
\$1300.00	3/30
\$1500.00	4/40

Workshop qualifications for this payment scale will be an EDS or above for the Educational Presenter and/or up to 15 years of experience for the Industry Presenter. This fee includes payment for all hours and activities related to the completion of the workshop, including prep time, evaluation, follow-up, required documentation and materials.



FY2014 NEW CONTRACT FUNDING GUIDELINES (Cont'd)

Travel Guidelines

Travel expenses will be paid based on Georgia state travel guidelines. The CATERN Travel Expense Form is to be used. The Georgia State travel guidelines can be found at <u>http://sao.georgia.gov/travel-</u> regulations-and-forms.

Consumables

Instructors are required to provide a list of reasonable equipment, materials and supplies as needed, as with other Professional Learning opportunities, for participants to bring to the workshop. Instructors are required to include this list in the workshop descriptor posting to the CATERN.

Effective July 1, 2013



GACTE SUMMER INSERVICE July 10-13, 2013 Sponsored by GACTE, GaDOE and CTAERN

Steps in the registration process:

- 1. March 25--registration and hotel reservation window opens
- 2. Complete CTAERN workshop PLU registration
- 3. Complete conference registration through GACTE







Accountability & Improvement Program Specialist for Grants

Nicole Croom ncroom@doe.k12.ga.us 404-657-8333



e School Superintendent waking ⊨oucation work for All Georgians* ww.gadoe.org



11

CTAE Accountability & Improvement Unit

Brenda Barker-Program Manager

brbarker@doe.k12.ga.us

404-463-5279

Dr. Brenda Merchant-South Region Coordinator

bmerchant@doe.k12.ga.us

404-805-9904

Nancy Bessinger-Central Region Coordinator

nbessinger@doe.k12.ga.us

404-805-9633

Roy Rucks-North Region Coordinator

rrucks@doe.k12.ga.us 404-805-7279

Dr. Ray Anukam-Research & Accountability

ranukam@doe.k12.ga.us

404-657-6589

Nicole Croom-Program Specialist

ncroom@doe.k12.ga.us

404-657-8333



More Accountability = Greater Credibility



- Perkins Compliance Review
 - Required by Perkins
 - Conducted with 1/5 of systems per year
 - Serves as mechanism for evaluation both internally and externally
 - Provides professional learning for team members
- MOA Compliance Review
 - Required by Office for Civil Rights
 - Conducted in 5 systems per year targeted from the 1/5 systems
 - Serves as a mechanism for evaluation both internally and externally
 - Provides professional learning for team members



Dr. John D. Barge, State School Superintendent "Making Education Work for All Georgians" www.gadoe.org



FY2014 PERKINS IV COMPLIANCE REVIEWS





- Please volunteer to serve on a Compliance Review team
- Complete and return this form to your Regional Coordinator or a CTAE staff member.
- Career, Technical and Agricultural Education Perkins IV Compliance Reviews FY2014 Name: System/School: Email Address: Cell: Business Phone: Please place a 1, 2, and 3 indicating your 1st, 2nd, and 3rd preference in the boxes to the left of the systems you wish to serve as a Perkins IV Compliance Review team member during the 2013-2014 school year. Please refer to the map below for the location of the systems to be reviewed. Atkinson 9/18/2013 Peach 10/30/2013 Vidilia City 10/30/2013 9/19/2013 Bacon Pulaski 11/13/2013 Wheeler 10/15/2013 10/10/2013 Baldwin Schley □ Worth 9/18/2013 10/17/2013 Berrien 9/17/2013 Thomas 10/15/2013 Blecklev 11/14/2013 Calhoun 10/16/2013 10/29/2013 Georgia Camden Clarke 10/18/2013 Compliance Reviews 2013 - 2014 Clayton 11/12/2013 10/22/2013 Coweta Crawford 10/31/2013 Dade 11/4/2013 10/16/2013 Emanuel 11/21/2013 Fayette 10/8/2013 Hancock 10/10/2013 Hart 11/20/2013 Heard Henry 11/14/2013 9/17/2013 Jasper Jones 10/9/2013 Lamar 10/23/2013 Liberty 11/5/2013 Lumpkin 10/8/2013 Macon 9/19/2013 Madison 10/15/2013 10/24/2013 Newton Oglethorpe 10/17/2013



		CM. John D. Brange. State Scheed Superintendent "Making Estateation Work for All Complemit	
ystem	n Name:		
TAE	Director:		itur DE
Date:		FY13 CTAE Perkins IV Program Improvement Expendi	FY2012-2013
		rount 3315	\$0.00
Prog	gram Acu	count 3315 Program Improvement Grant Allocation	
Ente	er Total	Program my	Amount Expended
0	object codes	Description	By Object Code
L		Substitutes	
E			
E	111	Stipenos Other Management Personnel	
L	190	Other Manager Other Salaries	
L	199	- Chr	
L	230	TRS Benefits Purchased Prof/Tech Service Purchased Prof/Tech Service	
L	300 430	Purchased Prof/Tech Server Repairs/Maintenance of Equipment Repairs/Maintenance of Equipment	
F	430	A resistanting of the resistance of the resis	
ł	432	pental of Computer Equip	
1	530	communication	
	580	Travel - Employees	
	610	E	
	611	Technology Related Supplies	
	612	2 Computer Software	
	615	e seedable Equipment	
	616	 Expendable Computer equip 	
	641	meethooks include a second cals	
	64	12 IBCUSOL 12 Books (other than textbooks) and Periodicus 22 Books (other than textbooks) and Periodicus 22 Porthase of Equipment (greater than \$5,000 per unit) 23 Purchase of Computers	
	73	an Purchase of Equipmenting of Computers	
		34 Purchase or Lease 1 et al. august Eeos Registration, EOPA expense	
	8	10 Dues, Fees, Registration,	
		Total Expenditures Total FY2013 Allocation Less Expenditures	

CTAE Region Coordinator Verification



Dr. John D "Making Ec www.gadoe

e.



Dr. John D. Ba Making Educa www.gadoe.org

CT AE Region Coordinator Verification

- Using the total local CTAE expenditures for Object Codes 400-800, has the sys
 Program improvement grant allocation as of March 30, 2013? Yes or No If NO, will the system be able to meet or exceed the total FY13 Program improvement allocation by June 30, 2013?

10	Dues and Fees (Registration)	\$0.00
	Dues and Telephone (Ob) Codes 100-300) Total CTAE Expenditures (Ob) Codes 100-300)	
	Total CIAC US	 the system met or exceeded

								3	
				State Se					,
				(((3+5+)))				- 4	
				A CONT	740				
				Dr. John D. Burge, State School Superintender "Mading Zahamian Rechtler, die Georgians"					
				Making Lineman					2
								4	
	Ner							1	£
Systen CT AE	n ivez	tor:			-	TROPT		1	
Date:				FY13 COMPLIANCE REVIEW FOL	LOW	VUP REPORT		1	
Late.				FY13 COMPLIANCE REVIEW FOL FY13 CTAE Local QBE/FTE E	xpe	inditures			
				EV13 CTAE Local QBE/FIL			FY201	12-13	
				1 20 2013					
				3011 Expenditures as of March 30, 2013			Tam	ount Expended	
Drf	naral	m Ac	count	3011 Experien	To	mount Expended		Codes 400-800)	
P IS	9				lie	bj Codes 100-300		COL	1
	at in	-		Description	1				
	obje Code			- entions	+				
			undo	us Salaries and Compensations	+		+		
L	10		Bene	fits to convice	+		+		
L	20			hared Prol/ received in cont	-		+		
	-	00 30	Repl	airs/Maintenance of Equipment airs/Maintenance – Technology Related airs/Maintenance – Technology Related	-		+		-
		30	Rep	airs/Maintenance Ruipment			+		-
		443	0.00				-+		- 1
		530	-	and inication			-+		-
		580	Tra	vel – Employees			-		
	F	610	SU	pplies sch nology Related Supplies					
	F	611							
	F	61	2 0	omputer Science xpendable Equipment xble Computer Equipment					
	F	61							
	Γ	61	6	xpendable very Textbooks Books (other than textbooks) and Periodi Books of Equipment (greater than \$5,	cals				
	Γ	6	41	<u>rextbooks</u> Books (other than t <u>extbooks) and Period</u> Purchase of Equipment (greater than \$5, Purchase of Equipment (greater than \$5,	000 P	per		-	
		6	42						
		1	730	unit) surchase of Compute	(rs			-	1
		1	734	Purchase of Lease-Purchase of Compute Purchase or Lease-Purchase of Compute				20	
		1	810			201	\$0	0.00	\$0.00
		F		(chicodes 1	00-30				\sim
		F	_	Total CTAE Expenditures (ObjCodes 1)	00-8	00)			
		F		A STAFFYING UNCON				E State F	13
		L		Total CIAE LAP	granta	allocation:	met or e	xceeded the total FY	2

OCR Targeted Systems:

Questions regarding the selection of schools/systems, please contact Ray Anukam at <u>ranukam@doe.k12.ga.us</u>.

2013-2014 Systems

- . August 27 Newton County
- 2. August 28 Clayton County C
- 3. August 29 Henry County A
- 4. September 4 Lamar County
- 5. September 5 Liberty County



Dr. John D. Barge, State School Superintendent "Making Education Work for All Georgians" www.gadoe.org



Administrative Compliance

* Continuous Nondiscrimination Notification

--Recipients must take <u>continuing</u> steps to notify students, applicants, parents, employees, and unions or professional organizations that it does not discriminate based on race, color, national origin, sex or disability.

--Must appear on all documents, applications, brochures, etc... distributed by LEA.



Sample Continuous Notification

The (Everyday County/City School System) offers career and technical education programs at (Ironworks High School, Peterman Career Technical Center, Moosehead Middle School). These programs are designed to prepare youth for a broad range of employment and further education and are offered under the guidance of certified teachers. The following is a list of programs being offered this year and the criteria for admission.

Program	Criteria for Admission	Students Must:
Health Science		
Cosmetology		Be able to work in environment with
		various chemicals and hair care products.
Automotive Service Technolo	ogy	Be able to reach, bend, and lift 10 pounds
Horticulture		Be able to work in environment with
		various pollens and allergens

All career and technical education programs follow the system's policies of nondiscrimination on the basis of race, color, religion, national origin, sex, age, and disability in all programs, services, activities, and employment. In addition, arrangements can be made to ensure that the lack of English language proficiency is not a barrier to admission or participation.

For general information about these programs, contact: Name Career and Technical Administrator Address Telephone Number E-Mail Address Inquiries regarding nondiscrimination policies should be directed to:

Name and Title Address Telephone Number E-mail Address



Administrative Compliance

* Annual School Public Notification

--Prior to the beginning of the school year annually, recipient must advise students, parents, employees, and the general public that ALL CTAE program opportunities will be offered to all students regardless of race, color, national origin, sex or disability.



Sample Annual Notification

Concrete County Board of Education

The Concrete County School system offers the following career and technical education programs for all students regardless of race, color, national origin, including those with limited English proficiency, sex or disability in grades 9-12.

Horticulture Cosmetology Culinary Arts Law and Public Safety Welding Automotive Service Technology Business/Marketing

Persons seeking further information concerning the career and technical education offerings and specific pre-requisite criteria should contact:

Mr. Ray GaDOE

Career Technical Administrator 333 Concrete Drive Tomahawk, AL 00033 000-343-0000 E-mail Address

Inquiries regarding nondiscrimination policies should be directed to:

Name and Title Address Telephone Number E-mail Address Name and Title Address Telephone Number e.org E-mail Address

CRE (Construction **Related Equipment) Grant Update** Information **Skip Brown CREQ Grant Coordinator**



CAREER, TECHNICAL AND AGRICULTURAL EDUCATION

Construction Related Equipment Grant (CRE) Guidance

Georgia Department of Education Career, Technical and Agricultural Education 1752 Twin Towers East Atlanta, Georgia 30334

1 Dr. John D. Barge, State School Superintendent Revised:



Mandatory Equipment Quote Pre-Review Process If you are anticipating the receipt of FY14 (July 2013-June 2014) CRE Grant funding, DO NOT begin the quote submission prereview process before June 1, 2013.

Even if reviewed, NO purchases should be made until system Superintendents have been notified of funding approval by the DOE.



FY14 Mandatory Equipment Quote Pre-Review Process Cont'd Submit PDF copies of quotes for review that are program specific to lplan@doe.k12.ga.us. The subject line of your email should always follow this format: FY14 CRE Pre-Review Request - Your System -**Program** Lab

Please follow CRE Guidance posted on the DOE website for details about items that can or cannot be considered as CRE purchases.



Protocol for returning FY13 (July 1, 2012 – June 30, 2013) CRE funds that will not be spent.



The system superintendent should notify the GaDOE by email via lplan@doe.k12.ga.us **Detailing the system, facility(s),** program(s), amount of funding to be released by program area, and a rationale explaining why funds were not used.



Save the Date **FY14 CRE Grant Recipients Training** Mandatory Training Event for All CTAE Directory of Bytems Reciping Figure 5 unding (please bring your Con-App Fiscal Agent also, if possible) GUITEPRE Offering Conference on t Wednesday, July 10, 2013 11:30-2:00 – Waverly Hotel



Developing and Integrated CRE/Federal Grants Management Inventory Worksheet

CRE Grant Program Iscoated wilding Anne Where Grant Program is Loated Room Number Room Number anne of Program Grant Received (1 Program Area per Ir S Amount of Program Grant S Amount of Program Grant TAE Director mail Address Some Amount of Program Grant S Amount of Program Grant Invoice Date Name of Vendor Invoke Complete Item Item Serial Number of Items Individual Total Invoice DOE Bond ID Invoice Date Name of Vendor Invoke Complete Item Item Serial Number of Items Individual Total Invoice DOE Bond ID Invoice Date Name of Vendor Invoke Complete Item Item Serial Number of Items Individual Total Invoice DOE Bond ID Invoice Date Name of Vendor Invoke Complete Item Item Serial Number of Items Individual Total Invoice DOE Bond ID Invoice Date Name of Vendor Invoke Complete Item Item Serial Item Cost Amount For DOE Use Only Data will be linked Data will be linked Data will be linked Data Loat Data Loat Data		-	_	_	_	_	_		
ystem Name yorken Kame of Program is Located and Program Grant Received (1 Program Area per Ir TAE Director S Amount of Program Grant TAE Director S Amount o	А	В	C	D	E	F	G	Н	
Allding Name Where Grant Program is Located Arrow Where Grant Program Grant Exceived (1 Program Area per Ir TAE Director Table Director Table Director Table Director Table Director Total Invoice To				CRE Grant Pro	ogram Inver	itory			
Jame of Program Grant Received (1 Program Area per Ir \$ Amount of Program Grant TAE Director Invice Date Name of Invoice Date Name of Vendor Invoice Complete Item Number of Items Individual Total Invoice DOE Bond ID For DOE Use Only DOE Dond ID Purchased Item Cost Total Invoice DOE Bond ID For DOE Use Only DOE Dond ID Purchased Item Cost Total Invoice ODE Weed Only Invoice Date Number Item Serial Number(s) Number of Items Individual Total Invoice ODE Bond ID Invoice Date Number Item Serial Number(s) Item Serial Item Cost Total Invoice ODE Bond ID Invoice Date Individual Item Cost Item	System Name				System Number				
TAE Director mail Address hone Number Name of Vendor Invoice Complete Item Item Serial Number of Items Individual Total Invoice DOE Bond ID Invoice Date Name of Vendor Invoice Complete Item Item Serial Number of Items Individual Total Invoice DOE Bond ID Invoice Date Name of Vendor Invoice Complete Item Item Serial Number of Items Individual Total Invoice DOE Bond ID Invoice Date Name Item Cost Total Invoice DOE Bond ID For DOE Use Only Invoice Date Individual Item Cost Item Cost Item Cost Item Cost Item Cost ODE Bond ID Invoice Date Individual Item Cost Item Cost<	Building Name Whe	ere Grant Progra	am is Located			Room Number			
mail Address hone Number Invoice Date Number Vendor Vendor Number Description(s) Item Serial Number(s) Purchased Item Cost Amount For DOE Use Only Dot a will be linked between the two worksheets.	Name of Program G	irant Received	(1 Program Area per Ir			\$ Amount of Pro	ogram Grant		
hone Number Invoice Date Name of Vendor Invoice Number Complete Item Description(s) Item Serial Number of Items Individual Item Cost Amount For DOE Bond ID OE ID OE Bond ID OE	CTAE Director								
Invoice Date Name of Vendor Vendor invoice Number Complete Item Description(s) Item Serial Number(s) Number of Items Purchased Individual Item Cost Total Invoice Amount DOE Bond ID For DOE Use Only Image: Series of the series of th	Email Address								
Vendor Number Description(s) Number(s) Purchased Item Cost Amount For DOE Use Only Image: Structure of the s	Phone Number								
between the two worksheets.	Invoice Date								For DOE Use
between the two worksheets.									
between the two worksheets.									
between the two worksheets.									
between the two worksheets.									
			between t	the two 刘					
			worksh						
	¥								
	CRE Prog	Inv Fed Inv	Mamt 😤						
CALLON MININGAGE.org	100 100	www.gauu	e.org						

Contact Info: Skip Brown CRE Grant Coordinator <u>skipbrown@doe.k12.ga.us</u> 404-657-8336









FY2013 Unencumbered Funds as of March 5, 2013

601 Appling County

Career, Technical and Agricultural Education (CTAE) Grant Balances as of March 05, 2013 for Period July 1, 2012 to July 30, 2013

Code	System Name	Program Description	Approved Budget	Previous Received	Balance Not Requistiioned
601	Appling County	CTAE - Supervision	\$14,062.00	\$14,062.00	\$0.00
601	Appling County	Career, Technical, and Agriculture - CTE Apprenticeship	\$20,102.00	\$6,883.00	\$13,219.00
601	Appling County	CTE - Perkins IV - Reserve - Perkins Plus (CFDA # 84.048)	\$7,186.00	\$0.00	\$7,186.00
601	Appling County	CTAE - CTE Extended Year	\$2,293.00	\$0.00	\$2,293.00
601	Appling County	CTAE - CTE Extended Day	\$27,271.00	<u>, 864</u> 3	\$3,144.00
601	Appling County	CTAE - Ag Young Farmer	\$66,062.08	359,487.00	\$6,575.00
601	Appling County	CTAE - Ag Extended Year	\$12,115.00	\$10,460.00	\$1,655.00
601	Appling County	CTE - Perkins IV Grants - Program Improvement (GFD) C44.048)	\$33,067.00	\$17,183.00	\$15,884.00
601	Appling County	CTAE - Ag Extended	\$11,444.00	\$6,170.00	\$5,274.00
	Please	CTAE - CTE Extended Year CTAE - CTE Extended Day CTAE - Ag Young Farmer CTAE - Ag Extended Year CTE - Perkins IV Grants - Program Improvement (CFD)(CALO48) CTAE - Ag Extended (a) OT All Control (CTAE - Ag Extended			
R ti fi R A	eporting System (GAORS) Completion F he "Balance Not Requisitioned" column unds are lost for educational use. Altho ducation to justify the request for addi eturned in excess of 15% can result in a	3 for the above grants must be requisitioned and "Closed-Out" by July 31, teport done by July 31, 2013 to close each grant. Any funds not drawn-dow after any grant has been closed out, this indicates that the funds requeste upt most systems expend all approved funds and need much more; return tional funds that may be needed for future activities . Non Requisitioned fe system receiving a "RISK ASSESSMENT MONITORING" visit based on feder nt funds requested are expended for the activity agreed to in the application	n by then will be lost to d and obligated by your ed funds have a major in deral funds will return t al guidelines of the Offic	the system. Importan system was not used; npact on the ability of o the state as carryove ce of Management and	t: If there are amounts in when this happens, these the Department of er; however, funds d Budget Circular (OMB



Making Education Work for All Georgians

Draft FY2013 Carryover Allocations


January 3, 2013					SI S AND PLANNING	PURPOSE		lipe Census Dat	a)			1,130,695
Y 2013 F	Perk Ins IV Allocation to I	Eligible Recipier	nts (July 1, 201		1 - 1 - 1 - 1 - 1 - 1 - 1 - 1 - 1 - 1 -							
Sy stem Numbe r	System Name	Totai Population	Relevant age 5 to 17 (Combined Systems)	Estimated A	Relevant'Age 5 to 17 in Families in Poverty (combined systems)		2,029,367 FY2013 Total Perkins IV - Sec.131(a) Carryover Allocation	2,029,367 FY 2012 Total Perkins IV - Sec.131(a) Returned Funds	LEA Carryover Funds	Actual Carryover FY2012	465,775 Additional for LEAs truining funds	Final Carryover Allocation Fy2013
601	Appling County	18,261	3,382	1,140	1,092	3,811	4,951	-	4,951		3,849	8,800
	Atkinson County	8,366	1,712	577 670	803 640	2,802	3,379	-	.379	3,31	3,849	7,228
	Bacon County	11,076 3,415	1986 563	670 190		2,233	2,903	-	903	2,903	3,849	6,752
	Baker County		6.547	2.208	210	733 7,164	923 9,372	330		923 9.042	3,849	4,772
605	Baidwin County Banks County	45,735 18,415	6,547	2,208	2,053 780	2,722	9,372 3,903	330	-3.5	9,042	-	9,042
	Barrow County	10,415 69,731	3,501	4,655	2.377	2,722	12,950		12.00		3.849	16,799
							12,35		12,95	00		
	Bartow County	80,464	16,105	5,431	3,221	11,241			1,672	16,672	3,849	20,521
	Ben Hill County	17,653	3,250	1,096	1,275	4,449	5,545		242	5,545	3,849	9,394
610 611	Berrien County Bibb County	19,303	3,599 28,592	1,214	1,159	4,045	5,259		2.259	5,259	3,849 3,849	9,108
612	Bleckley County	155,715 13,098	28,592	9,642 740	10,165	1,822	45,115 2,562	1,646	45,115 916	45,115 916	3,849	48,964 916
613	Brantley County	18,435	2, 193	1, 199		3,500	2,362	1,040	4,699	4,699	3,849	516 8,548
	Brooks County	16,435	3,000	1,199	1,005	3,500	6 33		4,699	4,699	3,849	8,281
615	Brvan County	30.382	6.672	2.250	998	3,307	5,7 30		5,733	5,733	3,849	9,582
616	Bulloch County	70,729	10.256	2,250	2.899	1,117	13,575	-	13,575	13.575	3,849	17,424
617	Burke County	23.367	4,809	1.62	2.258	880	9,502	-	9,502	9.502	3,849	13,351
618	Butts County	23,674	- 005	1,02	851	70	4,285	1,004	3,281	3,281		3,281
619	Calhoun County	23,074		1,315	367		4,205	699	3,201	3,401	-	3,201 901
	Canden County	50,697	0	3,266	2,028	7,077	10,343	2,445	7,898	. /\	-	7,898
	Candler County	00,097	2 5	3,200	743	2.593	3,279	4,440	3,279	1 / \	3.849	7,030
622	Carroll County	86,198,	16.9		3.334	11.635	17.340	-	17.340	/	3,849	21,189
623	Catoosa County	63,975	11.8	3.99	2.154	7.517	11,508		11,508	/	3,849	15,967
624	Charton County	1217	1	643	561	1.958	2,601	-	2.601	1		450
	Chathamann		41.4	13,977	9,950	34,723	48 700	-	3,700	/		2.549
626	Cha uochee Cou	27.015		1,153	638	2.226	40,100	1.237				2.142
627	Chat ga County	4,189	1 855	1.303	942	3.287	4,2		······			8,439
	Che rol County	1129	43,216	14,573	4,688	16,360	30,933					
629	Clarke County	1 568	13,437	4,531	4,529	15,805	20,336		nding SBC April		In	
	Clay Cou **					0				- 400	rova	49
	Clayton Conty	259,623	52,939	17.852	16.238	56.667	74,519		c 0 (DE APP		
	Clinch Cou	6.800	1.302	439		1.466	1.90		Jing Spy	-015	3	547
633	Cobb County	633.321	119.664	40.352	20,133	70.259	110,611	De	Noms	201.		-
634	Coffee County	42.332	7,959	2.684	2.764	9.646	12,331		April			-
635	Colguitt County	45.628	8,803	2,968	2,899	10,117	13,085		mp.			16,934
636	Columbia County	124,815	25,622	8,640	2,351	8,204	16,3					20,693
637	Cook County	17,227	3,376	1,138	1,151	4,017	5,155 :					4
638	Coweta County	127,955	25,632	8,643	3,847	13,425	22.068					~
639	Crawford County	12,591		720		1,937	2,657				3,849	6,506
640	Crisp County	23,423	4,414	1.488	1.970	6.875	8,363			8.363	3.849	12.212
641	Dade County	16.609	2.660	897	537	1.874	2,771	-	·	2.771	3,849	6.620
	Dawson County	22343	3,807	1.284	750	2.617	3,901	-	······	3,901	3,849	7,750
	Decatur County	27,813		1.756		6.289	8.045	-	······	8.045	3,849	11,894

Ins SAIPE Carounver Allocation Portiond Dellas

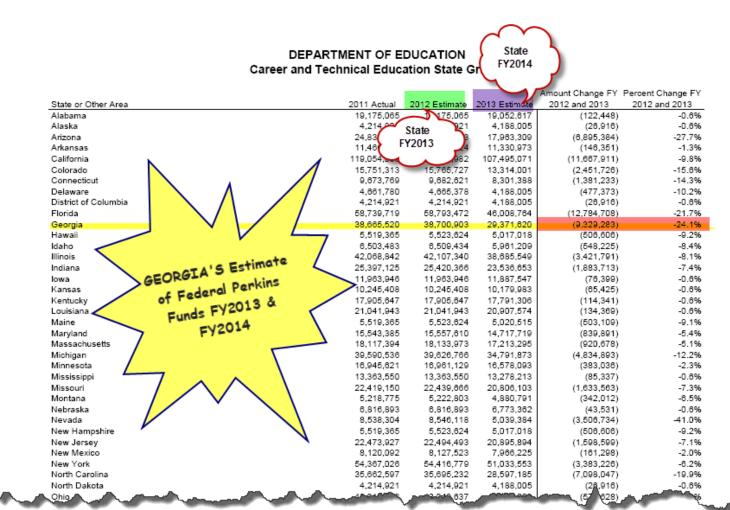
Page 1




FY2014 Budget Status



FY2014 PERKINS DRAFT Allocation







FY2014 PERKINSplus Grant

Request for Proposals

REMINDE Prise Provente Prince Date 5,012 Privision Prince Prince

PERKINS PIUS REFERENCE Fund Grants Reserve Fund Grants

Department of Education Department Career Feducation Division of cultural Education Division of cultural Fowers Fast Division Agricultura GA 30334

at 5:00pm!



Dr. John D. Barge, State Schoo. Andent "Making Education Work for All G. Ans" www.gadoe.org

Perkinsplus Grant (cont'd)

- FY2014 The Reserve funds will be allocated for the activities outlined in the PERKINSplus application Options 1-4. Application is located at: http://www.gadoe.org/Curriculum-Instruction-and-Assessment/CTAE/Pages/Local-Plan-Application-and-Online-Forms.aspx
- The Reserve Formula is based on "Rural Areas", areas with "High Percentage CTE Enrollment" and areas with "High Enrollment of CTE students."
- FY2014 LEA's meeting these criteria will be funded first in Round #1. All other LEA's will be funded in Round #2.
- LEA's in each group may only submit one application for funding consideration.

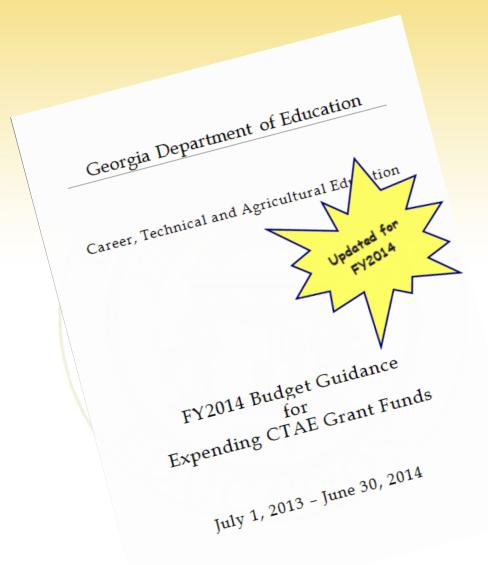


CONSOLIDATED APPLICATION UPDATES



Dr. John D. Barge, State School Superintendent "Making Education Work for All Georgians" www.gadoe.org

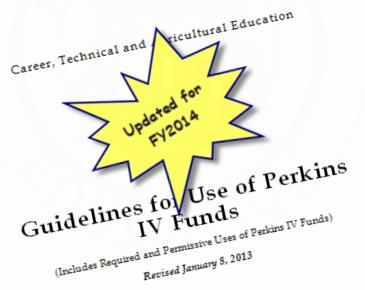
42



Green Document



Georgia Department of Education





Dr. John D. Barge, & "Making Education V www.gadoe.org **Purple Document**

FY2014 Budget CAPS

	Bi	JDGET CAPS FOR FISCAL Y	EAR 2014	
Function Code	What function code should be used to budget funds?	Object Code	Description	CAP Percentage of Program Improvement Award
1000 or 2210	1000 - Use d when expenses are directly related to student instruction 2210 - Use d when expenses are directly related to instructional staff (planning, developing, evaluating, etc.)	610, 611, & 642	Supplies (610), Technology Supplies (611), & Supplemental Materials (642)	Le ss than or equal to 10%
1000 or 2210	1000 - Use d when equipment and software are directly related to student instruction 22:10 - Used when equipment and software are predominantly used by the instructor	612, 615, 616, 730, & 734	Software (612), Expendable Equipment (615) Expendable Computer Equipment (616) Equipment (730), Computer Equipment (734)	Less than or equal to 70%
1000 or 2210	1000 - Use d when expenses are directly related to student instruction 2210 - Use d when expenses are directly related to instructional staff (planning, developing, evaluating etc.)	Other Categories: 100, 300, 400, 500, & 800	Examples: Substitutes (113). Prof Services (300), Rental/Maintenance (432), Travel (580), Dues/Fees (810)	15% or Greater* *(This category will be greater if t system spends less than the CAPP amount in 610, 611, & 642; 612-6, 730-734; and for a dmin 100-800
2230, 2300 or 2400	2400 - Expenditures for CTAE super	100, 200, 300, 400, 500, 600, 700, & 800	. Administrative Expenses (Federal Requirement)	Less than or equal to 5%
No Chang	es for FY2014!	r. John D. Barge, State School Supe Making Education for all Geol		Total: 100%

Core Indicator Data





Georgia's Waiver for AYP Resulted in Revised State Adjusted Levels of Performance

✓ Georgia submitted a request for revision to the State Adjusted Levels of performance for indicators (1S1) academic attainment in reading/language arts; (1S2) academic attainment in mathematics; and (4S1) student graduation rate.

✓ Georgia will use the EOCTs from which to draw data and make accountability determinations.

✓ Georgia's CTE will adopt the State's approved ESEA waiver request performance targets for (1S1) academic attainment in reading/ language arts; (1S2) academic attainment in mathematics; and (4S1) student graduation rate.



Georgia's Abbreviated Request for Revision to the State Adjusted Levels of Performance

Core Indicator	Old Measurement Definition	NEW Measurement Definition	2012 Old Target	2012 New Target	2013 New Target
1 S1 - Academic Attainment - Reading Language Arts	Numerator: Number of CTE concentrators who have met the proficient or advanced level on the Statewide high school reading/language arts assessment administered by the State under Section 1111(b)(3) of the (ESEA) as amended by the No Child Left Behind Act based on the scores that were included in the	Numerator: Number of graduates who were CTE concentrators and have met the proficient or advanced level on the American Literature End of Course Test (EOCT). Denominator: Number of CTE concentrators who took American Literature End of Course Test (EOCT) based on the scores that were included in the State's computation of	91.20%	88.7%	89.7%
	State's computation of adequate yearly progress (AYP) and who, in the reporting year, left secondary education. Denominator: Number of CTE concentrators who took the ESEA assessment in reading/language arts whose scores were included in the State's computation of AYP and who, in the reporting year, have left secondary education.	College and Career Ready Performance Index (CCRPI).		New	Target 151
1 S2 - Academic Attainment - Mathematic	Numerator: Number of CTE concentrators who have met the proficient or advanced level on the Statewide high school mathematic: the State der Section (ESEA) as node New Target 1S2 souther the State souther the State of the State souther the State s	Numerator: Number of graduates who were CTE concentrators and have met the proficient or advanced level on the Mathematics II End of Gourse Test (EOCT). Denominator: Number of CTE concentrators who took Mathematics II End of Course Test (EOCT) based on the scores that were included in the State's computation of College and Career Ready Performance Index (CCRPI).	75.50%	60.8%	64.4%
4S1 - Graduation Rate	Numerator: Number of CTE concentrators who, in the reporting year, were included as graduated in the State's computation of its graduation rate as described in Section 1111(b)(2)(C)(iv) of the State's ESEA. Denominator: Number of CTE concentrators who, in the reporting year, were included in the State's computation of its graduation rate as defined in the State's Consolidated Accountability Plan pursuant to	Under the College and Career Ready Performance Index, the state will calculate the graduation rate using the "5- year extended cohort graduation rate" calculation methodology. Numerator: Number of CTE concentrators who are cohort members and who earned a regular diploma. Denominator: Number of CTE concentrators who are cohort members.	92.00%	70.1%	72.8%

Core Indicator Data By System

SYSTEM/STATE PERFORMANCE TARGETS AND ACTUALS FY2010 FY2011 FY2012 FY2013

Perkins Core Indicator	System System Target Actual 09-10 09-10	State Target 09-10	State Actual 09-10	System Target 10-11	System Actual 10-11	State Target 10-11	State Actual 10-11	System Target 11-12		State Target 11-12	State Actual 11-12	System Target 12-13	State Target 12-13	
1\$1	<i>91.88</i> 90.55	88	89.12	92.69	92	91	88.28	92.63	95.88	91.2	93.45	93.43	92	
182	<mark>84.31</mark> 77.87	73	72.46	85.88	73.39	79	68.32	80.91	94.85	75.5	89.08	81.41	76	
281	<mark>64</mark> N/A	64	61.59	67.6	N/A	68	36.46	65	7.69	65	39	65.5	65.5	
3\$1	<u>89.76</u> 97.64	86.5	94.16	90.92	100	88	92.74	97.98	96.12	94.5	93.9	98.48	95	
4 S1	<u>93.63</u> 92.5	78	91.81	94.25	94.5	81	90.3	92.69	96.97	92	88.16	93.19	92.5	
551	39 78.57	39	79.47	53.91	80.31	41	75.83	70	94.49	70	89.79	75	75	
6 S 1	<u>31.32</u> 43.01	40.89	18.28	38.67	25.69	41.89	17.82	18.7	19.57	18.7	21.41	19.2	19.2	
6 S2	41.03 33.93	45.61	19.38	41.68	24.53	46.61	17.68	21.7	20	21.7	19.91	22.2	22.2	

System Needs Improvement Plan in 2013 for Core Indicator(s) No



Wednesday, March 06, 2013

Page 1 of 179

49

LEAS NOT MEETING ADJUSTED PERFORMANCE LEVELS

- 1. Develop and submit a Program Improvement Plan for each indicator not met for three consecutive years.
- 2. Upload as an attachment to your Perkins IV Basic Grant in the Consolidated Application.
- 3. Submit a Quarterly Status Report of progress made on each action step in your Program Improvement Plan. Quarterly Report s are due March 31, June 30, September 30, and December 31, 2013. Submit through Lplan.



Quarterly Status Report Must Include

- the progress your system has made in the last quarter in implementing each action step in your Program Improvement Plan for each indicator for which your system did not meet the 90 percent threshold for three consecutive years;
- 2. the specific action steps that your System will take during the next quarter to ensure that the System implements each action step this program year (July 1, 2012-June 30, 2013);
- 3. the staff person in your System responsible for the successful and timely completion of each action step for the next quarter; and
- 4. The date by which your System will complete each action step for next quarter.



All CTE Grants (Data Side) must be signed-off on May 15, 2013, 5:00pm

- Program Improvement
 CTAE Supervision
- Professional Development
- Perkinsplus
- CTE Extended Day
- CTE Extended Year
- CTE Apprenticeship
- CTE Industry Certification

- CTAE High Schools That Works
- CTE State Institution
- Agricultural Education
 Construction Related
 Equipment
 - Vocational Construction Related Equipment



All Agricultural Education Grants (Data Side) must be signed off by May 15, 2013, 5:00 pm

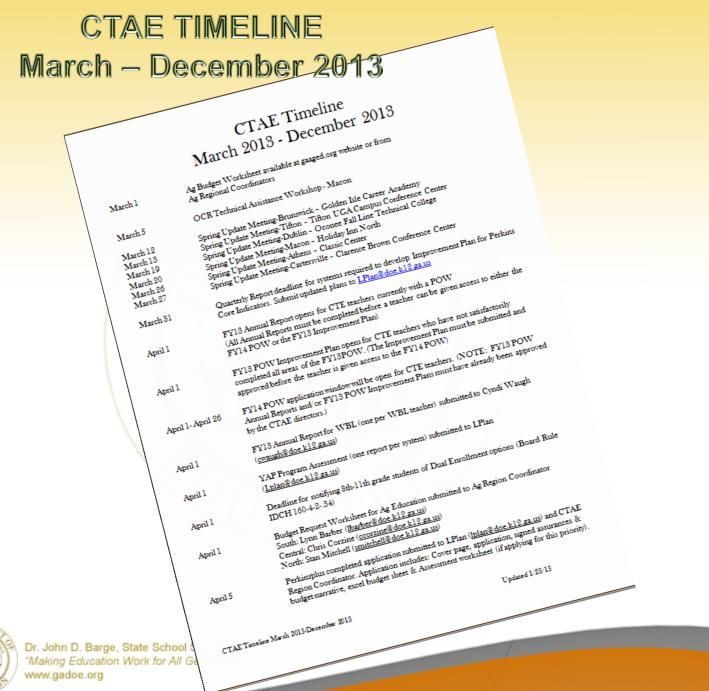
- Agricultural Education
 Agricultural Education
 Extended Day
 Area Teacher Grant*
- Agricultural Education Extended Year
- Agricultural Education Young Farmer
- Agricultural Education
 Leadership Grant *
 - Agricultural Education Youth Camps *
 - Only apply If your system has been designated to receive this grant



NOTE THESE DATES FOR FY13 CON APP!

- June 7th -final date to create an amendment
- June 28th-final date to spend FY13 funds
- July 31st-final date to drawn down FY13 funds
- July 31st- Completion Reports are due! Work with your bookkeeper to get these reports done for Grants Accounting. *LEAs with grants having a status of open will have all FY2014 funds frozen.*





FY2013 Local Plan Technical Assistance Workshops

- April 16, 2013 Houston
- April 17, 2013 Floyd, Lincoln, Dougherty
- April 18, 2013 White, Thomas
- April 23, 2013 Gwinnett, Upson, Glynn
- April 25, 2013 Douglas, Washington, Effingham
- Refer to CTAERN for details to dates/locations



QUESTIONS???



