# Career, Technical and Agriculture Education Spring Update Meetings March 2014

# CCTAE RESOURCE NETWORK

### BOARD MEMBERS

Scott Chafin-President
Worth County Schools
schafin@worthschools.net

Tim Brown-Treasurer
Marietta City Schools
tbrown@marietta-city.k12.ga.us

Neil Harrison
Dawson County Schools
<a href="mailto:nharrison@dawson.k12.ga.us">nharrison@dawson.k12.ga.us</a>

Trish Schimpf
Catoosa County Schools
tschimpf@catoosa.k12.ga.us

Lynne Wilson
Lowndes County Schools
lynnewilson@fowndes.k12.ga.us

Jameson Travick-Vice President Laurens County Schools jamesontravick@lcboe.net

Angie Lewis-Secretary
Chatham County Schools
angie.lewis@sccpss.com

Gary Price
Johnson County Schools
garyprice@johnson.k12.ga.us

Cassandra Washington
Bibb County Schools
cmwashington@bibb.k12.ga.us



## GACTE SUMMER INSERVICE July 13-16, 2014 Sponsored by GACTE, GaDOE and CTAERN

#### Steps in the registration process:

- 1. April 15--registration and hotel reservation window opens
- 2. Complete CTAERN workshop PLU registration
- 3. Complete conference registration through GACTE

## Instructional Resources for Accountability



### Instructional Resource Development

- Instructional Resources are being created or updated that cover the new Career Cluster Foundation courses
- All courses from FY13 Student Enrollment
   Data were sorted from greatest to lowest
- Quality of instructional resources are paramount over quantity of units
- Courses will be posted to NEW Instructional Resource web site as they are approved

## Instructional Team and Process

- Content experts (Industry, Educators) provide input to unit development, activities, resources
- UGA students with CTAE/CTSO background, history hired to take expert input and build activities
- Trying to hire assessment guru to create reliable assessment questions and performance tasks
- Trying to hire app builders to create software for activities, and hire one web/design expert

### Resources Being Developed

- Based on FY13 Student Enrollment Data for foundation courses
  - Introduction to Business and Technology
  - Foods, Nutrition, and Wellness
  - Introduction to Digital Technology
  - Foundations of Engineering and Technology
  - Marketing Principles

### Resources Being Developed

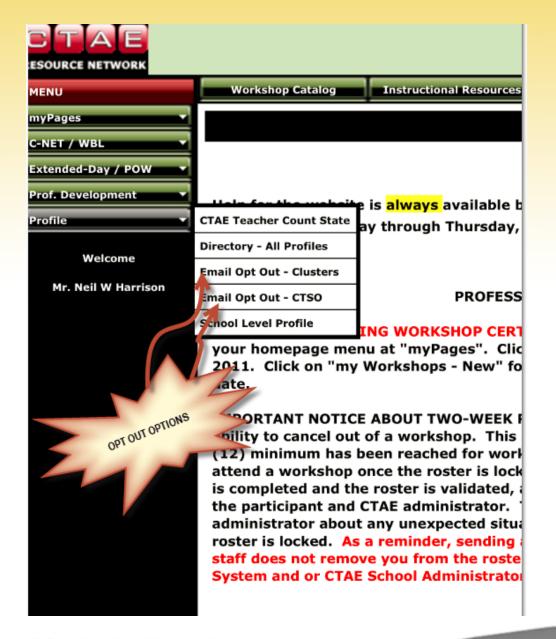
- Goal to develop the resources for newly adopted courses or more
  - Focus on creating quality classroom resources, not quantity of instructional resources
- Updated Instructional Resources web site released at GACTE 2014 July 13-16
- No DVD or flash drive will be created
  - only way to access new classroom content will be through new web site

### OPT OUT OF EMAILS

- Log-in to the CTAERN
- Access your profile

Select the menu option to opt out cluster and/or CTSOs






### EMAIL CLEAN-UP

- In your system folder you have a handout of "Teachers & Professional School Counselors" email's as they are currently entered in the resource network.
- We are receiving a large number of non-deliverable emails (15,000).
- Please review your list, log-in to the network and remove any inactive emails or addresses entered incorrectly.

 Please contact Cindy Lamsey at the CTAERN Hotline if you need assistance 866-454-2823.





## More Accountability = Greater Credibility



- Perkins Compliance Review
  - Required by Perkins
  - Conducted with 1/5 of systems per year
  - Serves as mechanism for evaluation both internally and externally
  - Provides professional learning for team members

#### MOA Compliance Review

- Required by Office for Civil Rights
- Conducted in 5 systems per year targeted from the 1/5 systems
- Serves as a mechanism for evaluation both internally and externally
- Provides professional learning for team members





## OCR Targeted Systems:



## Questions regarding the selection of schools/systems, please contact Ray Anukam at <a href="mailto:ranukam@doe.k12.ga.us">ranukam@doe.k12.ga.us</a>.

#### 2014-2015 Systems

- 1. August 20 Bremen City Schools
- 2. August 26 Union County Schools
- 3. August 27 Banks County Schools
- 4. September 2 Glascock County Schools
- 5. September 3 Richmond County C



### Administrative Compliance

- \* Continuous Nondiscrimination Notification
  - --Recipients must take <u>continuing</u> steps to notify students, applicants, parents, employees, and unions or professional organizations that it does not discriminate based on race, color, national origin, sex or disability.
  - -- Must appear on all documents, applications, brochures, etc... distributed by LEA.

## Continuous Notification of Non-Discrimination

#### Continuous Notice of Non-discrimination

The following sample notice of non-discrimination meets the minimum requirements of the regulations enforced by OCR [Title IX: 34 CFR 106.9; Section 504:34 CFR 104.8; Title IX: 34 CFR 106.8; Section 504:34 CFR 104.7(a)].

The (Name of Recipient/LEA) does not discriminate on the basis of race, color, national origin, sex, disability, or age and provides equal access to the Boy Scouts and other designated youth groups in its programs and activities. The following person(s) has been designated to handle inquiries regarding the non-discrimination policies:

Name and Title (i.e. 504 Coordinator or Title IX Coordinator)
Address
Telephone Number
E-mail Address

Name and Title (i.e. 504 Coordinator or Title IX Coordinator)
Address
Telephone Number
E-mail Address

### Administrative Compliance

- \* Annual School Public Notification
  - --Prior to the beginning of the school year annually, recipient must advise students, parents, employees, and the general public that ALL CTAE program opportunities will be offered to all students regardless of race, color, national origin, sex or disability.

### Sample Annual Notification

#### Public Notice Concrete County Board of Education

OCR Guideline IV (O) requires recipients to <u>annually</u> issue public notification that all career and technical education opportunities will be offered without regard to race, color, religion, national origin, sex, age, or disability Several requirements encompass an acceptable notice.

#### The notification must:

- Be made prior to the beginning of each school year.
- Advise students, parents/guardians, employees, and the general public of the policy of nondiscrimination.
- Contain an assurance that the lack of English language skills will not be a barrier to admission and participation in career and technical education programs.
- Be disseminated to communities of national origin minority persons with limited English language skills in their native language.
- Provide a brief summary of program offerings.
- Provide a brief summary of admissions criteria.
- Provide the name and title, office address and telephone number of the person(s) designated to coordinate Title IX, Section 504, and Age compliance.

Local newspapers, school newsletters, bulletins, memoranda, other publications, and other media are ways for providing this notification, as shown in the following examples.

## SAMPLE 1 - ANNUAL NOTTCE

SAMPLE 1 -ANNUAL NOTICE  $The \, (Name \, of \, Recipient) \, School \, System \, offers \, career \, and \, technical \, education \, programs \, at \, the \, (Name \, of \, Recipient) \, School \, System \, offers \, career \, and \, technical \, education \, programs \, at \, the \, (Name \, of \, Recipient) \, School \, System \, offers \, career \, and \, technical \, education \, programs \, at \, the \, (Name \, of \, Recipient) \, School \, System \, offers \, career \, and \, technical \, education \, programs \, at \, the \, (Name \, of \, Recipient) \, School \, System \, offers \, career \, and \, technical \, education \, programs \, at \, the \, (Name \, of \, Recipient) \, School \, System \, offers \, career \, and \, technical \, education \, programs \, at \, the \, (Name \, of \, Recipient) \, School \, System \, offers \, career \, and \, technical \, education \, programs \, at \, the \, (Name \, of \, Recipient) \, School \, System \, offers \, career \, and \, technical \, education \, programs \, at \, the \, (Name \, of \, Recipient) \, School \, System \, offers \, career \, and \, the \, (Name \, of \, Recipient) \, School \, System \, offers \, career \, and \, the \, (Name \, of \, Recipient) \, School \, System \, offers \, career \, and \, the \, (Name \, of \, Recipient) \, School \, System \, offers \, career \, and \, the \, (Name \, of \, Recipient) \, School \, System \, offers \, career \, and \, the \, (Name \, of \, Recipient) \, School \, System \, offers \, career \, and \, the \, (Name \, of \, Recipient) \, School \, System \, offers \, career \, and \, the \, (Name \, of \, Recipient) \, School \, System \, offers \, career \, and \, the \, (Name \, of \, Recipient) \, School \, System \, offers \, career \, and \, the \, (Name \, of \, Recipient) \, School \, System \, offers \, career \, and \, the \, (Name \, of \, Recipient) \, School \, System \, offers \, career \, and \, the \, (Name \, of \, Recipient) \, School \, System \, offers \, career \, and \, the \, (Name \, of \, Recipient) \, School \, System \, offers \, career \, and \, the \, (Name \, of \, Recipient) \, School \, System \, offers \, career \, and \, the \, (Name \, of \, Recipient) \, School \, System \, offers \, career \, and \, the \, (Name \, of \, Rec$ the (Name of Recipient) ocnoor by stem oners career and technical education programs at (<u>Ironworks</u> High School, <u>Peterman</u> Career Technical Center, <u>Moosehead</u> Middle School). These programs are designed to prepare youth for a broadrange of amployment and further education programs are designed to prepare youth for a broad range of employment and further education and are offered under the guidance of certified teachers. The following is a list of programs being offered this year and the criteria for admission.

and are offered this year and the criteria.	Criteria for Admission	Students Must
Program	Chiche	

Health Science

Cosmetology

Automotive Service Technology

Horticulture

Be able to work in environment with various chemicals and hair care products.

Be able to reach, bend, and lift 10 pounds

Be able to work in environment with various pollens and allergens

All career and technical education programs follow the system's policies of nondiscrimination on rui career and recumical education programs rollow the system a policies of notational mutation the basis of race, color, religion, national origin, sex, age, and disability and provides equal access to the Boy Scouts and other designated youth groups in all programs, services, activities, access to the doy occurs and other designated young goups in an programs, services, activit and employment. In addition, arrangements can be made to ensure that the lack of English language proficiency is not a barrier to admission or participation.

For general information about these programs, contact:

Career and Technical Administrator Address Telephone Number E-Mail Address

Inquiries regarding nondiscrimination policies should be directed to:

Name and Title Address Telephone Number E-mail Address

Name and Title Address Telephone Number E-mail Address



## SAMPLE 2 - ANNUAL NOTICE

#### SAMPLE 2 - ANNUAL NOTICE

#### **Public Notice**

(Name of Recipient) County Board of Education

The (Name of Recipient) School system offers the following career and technical education programs for all students regardless of race, color, national origin, including those with limited English proficiency, sex or disability in grades 9-12 and provides equal access to the Boy Scouts and other designated youth groups. .

Horticulture Cosmetology Culinary Arts Law and Public Safety Welding Automotive Service Technology Business/Marketing

Persons seeking further information concerning the career and technical education of ferings and specific pre-requisite criteria should contact:

Mr. Ray Thornton Career Technical Administrator 333 Concrete Drive Tomahawk, AL 00033 000-343-0000 E-mail Address

Inquiries regarding nondiscrimination policies should be directed to:

Name and Title Address Telephone Number E-mail Address

Name and Title Address Telephone Number E-mail Address



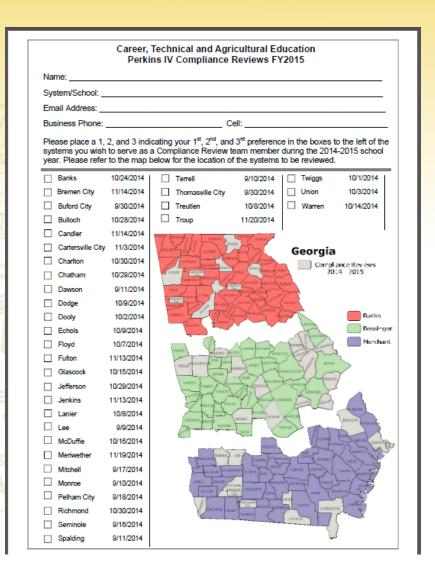
## FY2015 PERKINS IV COMPLIANCE REVIEWS

#### Career, Technical and Agricultural Education Compliance Review Schedule FY15 - FY19

		Career Gance R	eview son	FY2018	602 Atkinson	
		Compliance R	FY2017	601 Appling	603 Bacon	
			,	607 Barrow	603 Bacon	
		FY 2016	604 Baker	607 Ballon	605 Baldwin	
	FY2015		611 Blob	609 Ben Hill	610 Berrien	
		608 Baltow	meantley	614 Brooks	cs 2 Bleckley	
	606 Banks	617 Buike	613 Brantley	s 15 Bryan	et a Calhoun	
	s 16 Bulloch	6 18 BUtts	626 Chatta hooch ee	ana Cato 06d	o Campell	
	ent Candel	622 Carroll	e30 CBY	527 Chattooga	629 Care	
	624 Charlton	637 Cook	can Clinch	528 Cherokee	629 CB NO	
١	625 Chatham	640 Crisp	636 Columbia	628 Cheron	631 Clayton	
1	625 Chauson	640 Chep	644 DeKalb	633 Cobb	638 Coweta	
1	642 Dawson	643 Decatur	644 DC-10	634 Coffee	639 Crawford	
1	645 Dodge	647 Dougherty	649 Early	s 35 Colquit	cad Dade	
1	545 DOO!	665 Grady	651 Effingham	648 Douglas	653 Emanuel	
1	650 Echols	ces Greene	661 Gimer	652 Elbe ft	656 Fayette	
١	657 Floyd	676 Houston	SEA GORDON	652 550	656 Payers	
١	660 Fulton	677 Irwin	667 Gwinnett	654 Evans	670 Hancock	
١	660 Fullon	630 Jeff Davis	669 Hall	655 Fannin	673 Haft	
	662 Glascock	680 Jen Da	678 Jackson	58 Forsyt	67 4 Heard	
	681 Jefferson	690 Lincoln	678 Jackson	39 Frank	In 675 Henry	
	682 Jenkins	698 McIntosn	683 Johnson	a GMM	Tensor inches	
	586 Lanier	704 Morgan	691 Long	, Hahe	ersham 684 Jones	
	-021 98	7.06 MUS009EE	692 Lowndes	1100	684 JUNE 3	
	and McDume	TAL DIKE	Miler		685 Lamar	
	699 Merweth	ner 717 Putnam	-		689 Liberty	
	699 Merina	717 PUUID			693 Lumpkin	
	701 Mtdrell	724 Screven		Id he your	100 SM A 024	
	7 02 Monroe	730 Talbot	This C	ould be your	sos Madison	
	721 Richmo	and 732 Tattnal	11110	1	707 Newton	
	725 Semino	ole 734 Telfalr		year!	709 Oglethorpe	
	7.26 Spattl	ng 738 Toombe			711 Peach	
	735 Teme	7 39 TOWNS			hun 716 Pulaski	
	740 Treut	en asswhittlek	1101-110	-	nion 716 Pulson	
	7.41 Trou	n ananta	CTY TUTTE	7'20	723 Schley	
	741 1100			7 22	Rockoo 2 736 Thomas	
	743 TW			7 27	stephens 753 Wheeler	
	7 44 Unit	arren 771 Comm	ore City 746 VI	oton 72	s stewall o worth	
	7 49 W a	TEN 771 COMM	ne rice City 750 W	73	3 Taylor 703 Vidalia City	
	763 B R	emen City 772 Dalto	751 V ayn	enr 7	47 Walton	
			hir Civi		45 W 316	
	h	artersy lie on large Gain	A SAME AND THE A VA LIM	-	ar callioun City	
			218011 0mg	ox //	792 Valdosta City	
	7 04 ·			89	792 Value	1
	/ 09 /	701 110	Asi Citole on Incolvin	k Inson		1
	1 1	786 50	77 4 DU	nin City	1	1
	1 1	1	7/400	me City	1	1
	1 1		785 K	en CW		1
	1 1	1	791 TI	fon City		
	1 1		9971	fon City Dept. of Juvenile Justice Dept. of Corrections		
	1 1					
			9999	State Schools		
	1 1					



- Please volunteer to serve on a Compliance Review team
- Complete and return this form to your Regional Coordinator or a CTAE staff member.



#### FY14QBE-Perkins Chart

			Or. John D. Bargh, State School Superin "Making Education Work for All Geor	ntendent rgians"					4		
m Name: Director:	 		al QBE/FTE Expenditures Compa	- ared to P	erk	ins IV	Improve	ment	Grant		7 00
FY141						Expend		Impro	vement Gra wement Gra unt Expend Object Cod	ed	LI.
Object Codes			Description		(Or	БјСоис					
	+	ubstitu	ites		+	_		+		-	•
113	+				T			+			>
142					$\perp$			1			
190	$\neg$	O+her	Managemen		1						1
199		Other	Salaries		1			$\Box$			T
230		TRS B	enefits lased Prof/Tech Service		-			$\Box$			9
300		Purch	lased Prof/Tech Service irs/Maintenance of Equipment irs/Maintenance — Technology Related			├─		$\rightarrow$			The same
430	_	Repa	irs/Maintenance of Equipment irs/Maintenance – Technology Related irs/Maintenance – Equipment		_	+-		$\rightarrow$			□ i
43		Repa	airs/Maintenance		_	+-		$\rightarrow$			_ !
44	_		munication		_	+-		$\rightarrow$			$\rightarrow$
53	$\overline{}$	Tra	vel – Employees		_	+-					_4
	80	Sup	oplies		_	$\top$					-
	10	Tec	hoology Related		_						-
-	512	Co	mputer Software		_			_			-
	615	Ex	mputer 30th pendable Equipment spendable Computer Equipment			1					-+
-	61			dicals		_			_		
F	64			er unit)		+			-		
	64	2 B	ooks (other than textbooks) and resolved ooks (other than textbooks) and resolved ourchase of Equipment (over \$5,000 per ourchase of Comput	ers		+					
		30 F	Purchase of Equipment (over \$5,000 pour chase of Equipment (over \$5,000 pour chase of Comput Purchase of Comput (Registration)		_	-+			+		
	_	34			_	-+		\$0	.00	_	\$0.0
L	8	10	Lohi Cot	des 400-80	00)	$\longrightarrow$					70.0
F	_		Total QBE/FTE Expenditures (Obj Cod Total Perkins IV Expenditures (Obj Cod	odes 100-	300	1					-
			Total Perkins IV Expenditures (Object	ent Alloca	tion	1					\$0.
			Total Perkins IV Expenditures (US) 5- FY14 Perkins IV Program Improvements	dituras							
			FY14 Perkins IV Allocation Less Expe	enditures	_		D.		~	-	-
1			FY14 Perkins		0						

FY2014 QBE Comparison Report will be uploaded to the attachment tab after July 31 in the Consolidated Application. Name the chart with the title (FY14QBE-Perkins Chart).

Dr. John D. Barge, State School Superintendent "Making Education Work for All Georgians" www.gadoe.org

## CRE (Construction Related Equipment) Grant Update Information

## CAREER, TECHNICAL AND AGRICULTURAL EDUCATION

#### Construction Related Equipment Grant (CRE) Guidance

Georgia Department of Education Career, Technical and Agricultural Education 1752 Twin Towers East Atlanta, Georgia 30334







## REQUIRED INVENTORY FOR CRE EQUIPMENT BOND GRANT

If you received a CRE Grant in FY2014, you must upload your property inventory to the attachment tab in your FY2015 Consolidated Application!

### Mandatory Equipment Quote Pre-Review Process

If you are anticipating the receipt of FY15 (July 2014-June 2015) CRE Grant funding, DO NOT begin the quote submission prereview process before June 1, 2014.

Even if reviewed, NO purchases should be made until system Superintendents have been notified of funding approval by the DOE.

### FY15 Mandatory Equipment Quote Pre-Review Process Cont'd

Submit PDF copies of quotes for review that are program specific to <a href="mailto:lplan@doe.k12.ga.us">lplan@doe.k12.ga.us</a>. The subject line of your email should always follow this format:

FY15 CRE Pre-Review Request - *Your* System – *Program* Lab

Please follow CRE Guidance posted on the DOE website for details about items that can or cannot be considered as CRE purchases.

Protocol for returning FY14 (July 1, 2013 -June 30, 2014) CRE funds that will not be spent.

## The system superintendent should notify the GaDOE by email via

lplan@doe.k12.ga.us

Detailing the system, facility(s), program(s), amount of funding to be released by program area, and a rationale explaining why funds were not used.

## Training Mandatory Training Event for All CTAE Directors of Systems Receiving FY15 Funding

Save the Date

FY15 CRE Grant Recipients

(please bring your Con-App Fiscal Agent also, if possible)

GACTE Pre-Conference event Sunday, July 13, 2014

11:30-2:00 - Waverly Hotel

### CRE/Federal Grants Management Inventory Worksheet

#### APPENDIX B

(NAME OF SCHOOL SYSTEM) INVENTORY MANAGEMENT RECORD										
	Career, Technical and Agricultural Education									
			Georgia Dep	artment of Ed	ducation					
Date Purchased	Description of the Equipment	Serial Number or Equipment ID Number	Source of Equipment (Vendor)	Cost of Equipment	Fund Source	Percent Federal Funds	Location of Equipment	Condition of Equipment	Disposal Date	Disposal Sale Price
							-			
							<del>                                     </del>			

Copy of Inventory-Management-Record-form Appendix B

Page 1 of 1

3/9/2014



## FY2014 Budget Status



## FY2014 Unencumbered Funds as of February 26, 2014

#### Career, Technical and Agricultural Education Grant Status

FY2014 (July 1, 2013 - June 30, 2014) as of February 26, 2014

System Number: 601 System Name: Appling County

Grant	Approved Budget FY2014	Funds Requisitioned as of February 26, 2014	Balance of Funds Remaining in GAORS as of February 26, 2014	% of Funds Requisitioned as of February 26, 2014	Grant Status in GAORS
Career, Technical, and Agriculture - CTE Apprenticeship	\$19,176	\$19,176	June 30, 20	14.100.00%	Open
CTAE - Ag Extended Day	\$11,509	\$9,240 b	y Jur \$2,269	80.28%	Open
CTAE - Ag Extended Year	\$12,115	all turing	-	100.00%	Open
CTAE - Ag Extended Day  CTAE - Ag Extended Pear  CTAE - Ag Young Farmer  CTAE - Ag Youth Day Section CTAE - Ag Youth Day Section CTAE - Area Teachers Program	UCANNOS	\$66,062	-	100.00%	Open
CTAE - Ag Youth Che Co					
CTAE - Area Teachers Program					
CTAE - CTE Extended Day	\$27,271	\$26,453	\$818	97.00%	Open
CTAE - CTE Extended Year	\$2,293	\$1,456	\$837	63.51%	Open
CTAE - CTE FCCLA					

## INFORMATION TO SHARE WITH YOUR BOOKKEEPER

- Check any grant for which you were awarded funds, but does not show an "open" status. Go to the consolidated application and check the data and budget sides for final sign-offs. Complete sign-offs where needed.
- All grants with an open status you need to check with your bookkeeper to make sure funds are being drawn down.

#### FY2015 PERKINS DRAFT Allocation



State or Other Area		2012 Actual	2013 Eastwate	2014 Estimate	Amount Change FY 2013 and 2014	Percent Change FY 2013 and 2014
Alabama		19,175,068	19,175,065	19,175,065	0	0.0%
Alaska		4,214,921	4.214.921	4.214,921	0	0.0%
Arizona		24,305,238	22,469,217	24,934,607	2,475,390	11.0%
Advantess		11,421,680	11,403,795	11,403,795	0	0.0%
California	A	123,513,548	113,295,476	122,943,598	9,648,122	8.5%
Colorado		15,419,857	14,273,168	15,944,320	1,671,152	11.7%
Connecticut		9,403,428	8,596,623	9,466,507	869,884	10.1%
Delaware		4,681,061	4,494,945	4,720,975	226,030	5.0%
District of Columbia		4,214,921	4,214,921	4,214,921	0	0.0%
Florida		61,373,632	56,063,464	61,726,876	5,683,412	10.1%
Georgia		37,580,242	34,407,329	38,240,445	3,833,116	11.1%
Hewell		5,523,624	5,235,475	5,496,906	261,431	5.0%
Ideho		394,890	5,999,521	6,376,981	377,460	6.3%
Ilinois		10,924,618	38,934,174	50	1,584,895	4.1%

Georgia's Estimate
of Federal Perkins
Funds FY2014 &
FY2015

State FY2015

\$38,244,045 increase of 11.1%



lipe dent corgians




# FY2015 PERKINS PROGRAM IMPROVEMENT CALCULATIONS Step #1 - State Allocation

February 13, 2014	DRAFT #1					F	Y 2014
	AND TECHNICAL EDUCATION (Perkins arl D Perkins Act of 2006 - Allocations based on le					e 30, 2015	)
Budget Summary for Program Year (P	Y) 2014-2015 (FY 2015)						
		STATE I	105 .15	FEDERAL	FUNDS	NONFEDER	RAL FUNDS
FUNDING CATEGORIES	Perkins IV Within State Allocation Formula	Federal	Non-Tederal	Secondary	Post Secondary	Secondary	Post Secondary
BASIC GRANT - Title I							
STATE ADMINISTRATION	5% Maximum	1. 3,022	1,912,022	956,011	956,011	956,011	956,011
STATE LEADERSHIP	10% Maximum (1 % of Cons lide ed Funds	3,824,045		1,931,143	1,892,903		
Leadership Activities		3,725,805		1,862,903	1,862,903		
Non-Traditional Employment	60,000 Minimum - 1. 000 M mum	60,000		30,000	30,000		
State Institutions /1	1% Max. (0.1% of Ba	38,240		38,240			
LOCAL PROGRAMS	85% Minimum	32,504,378		16,252,189	16,252,189		
75% Allocation	75% Minimum	29,253,940		14,626,969			
Reserve Allocation	10% Maximum of Local Programs Funds	3,250,438		1,625,219	1,625,218		
	To to this minute of Ecolar trog and to	0,200,100		1,020,210	1,020,210		
Consolidated Basic Grant Title I Total	100%	38,240,445	1,912,022	19,139,343	19,101,103	956,011	956,011
	Basic Grant before Consolidation with Tech Prep	38,240,445				=======	
Tech Prep - Title II	(100% Consolidated with Title 1 Basic Grant)	30,240,443					
reciti tep - tide ii	(100% Consolidated with Title 1 Dasic Grant)						
/1 Allocated to Georgia Department of	Juvenile Justice, Department of Corrections, and St	ate Schools in	accordance wit	h [Section 112	(a) (2) (A)] of	the Perkins I	V legislation.
		Required					
Signature Projects FY 2015		Minimum		Total Funds			
		Сар		Allocated			



## PERKINS ALLOCATION USING FY2012 SAIPE DATA Step #2



## COMBINED SAIPE POPULATIONS Step #3

February 1	4, 2014	SAIPE	Estimate	s for Georgia School D	istricts, 2012 a	s of Febru	ary 14, 2014	DRAFT FOR PLANNING ONLY						
		FIP S state code (00					Estimated Number of Relevant Children 5 to 17 Years old in				Estimated number of relevant children 5		Combined	Combined Total - Estimated number of relevant
*		for U.S. record)	District		Estimated	Relevant	Poverty who are Related to	Districts	Total	Relevant	to 17 years old in	Combined	Total - Relevant	children 5
mag.s		lecoluj	ID		Total	Population	the	to	populato		poverty -	Total	population	to 17 years old in
-	County		number	District name	Population		Householder	Combine		Added	Added	Population		poverty
														, paratraj
601	Appling	13	00060	Appling County School Distri	ato	3346	1079					18,368	3,346	1,079
602	Atkinson	13	00090	Atkinson County School Dist	8284	716	635					8,284	1,716	635
603	Bacon	13	00120	Bacon County School Dist	11138	16						11,198	2,116	653
604	Baker	13	00150	Baker County School	3366		218					3,366	586	218
605	Baldwin	13	00180	Baldwin County School	ct 46367		2329					46,367	6,487	2,329
606	Banks	13	00210	Banks County School Dis	18316	3.	833				Ĭ	18,316	3,420	833
607	Barrow	13	00240	Bar ty School Dis	70169	13972	2743		1			70,169	13,972	2,743
608	Bartow	13	00290	Ban shool Distric	80838	157 33	3427		I			80,838	15,793	3,427
609	Brn Hill	13	00330	Ben Jouln Uplatri	17538	3247	1461					17,538	3,247	1,461
610	Berrien	13	3	Bern bunty 5 Strk	1 9041	3467	1128					19,041	3,467	1,128
611	Bibb			Bbb	156462	28233	10706					156,462	28,293	10,706
612	Bleckley	13	00	Bleck School Last	ict 12913	2227	619			Ĭ		12,913	2,227	619
613	Brantley	13		Brantile unty School Distr	lct 18587	3558	1043					18,587	3,559	1,043
614	sks	4		Brooks hty School Distric	15 403	2507	346			<u> </u>		15,403	2,507	946
			005	a County School District	32214	7 008	1033					2,214	7,008	1,033
10	Bu		00540	anoch County School Distri	t 72634	10478	3114						7.8	3,114
7	Burk	7	00570	Burke County School District	23125	4577	1354						4,577	1,954
	Butts	13	0600	Butts County School District	23524	3835	1074			SAIPE	Comb	ined	3,835	1,074
	Calhou	13	00630	Calhoun County School Distr	ict 6504	333	356			O/til L	COIIID	iiicu		356
62	Carr	13	00660	Camden County School Distr	lot 51 402	9320	1890				Data		9,320	1,890
621		13	00690	Candler County School Distri	ct 11117	2088	739		7		Dutu		2,088	799
622	arroll	13	00720	Carroll County School Distric	86334	16891	3909		17	_		-	. 10,891	3,909
623	Catoosa	13	00750	Catoosa County School Distr	tt 65 046	11 845	2321			1	-	-	11,845	2,321
624	Charlton	13	00780	Charlton County School Distr	ict 1 3295	1883	625					13,290	1,883	625
625	Chatham	13	00810	Chatham County School Dist	rict 276434	42380	12909					276,434	42,380	12,909
626	Chattahoo	13	00840	Chattahoo chee County Scho	ID 13037	939	256	FORT BENN	175 83	27 43	510	30,620	3,682	766
627	Chatooga	13	00870	Chattooga County School Di		3853	345					23,918	3,853	945
628	Cheroke	13	00900	Cherokee County School Dis	ind 221315	44252	5278					221,315	44,252	5,278
629	Clarke	13	00930	Clarke County School Distric	120266	14113	4438					120,266	14,119	4,498
630	Clay	13	00990	Clay County School District	3116	497	250	combined	with Rando	lph.				
631	Clayton	13	01 020	Clayton County School Distri		54215	20926					265,888	54,215	20,926
632	Clinch	13	01 050	Clinch County School District	6718	1 273	471	1				6,718	1,273	471
633	Cobb	13	01080	Cobb County School District	649314	1 20565	20976	· · · · · · · · · · · · · · · · · · ·				649,314	120,565	20,976
634	Coffee	13	01 110	Coffee County School Distric	43170	7 993	2820	· · · · · · · · · · · · · · · · · · ·				43,170	7,993	2,820
635	Colquit	13	01 140	Colquitt County School Distri	ct 46137	8895	3373					46,137	8,895	3,373
636	Columbia	13	01 170	Columbia County School Dis	trict 131627	26222	2728					131,627	26,222	2,728
637	Cook	13	01200	Cook County School District	16323	3333	1137	İ				16,923	3,333	1,137
638	Coweta	13	01230	Coweta County School Distri		257.42		İ	1			130.929	25.742	4.547
639	Crawford	13	01260	Crawford County School Dist		2140		1	1			12,600	2,140	576
640	Crisp	13	01290	Crisp County School District	23606	4366		İ	1			23,606	4,366	2,036
		13	01350	Dade County School District	16490	2573	509	<b></b>			å	16,490	2,579	509



FY2015 State Allocation PerkinsDraft#12-26-2014 2/26/20

### ALLOCATION CALCULATION FOR 30% AND 70% BASIC GRANT Step #4

EV2015 I	Perkins IV Allocation	to Eliaible	Recipiens	/ July 1 201/	L. lune 3	0 2015				Compared	o EV2014	
F120131	PEIKINS IV ANOCALIOI	i to Engible	Recipiens	(Suly 1, 2014	Г	mount to be /	vailable 7/1	/2014	14,626,969	Compared	0112014	
System #	System Name	Estimated Total Population	Estimated Relevant Population 5-17 Combined Systems)	Number of Relevant Children 5 to 17 Years old in Poverty who are Related to the	Combined Total Population	Combined Total - Relevant population age 5 - 17	30%	Total - Estimated number of relevant children 5 to 17 years old in	70%	FY2015 Total Perkins IV Sec. 131(a) Allocation- 75%	FY 2014 Total Perkins IV Sec.131(a) Allocation 75%	Change in Funding from FY2014
01	Appling CountySchool	18,368	3,346	1,079	18,368	3,348	8,060	1,079	24.048	32,108	28,505	3,603
02	Atkinson County Scho	8.284	1,718	635	8.284	1.716	4,134	635	14,152	18.286	19.226	(940)
03	Bacon CountySchool	11,198	2,116	653	11,198	2,116	5,097	653	14,554	19,651	18,234	1,417
04	Baker County School D	3.366	588	218	3,386	-388	1,412	218	4,859	8,271	5,636	635
05	Baldwin CountySchoo	48,387	6,487	2,329	46,367	6,487	15,627	2,329	51,907	67,534	58,259	9,275
06	Banks County School I	18,316	3,420	833	18,346	3/420	8,239	833	18,565	28,804	25,395	1,409
07	Barrow County School	70,169	13,972	2.743	/0.189	/13.972	33,658	2,743	61,134	94,792	98,158	(1,386)
08	Bartow County/School	80,838	15,793	3,427	80,838	15,793	38,045	3,427	76,379	114,424	114,482	(58)
09	Ben Hill CountySchoo	17,538	3,247	1,48/1	17.5	3.247	7,822	1,481	32,582	40.384	34,705	5,879
10	Berrien CountySchool	19.041	3.487	1/128	1	3.487	8.352	1.128	25.140	33.492	30.848	2.644
11	Bibb CountySchool Di	156,482	28,293	10,708	4	28,293	68,157	10,708	238,608	308,765	248,844	57,921
12	BleckleyCountySchoo	12,913	2,227		12	2,227	5,365	619	13,796	19,161	16,583	2,578
13	Brantley County School	18,587	3,559	1	18.58	3,559	8.574	1,043	23,246	31,820	28,717	3,103
314	Brooks County School	15,403	2,507	948	15.408	2,507	6.039	9.48	21.084	27.123	28,659	(1,538)
315	Bryan County School D	32,214	7,008	1.02*	32.214	3.008	16,882	1.033	23,023	39,905	39,275	630
316	Bulloch County School	72,694	10,478		72.694	10.478	25 241	3,114	79.403	94,644	84,487	10.157
317	Burke County/School [	23,125	4,577	554	23,125	4.577	11.028	954	_ 43.549	54,575	49,896	4,679
18	Butts County School D	23,524	25	74	23,524	3.835	9.238	181	ON 23.937	33.175	30,166	3.009
319	Calhoun CountySchoo	6,504			6.504	93.9	2.262	///oca	7.934	10.198	9,651	545
20	Camden CountyScho	51,402	9,2	10.0	51,402	9.320	Total	16 30	- 00fa123	64,575	57,574	7.001
21	Candler County?	11,117		799	11,117	2,088	EOI	1912	70 17,808	22,838	20,325	2,513
22	Carroll Courses	8,934	d,891	3,909	86,934	16,891	40,690	nt Plu	87,121	127,811	109,673	18,138
23	Catoosa Co School	35,046	1.845	8.321	65.048	11,845	AMOL	1954 1110¢ati 1815130° 1815130° 1815130° 2321	51.729	80.263	72.138	8.127
24	Charlton Cou	95	1,883	625.	13,295	1,883	4,538	625	13,980	18,466	16,693	1,773
25	Sount	276	42,380	12,909	278,434	42,380	102,093	12,909	287/707	389,800	386,451	3,349
26	Chatta ee Cu	30,620	3,682	766	48,203	0,425	15,478	1,276	28,439	43,917	22,047	21,870
27	Chattoog: ntyS	23,918	3,853	945	23,918	3,853	9,282	945	V21,082	30,344	27,515	2,829
28	Cherokee ty Scho	221,315	44,252	5,278	221,315	44,252	106,602	5,278	117,633	224,235	201,210	23,025
29	Clarke Cou	120,266	14,119	4,498	120,266	14,119	34,012	4,498	100,249	134,261	125,531	8,730
30	v Cr. school Di	3,116	497	250			-		-	-	-	-
31	JountySchool	265,888	54,215	20,926	265,888	54,215	130,603	20,928	466,385	596,988	486,091	110,897
32	C. an CountySchool	6,718	1,273	471	6,718	1,273	3,067	471	10,497	13,564	12,186	1,378
33	Cobb County/School D	649,314	120,585	20,976	649,314	120,565	290,439	20,976	467,500	757,939	655,411	102,529
34	Coffee County School	43,170	7,993	2,820	43,170	7,993	19,255	2,820	62,850	82,105	81,944	161
35	Colquitt County Schoo	46,137	8,895	3,373	46,137	8,895	21,428	3,373	75,175	96,603	84,261	12,342
36	Columbia County Scho	131,627	26,222	2,728	131,627	26,222	63,168	2,728	60,800	123,968	109,472	14,498

#### PERKINS ALLOCATIONS PROGRAM IMPROVEMENT & PROFESSIONAL DEVELOPMENT Step #5

	FY2015 PERKINS IV ALLOCATIONS DRAFT											
Careera	nd Technical Educ	ation - Perki							D.		FY 2015 Estima	tes Compared
February 1			m Perkins Grant				Sec.131(c) and		14,464,756		to FY 204	
System Number	System Name	FY015 CTE Perkins IV Grant - Program Improvement (LUA Program Code 3-315)	FY20115 CTE Perkins IV - Professional Development CTAERN - (LUA Program Code 3-316)	FY 2015 CTE Perkins IV - Education Career Partnership A llocation (LUA Program Code 3-319)		FY2015 CTE - Perkins W Reserve Allocation	FY2015 Total Allocation and Basis for Under 15,000 Consortium Requirement Calculation	Under 15,000 Consortium Allocation Amount	FY2015 Total Perkins IV - Sec.131(a) Allocations		FY 2014 Program Improvement	Difference FY2014 Program Improvement
			2422	-		<u> </u>	14,484,756					
601	Appling County	29,008	3,100	-			32,108	-	32,108		28,505	3,603
602	Atkinson County	16,520	1,768	-			18,286	-	18,286		19,226	-940
603	Bacon County	17,753	1,898	-			19,651		19,651		18,234 5,838	1,417
604	В	5,665	606	-			6,271	6,271	6,271		5 h30	635
605		61,013	6,521	-			67,534	-	67,534			9,275
606		24,216	2,588	-			26,804	-	26,804		<i>y</i>	1,4,9
607	Total Basic	85,639	9,153	-			94,792	-	94,792			-1,366
60	D	103,375	11,049	-			114,424	-	114,424			-58
60	Program	36,484	3,900	-			40,384	-	40,384			5,679
61	Improvement	30,258	3,234	-			33,492	-	33,492		Total Perki	
61		277,143	29,622	-			306,765	-	306,765		IV SAIPE	57,921
61.	Grant	17,311	1,850	-			19,161	-	19,161		IV SAIPE	2,578
613		28,747	3,073	-			31,820	-	31,820		Allocation	3,103
614		24,504	2,619	-			27,123	-	27,123		Allocation	-1,536
615		36,052	3,853	-			39,905	-	39,905			630
616	Bultooy	85,505	9,139	-			94,644	-	94,644	/ 🛝		10,157
617	Burke County	49,305	5,270				54,575	-	54,575	/		4,679
618	Butts County	29,971	3,204			LEA	33,175	-	33,175			3,009
619	Calhoun County	9,211	985		0.2	essional	10,196	10,196	10,196	<b>//</b>		545
620	Camden County	58,339	6,236		OI	essionai	64,575	-	64,575	<b>/</b>	57,574	7,001
621	Candler County	20,633	2,205	D <sub>4</sub>	ave	lopment	22,838	-	22,835		20,325	2,513
622	Carroll County	115,469	12,342				127,811	-	127,811		109,673	18,138
623	Catoosa County	72,512	7,751		ΔIIc	ocation	80,263	-	80,263		72,138	8,127
624	Charlton County	16,683	1,783				18,466	-	18,466		16,693	1,773
625	Chatham County	352,159	37,641				389,800	-	389,800		386,451	3,349
626	Chattah oochee County	39,676	4,241				43,917	•	43,917		22,047	21,870
627	Chattooga County	27,414	2,930				30,344		20.044		27,515	2,829
628	Cherokee County	202,582	21,653		. "		224,235		224,230		201,210	23,025
629	Clarke County	121,296	12,900	-			134,26		134,261		125,531	8,730
630	Clay County**	-	-	-					-		-	0
631	Clayton County	539,340	57,648	-			596,		555,988		486,091	110,897
632	Clinch County	12,254	1,310	-			13	3,564	13,564		12,186	1,378
633	Cobb County	684,749	73,190				757 .9		757,939		655,411	102,529
634	Coffee County	74,177	7,928				82,705		82,105		81,944	161
635	Colquitt County	87,275	9,328	-			96,603	-	96,603		84,261	12,342
636	Columbia County	111,997	11,971	-			123,968	-	123,968		109,472	14,496
637	Cook County	30,148	3,222	-			33,370	-	33,370		31,902	1,468
638	Coweta County	147,579	15,774	-			163,353	-	163,353		147,501	15,852

## Why has your funding increased or decreased from FY2014?

					C	OMPARI	SON	SAI	IPE D	DATA	FROM FY2011	- FY 2012						
																	INCREASE OF	
		FY2012 D	ATA USED FOR FY2015	FUNDING	FORMULA				FY2	2011 DA	ATA USED FOR FY20	14 FUNDI	NG FORM	ULA			TO SAIPE DAT	Α
					TOTAL	TOTAL RELEVANT POP 5-17							TOTAL	TOTAL RELEVANT POP 5-17			VARIANCE TOTAL RELEVANT	TOTAL RELEVANT POP 5-17 IN
				TOTAL	RELEVANT	IN			со			TOTAL	RELEVANT	IN		VARIANCE	POP 5-17	POVERTY
ST	COIDE	SYS#	DISTRICT	POP	POP 5-17	POVERTY		ST	DE	SYS#	DISTRICT	POP	POP 5-17	POVERTY		TOTAL POP	VARIANCE	VARIANCE
GA	13	00060	Appling County School	18368	3346	1079	G	Α	13 (	00060	Appling County Sch	18420	3369	1013		-52	-23	66
GA	13	00090	Atkinson County Schoo	8284	1716	635	G	Α	13 (	00090	Atkinson County S	8413	1739	739		-129	-23	-104
GA	13	00120			372	20967				00120	Atlanta City School	432955	55895	21876		12286	977	-909
GA	13	00150			16	653	G	$\rightarrow$		00150	Bacon County Scho	11203	2069	657		-5	47	-4
GA	13	00180			86	218				00180	Baker County Scho	3085	573	210		281	13	8
GA	13	00210	FY2012 SAIP	EDATA	87	2329	·····			00210	Baldwin County Sc	44417	6430	2118		1950		211
GA	13	00240	F 12012 SAIPI	EDAIA		833	<u>-</u>	_		00240	Banks County Scho	18251	3456	855	ļ	65		-22
GA	13	00290			72	2743		_		00290	Barrow County Sch	69912	13962	3146	ļ	257	10	-403
GA	13	00330			93	3427	·····	_	_	00330	Bartow County Sch	80645	15833	3828	ļ	193	-40	-401
GA	13	00360			47	1461	·····	_	_	00360	Ben Hill County Sc	17673	3215	1326		-135	32	135
GA	13	00390	Bibb County Scho D	157	J467	1128 10706	<b>.</b>	_		00390	Berrien County Sch	19372	3572	1104 8935	ļ	-331	-105	24
GA			,	1	28293		·····-				Bibb County Schoo	56433				29	A-242	1771
GA	13 13	00440	Bleckley County School	7913	2227	1043	ļ <u> </u>			00440	Bleckley County Sc	13290 18367	2212 3562	563 1003		-377	15	56
GA	13	00480	Brantley County School	18. 77	1271		·····-	$\rightarrow$	$\rightarrow$	00480	Brantley County Sc		1274	389	ļ	220		40
GA GA	13	00510	Bremen City School is Brooks County School	6148 15403	2507	946		$\rightarrow$	$\rightarrow$	00510	Bremen City School Brooks County Sch	619 158	2685	1092	ļ	-51 -486	-3 -176	-23 -146
GA	13	00570	Bryan County School I	32214	008	1033		$\rightarrow$	_	00570	Bryan County Scho	31 7	68	1167		837	176	-134
GA	13	00500	Buford City School Dist	12696	2451	672		_		00570	Bu ford City School	1 43	×23		······	253	28	-183
GA	13	00630	Bulloch County School	72694	10478	3114	I	_		00630	Bulloch County Sci	7 881	10268	2973	<del>-</del>	-187	210	141
GA	13	00660	Burke County School D	23125	4577	1954		$\rightarrow$		00660	Burke County Sch		4722	1896		-379	-145	58
GA	13	00690	Butts County School Di	23524	3835	1074		$\rightarrow$	$\overline{}$	00690	Butts County Sch	م 04	3805	1047		20		27
GA	13	00720	Calhoun City School Dis	5753	2978	794		$\rightarrow$	_		Calhoun City Scho	15717	2976	912	·····	,	- 25	
GA	13	00750	Cal houn County School	5 24	939	356	G	Α					949	363				
GA	13	00780	Camden County School	02	9320	1890		Α					9352	1780			INCRE	ASE
GA	13	00810	Candler County School	11117	2088	799	G	Α					2089	755			OF	2
GA	13	00840	Carroll County School D	86934	16891	3909		Α					16807	3496				•
GA	13	00870	Carrollton City School D	24601	3365	1112	G	Α	ŀ	FY201	11 SAIPE DAT	Α	3348	1155			DECR	EASE
GA	13	00900	Cartersville City School	19823	3624	893		Α					3 6 3 3	976	ľ			
GA	13	00930	Catoosa County School	65046	11845	2321		Α					11854	2216	Ì	516	-9	105
GA	13	00990	Charlton County Schoo	13295	1883	625		Α					1870	604		-127	13	21
GA	13	01020	Chatham County School	276434	42380	12909		Α					42159	14101	l	4890	221	-1192
GA	13	01050	Chattaho och ee Co unt y	13037	939	256	G	Α	13 (	01050	Chattahooch ee Co	11749	855	194		1288	84	62
GA	13	01080	Chattooga County Scho	23918	3853	945	G	Α	13 (	01080	Chatto oga County	23929	3806	920		-11	47	25
GA	13	01110	Cherokee County Schoo	221315	44252	5278	G	Α	13 (	01110	Cherokee County 5	218286	43 682	5072		3029	570	206
GA	13	01140	Chickamauga City Scho	3053	620	112				01140	Chickamauga City:	3087	622	92		-34	-2	20
GA	13	01170	Clarke County School D	120266	14119	4498	·····			01170	Clarke County Scho	117344	13306	4621		2922	813	-123
GA	13	01200	Clay County School Dist	3116	497	250	G	Α	13	01200	Clay County Schoo	3111	506	244		5	-9	6

### BUDGET DESCRIPTIONS

		Budget Descriptions	
Function and Object Code	Chart of Account Description	Vague Description (NOT APPROVABLE)	Specific and Detailed Description (APPROVABLE)
1000-113	Substitute	Substitutes for CTAE Department	Substitutes for 15 CTAE teachers to attend CTSO events
2210-113	Substitute	Substitutes for CTAE teachers	Substitutes for five CTAE teachers to attend professional development
1000-580	Travel - Employees	CTAE staff travel with students	Travel for 12 CTSO advisors with students
2210-580	Travel - Employees	CTAE staff travel	Travel for five CTAE teachers to attend professional development
2230-580	Travel - Employees	Travel expenses	Travel for CTAE Director to attend drive-ins and update meetings
1000-610	Supplies	Supplies for program improvement	Instructional supplies for FACS, Healthcare Science and Construction
2230-610	Supplies	Basic supplies	Office supplies for CTAE Director
1000-611	Supplies - Technology Related	Technology supplies	Technology supplies (flash drives, printer cartridges and toner) for three CTAE programs at two high schools
2230-611	Supplies - Technology Related	Technology supplies	Technology supplies for CTAE Director
1000-612	Computer Software	Computer software for CTAE programs	Adobe Creative Suites software update for Graphic Arts at WHS
2230-612	Computer Software	Computer software	Microsoft Office for CTAE Director's laptop
1000-615	Expendable Equipment	Expendable equipment for CTAE labs.	Upgrade A/V Technology and Film lab equipment at Campbell HS and Sprayberry HS
1000-616	Expendable Computer Equipment	Computer upgrade at a high school	10 computers to upgrade Drafting Lab at LHS
2230-616	Expendable Computer Equipment	Equipment for Administration	Printer for CTAE Director's office



### BUDGET DESCRIPTIONS

	Budget Descriptions									
Function and Object Code	Chart of Account Description	Vague Description (NOT APPROVABLE)	Specific and Detailed Description (APPROVABLE)							
1000-642	Books (Other than Textbooks) and Periodicals	Supplemental resources	Poultry Science Manual, 6 <sup>th</sup> edition for Ag Science							
2210-642	Books (Other than Textbooks) and Periodicals	Supplemental resources	Common core literacy resources							
1000-730	Purchase of Equipment (Cost of \$5,000 or More per Unit)	Major equipment for the CTAE labs	Laser engraver for Engineering 1ab at LCHS							
1000-734	Purchase or Lease-Purchase of Computers (Cost of \$5,000 or More per Unit)	Major computer equipment for the CTAE labs	Two plotters for Engineering labs (LHHS and MHS)							
1000-810	Dues and Fees	Registration fees	CTSO conference registration fees for 15 CTAE teachers							
2210-810	Dues and Fees	Dues, fees and registration costs	Registration for 14 CTAE teachers to attend professional development sponsored by CTAERN							



Request for Proposal

For

Carl D. Perkins

### **PERKINSplus**

REMINDER-Due Date April 4, 2014 at

February 6, 2014

Deadline: April 4, 2014 5:00 p.m.

Georgia Department of Education Dr. John D. Barge, State School Superintendent Division of Career, Technical and Agricultural Education 1752 Twin Towers East Atlanta, GA 30334



Dr. John D. B "Making Education Work for All Georgians" www.gadoe.org

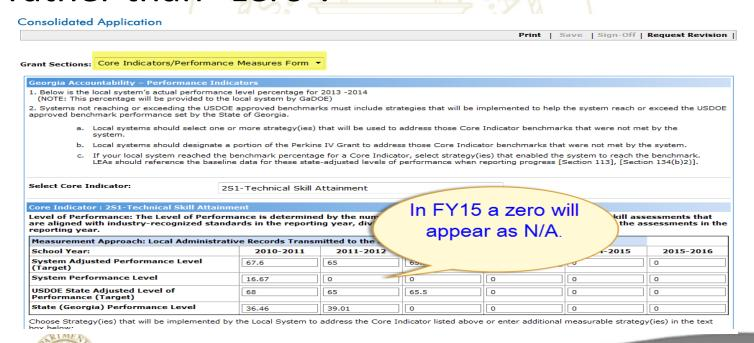
### Perkinsplus Grant (cont'd)

- FY2015 The Reserve funds will be allocated for the activities outlined in the PERKINSplus application Options 1-4. Application is located at: http://www.gadoe.org/Curriculum-Instruction-and-Assessment/CTAE/Pages/Local-Plan-Application-and-Online-Forms.aspx
- The Reserve Formula is based on "Rural Areas", areas with "High Percentage CTE Enrollment" and areas with "High Enrollment of CTE students."
- FY2015 LEA's meeting these criteria will be funded first in Round #1. All other LEA's will be funded in Round #2.
- LEA's in each group may only submit one application for funding consideration.

## CONSOLIDATED APPLICATION UPDATES

## Con App FY15 Changes Program Improvement Grant

 Core Indicators/Performance Measures form: System Performance Level will show "N/A" rather than "zero".

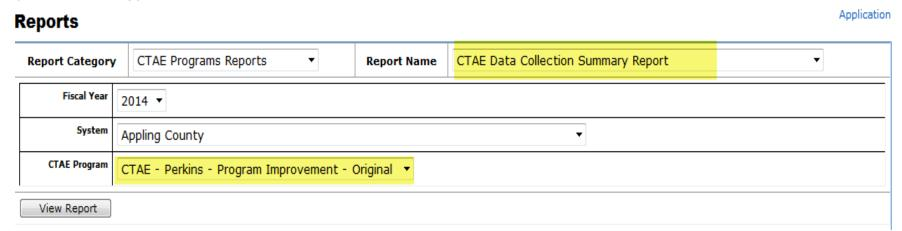


## Con App FY15 Changes Program Improvement Grant

CTAE Data Collection Summary Report:

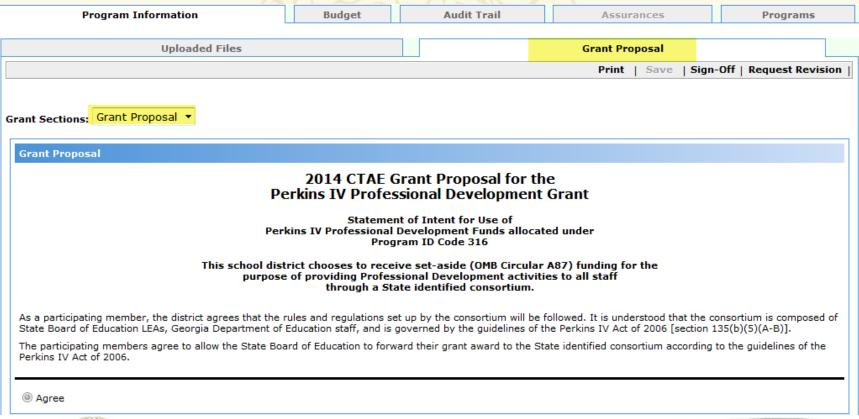
Report for Program Improvement grant will mirror the Program Improvement forms.

Consolidated Application



### Con App FY15 Changes Perkins Professional Development - 670

Grant Proposal tab added



## Con App FY15 Changes Ag/Vocational Construction Bond Grants

Construction-Related Equipment Request form:

"Program Concentration" field will change to "Program Cluster" field.

Facility Code (Issued	l plan for this la	ıb(program) was aı	pproved by Facilities :	Services:					
Facility Code (Issued	by DOE Facilitie		oproved by Facilities :	Services:					
Facility Status:		es Services):							
	Building Numbe								
Enter current School I	Building Numbe		acility Status:						
Enter current School I	Building Numbe								
		Enter current School Building Number where lab is located:							
Lab Name:								-	
Lab Status:						-			
Constr. Approval Date	e Anticipated Permit	Occupancy Archite	ctural Plan Approved by Fac. Srys.	Facility Code I		Facility Status	Facilities School Bldg. No.	Lab Name	Lab Status
Dy Local BOL	rennic	Date	by rac. sivs.	DUL I ac. s	SIVS.	Status	blug. No.	Name	Status
			PROGRAM/COURSE	INFORMATION					
acility Information:	"Pre	aram Cone	entration" v	rill .					
Program Concentratio	va.	_							
	cha	nge to "Pro	gram Cluste	r".					
Projected Date Instru	ction will begin								
Fiscal Year Program p		T J							
riscai fear Program p	projected to be	industry Certified:							
Requested Funding Ar	nount:								
Facilities School Bldg. No. N	Lab Lab	Program Concentration	Projected Date Ins			ar Prograi		quested Amoi	

## Con App FY15 Changes

Data Collection Forms:

Sign-off and Request Revision buttons are enabled for only the <u>original</u> grant.

Program Information	Budget Audit Trail	Assurances	Programs
Uploaded Files		Grant Proposal	
	Sign-Off and Request Revision buttons	Print   Save   Sign-	-Off   Request Revision
	are disabled for amendments.		
Grant Sections: Overview	0		

Georgia Department of Education

Career, Technical and Agricultural Education

FY2015 Budget Guidance for Expending CTAE Grant Funds

July 1, 2014 - June 30, 2015



## Georgia Department of Education

Career, Technical and Agricultural Education

## Guidelines for Use of Perkins IV Funds

(Includes Required and Permissive Uses of Perkins IV Funds) Revised February 20, 2014



Dr. John D. Barge, State Superintendent "Making Education Work for All Georgians" www.gadoe.org

## Professional Development Allowable Expense

 Registration for a state or national conference affiliated with a program area should be paid at the member rate.

Revision page 12

#### FY2015 Budget CAPS

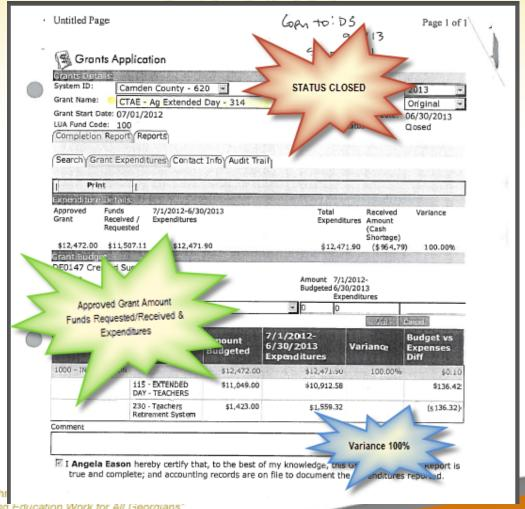
	PR	OGRAM IMPROVEMEN	T GRANT	
	В	UDGET CAPS FOR FISCAL Y	EAR 2015	
Function Code	What function code should be used to budget funds?	O bject Code	Description	CAP Percentage of Program Improvement Award
1000 or 2210	1000 - Used when expenses are directly related to student instruction 2210 - Used when expenses are directly related to instructional staff (planning, developing, evaluating, etc.)	610, 611, & 642	Supplies (610), Technology Supplies (611), & Supplemental Materials (642)	Less than or equal to 10%
1000 or 2210	1000 - Used when equipment and software are directly related to student instruction 2210 - Used when equipment and software are predominantly used by the instructor	612, 615, 616, 730, & 734	Software (612), Expenda ble Equipment (615) Expenda ble Computer Equipment (616) Equipment (730), Computer Equipment (734)	Less than or equal to 70%
1000 or 2210	1000 - Used when expenses are directly related to student instruction 2210 - Used when expenses are directly related to instructional staff (planning, developing, evaluating, etc.)	Other Categories: 100, 300, 400, 500, & 800	Examples: Substitutes (113), Prof Services (300), Rental/Maintenance (432), Travel (580), Dues/Fees (810)	15% or Greater*  *(This category will be greater if the system spends less than the CAPPED amount in 610, 611, & 642, 612-616, 730-734; and for admin 100-800)
2230, 2300 or 2400	2230 - Expenditures for CTAE director 2300 - Expenditures for indirect costs & audit fees 2400 - Expenditures for CTAE supervisor	100, 200, 300, 400, 500, 600, 700, & 800	Administrative Expenses (Federal Requirement)	Less than or equal to 5%
		I		Total: 100%

NO changes for Fy2015

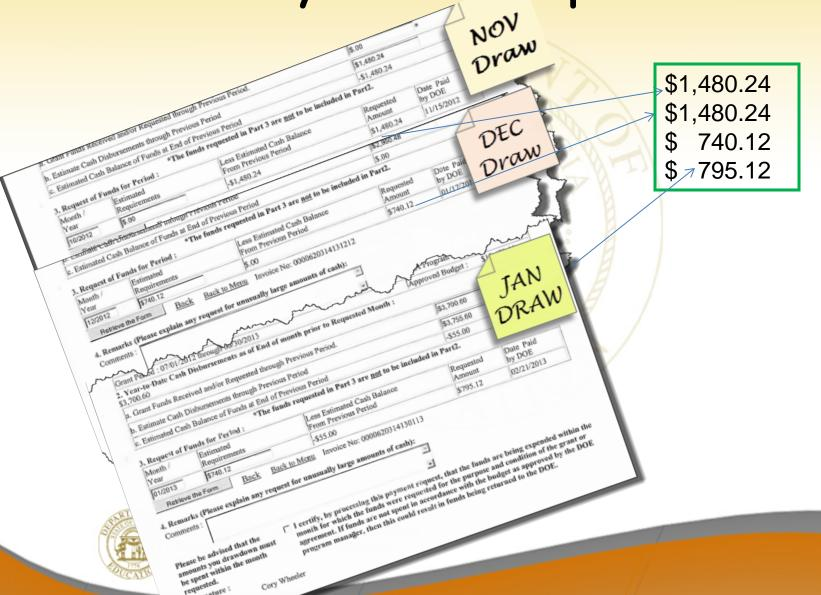
Dr. John D. Barge, State School Superintendent Making Education for all Georgians



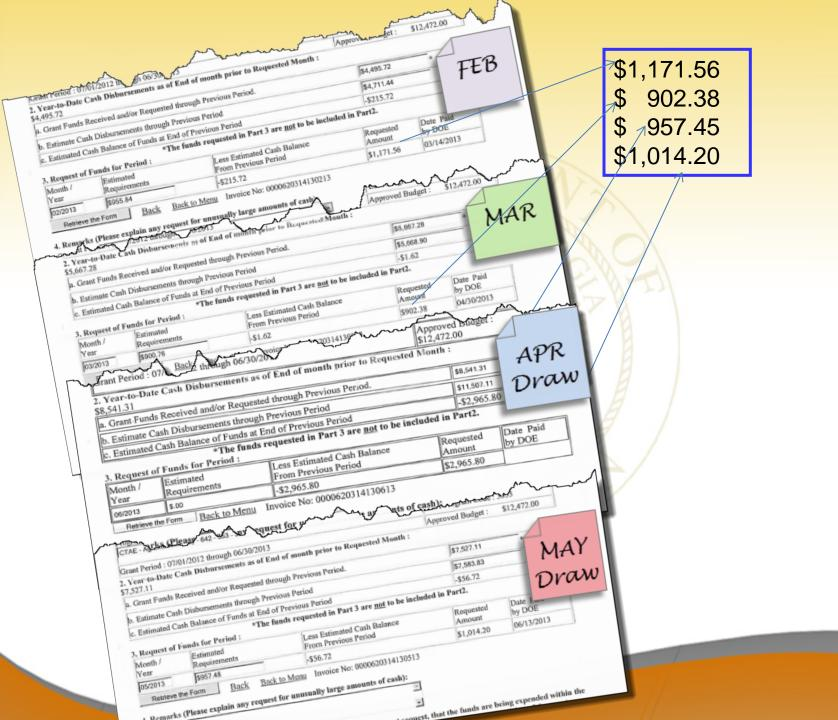
## COMPLETION REPORTS CLOSED STATUS

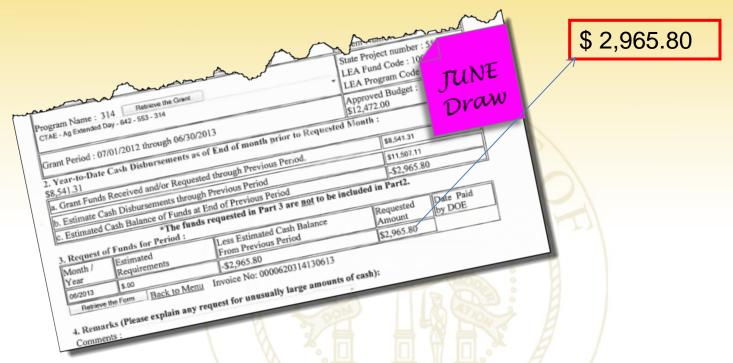


### Monthly Drawn Downs Coordinated with your Book beeper



requested. Simestare "





Amount Budgeted	Expenditures	Amount Received
\$12,472	\$12,472	\$12,471.90
	Variance Budget vs Expenses	100% \$.10



## All CTE Grants (Data Side) must be signed-off on May 15, 2014, 5:00pm

- Program Improvement
- Professional Development
- Perkinsplus
- CTE Extended Day
- CTE Extended Year
- CTE Apprenticeship
- CTE Industry Certification

- CTAE Supervision
- CTAE High Schools That Works
- CTE State Institution
- Agricultural Education
   Construction Related
   Equipment
- Vocational Construction
   Related Equipment

# All Agricultural Education Grants (Data Side) must be signed off by May 15, 2013, 5:00 pm

- Agricultural Education
   Extended Day
- Agricultural Education
   Extended Year
- Agricultural Education
   Young Farmer

- Agricultural Education
   Area Teacher Grant\*
- Agricultural Education
   Leadership Grant \*
- Agricultural Education
   Youth Camps \*
- \* Only apply If your system has been designated to receive this grant

### FY2015 State Grants



### STATE GRANTS AVAILABLE

Program ID 519 – CTAE Supervision Grant

Program ID 526 – CTE Extended Year Grant

Program ID 540 – CTE Apprenticeship Grant

Program ID 550 – Industry Certification Grant

Program ID 554 – CTE Extended Day Grant

Program ID 521 – Agricultural Education Young Farmer

Program ID 522 – Agricultural Education Area Teacher Grant

Program ID 523 – Agricultural Education Youth Camps Grant

Program ID 529 – Agricultural Education Extended Year Grant

Program ID 553 – Agricultural Education Extended Day Grant

Program ID 532 – Vocational Construction Related Equipment Grant

Program ID 562 – Agricultural Education Construction Related Equipment Grant



### Core Indicator Data





#### Core Indicator Data By System

#### SYSTEM/STATE PERFORMANCE TARGETS AND ACTUALS FY2010 FY2011 FY2012 FY2013

Perkins Core Indicator	System Target 09-10		Target Met or NotMet 09-10	State Target 09-10	State Actual 09-10	System Target 10-11	System Actual 10-11	Target Met or NotMet 10-11	State Target 10-11	State Actual 10-11	System Target 11-12	_	Target Metor NotMet 11-12	State Target 11-12	Actual	System Target 12-13	State Target 12-13
<b>1S1</b>	80.16	83.64	М	88	89.12	82.14	88.51	М	91	88.28	85.72	85.71	М	88.7	93.45	86.52	92
<b>1S2</b>	60.05	61.45	М	73	72.46	63.83	60.23	М	79	68.32	60.8	78.15	М	8.09	89.08	64.99	76
<b>2S1</b>	64	N/A		64	61.59	67.6	41.57		68	36.46	65	52.17	М	65	39.01	65.5	65.5
<b>3S1</b>	94.34	89.08	М	86.5	94.16	97.26	91.18	М	88	92.74	89.42	86.21	М	94.5	93.91	89.92	95
<b>4S1</b>	97.74	87.6	М	78	91.81	97.81	90.6	М	81	90.3	87.79	92.52	М	70.1	88.75	88.29	92.5
<b>5S1</b>	40.89	84.28	М	40.89	79.47	50.88	75	М	41	75.83	70	90.64	М	70	99.43	75	75
6 <b>S</b> 1	25.43	18.87	DNM	40.89	18.28	33.27	19.69	DNM	41.89	17.82	18.7	29.66	М	18.7	17.63	19.2	19.2
6 <b>S</b> 2	39.11	16.47	DNM	45.61	19.38	46.93	31.43	DNM	21.25	17.68	21.7	54.29	М	21.7	16.69	22.2	22.2

M = System Met Target

DNM = System Did Not Meet Target

N/A or Blank = Data Not Available

ator(s) No

System Needs Improvement Plan in 2013 for Core Indicator(s)

Page 2 of 179



Thursday, March 07, 2013

# LEAS NOT MEETING ADJUSTED PERFORMANCE LEVELS

- 1. Develop and submit a Program Improvement Plan for each indicator not met for three consecutive years.
- 2. Upload as an attachment to your Perkins IV Basic Grant in the Consolidated Application.
- 3. Submit a Quarterly Status Report of progress made on each action step in your Program Improvement Plan. Quarterly Report s are due March 31, June 30, September 30, and December 31, 2013. Submit through Lplan.

## Quarterly Status Report Must Include

- 1. The progress your system has made in the last quarter in implementing each action step in your Program Improvement Plan for each indicator for which your system did not meet the 90 percent threshold for three consecutive years;
- 2. The specific action steps that your System will take during the next quarter to ensure that the System implements each action step this program year (July 1, 2012-June 30, 2013);
- 3. The staff person in your System responsible for the successful and timely completion of each action step for the next quarter; and
- 4. The date by which your System will complete each action step for next quarter.

## NOTE THESE DATES FOR FY14 CON APP!

- June 6<sup>th</sup> -final date to create an amendment
- June 30<sup>th</sup>-final date to spend FY14 funds
- July 31<sup>st</sup>-final date to draw down FY14 funds
- July 31<sup>st</sup>- Completion Reports are due! Work with your bookkeeper to get these reports done for Grants Accounting. *LEAs with grants having a status of open will have all FY2015 funds frozen.*

## CTAE TIMELINE March – December 2014

#### CTAE Timeline

March 2014 - December 2014

March 1	Ag Budget Worksheet available at gaaged.org website or from Ag Regional Coordinators
March 4	OCR Technical Assistance Workshop - Macon (Selected LEAs)
March 13	FY14 CRE Close Out Workshop - Warner Robins (Selected LEAs)
March 11	Spring Update Meeting - Dublin - Oconee Fall Line Technical College
March 12	Spring Update Meeting - Macon - Marriott Macon Center
March 18	Spring Update Meeting - Athens - Classic Center
March 19	Spring Update Meeting - Cartersville - Clarence Brown Conference Center
March 25	Spring Update Meeting - Brunswick - Golden Isle Career Academy
March 26	Spring Update Meeting - Tifton – Tifton UGA Campus Conference Center
March 14	FY14 Annual Report opens for CTE teachers currently with a POW
	(All Annual Reports must be completed before a teacher can be given access to either the FY15 POW or the FY14 Improvement Plan)
March 14	FY14 POW Improvement Plan opens for CTE teachers who have not satisfactorily
	completed all areas of the FY14 POW. (The Improvement Plan must be submitted and
	approved before the teacher is given access to the FY15 POW)
March 14	FY15 POW application window will be open for CTE teachers. (NOTE: FY14 POW
	Annual Reports and/or FY14 POW Improvement Plans must have already been
	approved by the CTAE directors.)
March 31	Quarterly Report deadline for systems required to develop Improvement Plan for
	Perkins Core Indicators. Submit updated plans to LPlan@doe.k12.ga.us
April 1	Deadline for notifying 8th-11th grade students of Dual Enrollment options (Board Rule IDCH 160-4-2-34)
April 1	Budget Request Worksheet for Ag Education submitted to Ag Region Coordinator
April 4	Perkinsplus completed application submitted to LPlan (Lplan@doe.k12.ga.us) and CTAE Region Coordinator by 5:00 p.m.
April 8	Technical Assistance Meeting - Floyd County College & Career Academy, Rome GA;
	Houston County BOE, Perry GA; Liberty County BOE, Hinesville GA
April 9	Technical Assistance Meeting - Golden Isle Career Academy, Brunswick GA
April 10	Technical Assistance Meeting – Upson Lee High School, Thomaston GA
April 15	Technical Assistance Meeting – Gwinnett County BOE, Suwanee GA; Lincoln County High School, Lincolnton, GA; Lowndes County BOE, Valdosta GA
April 16	Technical Assistance Meeting – Pioneer RESA, Cleveland, GA; Worth County High School, Sylvester GA
April 17	Technical Assistance Meeting - Douglas County College & Career Academy,
	Douglasville GA; Washington County BOE, Sandersville GA
April 25	FY14 Annual Report for WBL (one per WBL teacher) submitted via the on-line process



## FY2014 Local Plan Technical Assistance Workshops

- April 8, 2014 Floyd, Houston, Liberty
- April 9, 2014 Glynn
- April 10, 2014 Upson
- April 15, 2013 Gwinnett, Lincoln, Lowndes
- April 16, 2014 Pioneer RESA, Worth
- April 17, 2014 Douglas, Washington
- Refer to CTAERN for details to dates/locations

#### **CTAE Accountability & Improvement Unit**

Brenda Barker-Program Manager brbarker@doe.k12.ga.us

404-463-5279

Dr. Brenda Merchant-South Region Coordinator bmerchant@doe.k12.ga.us

404-805-9904

Nancy Bessinger-Central Region Coordinator nbessinger@doe.k12.ga.us

404-805-9633

Roy Rucks-North Region Coordinator

rrucks@doe.k12.ga.us 404-805-7279

Dr. Ray Anukam-Research & Accountability

ranukam@doe.k12.ga.us

404-657-6589

Nicole Croom-Program Specialist

ncroom@doe.k12.ga.us

404-657-8333



### QUESTIONS???



