## GEORGIA DEPARTMENT OF EDUCATION Striving Readers Comprehensive Literacy Program

## **LEA** Grant Application

**System Cover Sheet.** 

DOF Use Only	DOE Use Only:
Date and Time Received:	Received By:
Date and Time Received.	120021
;	
	Project Number:
	(DOE Assigned)
	(DOE Assigned)
)	
System Conta	ct Information:
Name:	Position:
Kelly Hopkins	Coordinator – Grant
	Development
Phone:	Fax:
7	
404-763-6773 office	404-763-6786
404-660-3166 cell	12
•	
· · ·	
Fmaile	
Ешан:	
hand-in-la-faltonschools ord	<b>T</b>
nopkinsk@iuitonschools.or	
	*
	<u> </u>
<b>\</b>	
	System Contains Name: Kelly Hopkins Phone: 404-763-6773 office

### **Sub-grant Status**

_X_	Large District (45,000 or more students)
	Mid Sized District (10 000 to 44.999 students)

## GEORGIA DEPARTMENT OF EDUCATION Striving Readers Comprehensive Literacy Grant

## **School and Center Cover Sheet**

DOE Use Only Date and Time Received:	DOE Use Only: Received By:	DOE Use Only: Project Number		
School Name: Palmetto Ele	mentary School	Total Grant Request: \$: 480, 344		
System:	School Conta	ct Information:		
Fulton County Schools	Name: Carlene Millen	Position: Principal		
Number of Students	Phone Number: 770-463-6100	Fax Number: 770-463-6105		
Number of Teachers 40 teachers	Email Address: MillenC@Fultonschools.org			
Free/Reduced 87% Lunch %	÷			
Principal's Name: Carlene M	Iillen Other Reform	n Efforts in School:		
	Principal's S	ignature:		
	Carles	e Millen		

#### **Table of Contents**

LEA	A Na	ırrative	1
I.	El	igibility of Schools and Centers	5
A	. F	Form A	5
	a.	Students in grades 3, 5, 8 not meeting standards, based on current CRCT data	5
	b.	Needs Improvement Status in Reading / Language Arts under Title I, Part A	7
	c.	Percentage of Children Counted for Allocations under Title I, Part A	8
	d.	Rationale for SRCL Grant Selection.	8
II.	As	surances: Compliance with FERPA, GPRA, GADOE Project Design	9
III.	Pr	oject Design	10
A	. N	leed	10
	a.	School Literacy Team (5 points)	12
	b.	Needs Assessment (Analysis and Identification of Student and Teacher Data - 5 poi	
	c.	Needs Assessment Process (5 points)	18
	d.	Areas of Concern (5 points)	19
	e.	Root Cause Analysis (5 points)	22
В	. Ç	Quality of Project Design	22
	a.	Project Goals and Objectives (5 points)	22
	b.	Scientific, Evidence-Based Literacy Plan (10 points)	23
	c. Teo	Strategies and Materials to Support Literacy Plan (existing and proposed) to Include chnology (5 points)	
	d.	Project Procedures and Supports (5 points)	
	e.	Professional Learning Strategies Identified on the Basis of Documented Needs (5	
	-	nts)	
	f.	Assessment / Data Analysis Plan (5 points)	
IV.		sperience of the Applicant (10 points)	
A		EA Initiatives	
В		nitiatives Implemented Without Outside Funding Support	
C		Capacity to Coordinate Resources	
D		ustainability of Initiatives Implemented by the LEA	
V.		esources (10 points)	
A		Coordination with Existing Programs and Family Literacy Services	
VI.		anagement Plan and Key Personnel (10 points)	
A	. N	Management Plan and Key Personnel Responsible for Grant Implementation	42

В.	Commitment to Implementation Plan	. 44
VII.	Sustainability Plan (10 points)	. 45
A.	Expanding the Lessons Learned with other Schools and New Teachers	. 46
B.	Extending the Assessment Protocol Beyond the Grant Period	. 46
C.	Extending the Professional Learning Practices beyond the Grant Period to New Staff	. 47
D.	Sustaining Technology beyond the Grant Period	. 48
VIII.	Evaluation – Assurance of Compliance with GADOE Requirements	. 48
IX.	Appendices	. 49
A.	Comprehensive Literacy Needs Assessment	. 50
B.	Literacy Plan	. 51
C.	Letter of Support – United Way of Metropolitan Atlanta	. 53
D.	Letter of Support – Sheltering Arms	. 55
E.	Letter of Support – Woodruff Arts Center	. 56
F.	School Level Data for all Schools in FCS, based on 2010-2011 school year	. 58
G.	ITBS 2010 Data	. 63
H.	Reading / English Language Arts AMO Results	. 68
I.	Map of Targeted Early Learning Centers and Schools	. 70
J.	Striving Reader Comprehensive Literacy Grant Specific Program Assurances	. 71
K.	Letter of Support – Palmetto	. 76
X.	Budget	. 77
A.	District Budget Narrative	. 77
В.	School Budget Narrative	. 81

#### **LEA Narrative**

Fulton County Schools (FCS) is the fourth largest school district in Georgia. During the 2011-12 school year, more than 93,000 students are attending classes in 58 elementary schools, 19 middle schools, 16 high schools and 7 charter schools. The racial composition of FCS students is 42% Black, 34% White, 12% Hispanic, 9% Asian, and 3% Multi-Racial. Forty-four percent of FCS students receive free and/or reduced meals. Many schools in the northern part of the district have less than 5% of their students eligible for free and/or reduced-meals while many schools in the southern part of the district have over 95% of their students eligible. Ten percent of FCS students are classified as students with disabilities (SWD) and 7% are classified as English Learners (EL). Overall, FCS is a high-achieving district; however, there are subgroups of FCS students who do not perform on level with their peers and schools that need additional strategies and supports to move their struggling students.

Current Literacy Priorities: Fulton County Schools follows the Georgia Performance
Standards (GPS) to guide literacy instruction but will transition to Common Core Georgia
Performance Standards in the 2012-2013 school year. The implementation of the GPS allowed
the integration of reading and writing instruction—a paradigm shift for the schools. Common
Core Standards will infuse even more rigor, complex texts, informational reading, and challenge
for our teachers and students. Budget constraints prevented the adoption of new materials when
GPS were implemented, but plans are underway to adopt a new set of Reading and
English/Language Arts (ELA) materials for the school year 2012-2013. FCS solicited extensive
input from teachers, parents, students and administrators via surveys, feedback from a district
oversight team, and a pilot of two vendor finalists this school year. This process served not only
the materials adoption but also established a basis on which to build our district's literacy plan.

See Appendix A for a comprehensive literacy needs assessment and Appendix B for the district's literacy plan.

Management Structure: Dr. Robert Avossa became Superintendent of the Fulton County Schools in June 2011. As Superintendent, he is responsible for the leadership, administration and management of 100 schools, 13,500 employees, and an \$819.5 million general fund budget. His cabinet members lead the following functional areas: instruction, operations, finance, human resources, organizational advancement and communications.

Past Instructional Initiatives: Prior to the adoption of GPS, the learning objectives for the State of Georgia were known as Quality Core Curriculum. With those objectives, much of the literacy approach rested on the teaching of reading with some writing. Materials often produced whole-class instruction with little consideration for the individual needs of the students.

Literacy Curriculum: Teachers have access to model lesson plans written by district master teachers and the English/Language Arts Department staff. The model units demonstrate a balanced approach to the teaching of standards. Instructional plans outline the standards addressed in each of the four nine weeks' units. Additionally, resources, strategies, and balanced assessments accompany each unit of study. A comprehensive scope and sequence outlines the standards and elements for each semester of the school year.

Literacy Assessments: FCS uses benchmark assessments called Checkpoints. The English/Language Arts Department produces four benchmark assessments per year in grades two through eleven which assess reading, language arts, and writing. Checkpoints assessments use a pre and post-test formula and are aligned to the Criterion-Referenced Competency Test (CRCT), Georgia's summative assessment that is administered in the spring. FCS schools administer a writing assessment every nine weeks that focuses on the studied genre. Schools create common

assessments and assess formatively; therefore, a balanced assessment approach continues to be the assessment model for the district.

Need for a Striving Reader Project: On average, students in Fulton County Schools perform better than students across the state; for example, while Georgia's graduation rate over the past three years has moved from 79% to 81%, FCS' rate has consistently been higher and increased from 84% to 86%. In 2011, a larger percentage of FCS students met or exceeded CRCT standards than students across the state—in every grade and every tested subject. Yet, these district averages mask the rather striking achievement gaps within the district. Graduation rates across high schools ranged from 52% to 98% in 2011. The percentage of students meeting standards on the 3rd grade CRCT Reading test ranged from a low of 74% to as high as 100% at many schools. As with so many schools and districts across the country, the high poverty schools in FCS tend to fall at the lower end of the performance spectrum. Schools with large groups of students with disabilities or English learners struggle to meet achievement standards, as well. A recent survey of FCS administrators, teachers and parents highlights concerns with our district's literacy efforts and Reading and ELA curriculum and instruction. More than 53% of administrators responding do not believe the current Reading and ELA materials provided by the district address the needs of all components of literacy and six out of ten believe that technology related to Reading and ELA is not used effectively to maximize student learning. More than 54% of parents do not believe their school offers adequate opportunities for parents to learn strategies to support their child's learning in the home. Clearly, the data point to a need for additional materials, professional development, parent outreach and supports to ensure quality literacy instruction in our schools. The Striving Reader grant will help FCS address these challenges.

Striving Reader Grant Partners: FCS needs strong partners to create the necessary building blocks for literacy reform. The district is partnering with United Way of Metropolitan Atlanta and Sheltering Arms to address the needs of children from birth through pre-kindergarten (Pre-K) and is partnering with the Woodruff Arts Center to provide teachers with innovative, engaging approaches to teach literacy to students. United Way of Metropolitan Atlanta (UWMA) has created and implemented innovative programs and outreach initiatives to improve the quality of early care and education for all children ages birth to five in Atlanta, Georgia. Smart Start, the early childhood division of UWMA, is nationally recognized for pioneering efforts as an Early Reading First grantee. The district's partnership with UWMA will leverage their success with Early Reading First to build capacity through professional development for teachers and assistants of targeted children from birth through five years old. See Appendix C for a letter of support from UWMA. Sheltering Arms is Georgia's oldest nonprofit early childhood education program, and one of its most respected. Its mission is to serve working families with high quality, affordable child care and education and comprehensive support services. Founded by Atlanta volunteers in 1888, Sheltering Arms now annually serves more than 3,600 children, ages six weeks to five years old, and their families in 16 centers. Sheltering Arms is a tax-exempt 501(c)3 organization and has been nationally recognized for the success of its school readiness program. FCS is excited to partner with Sheltering Arms to improve transitions from early learning to kindergarten classrooms in South Fulton County. See Appendix D for a letter of support from Sheltering Arms. FCS has been a long-time partner with the **Woodruff Arts Center**, the largest provider of Pre-K through 12<sup>th</sup> grade arts education in America. The Woodruff Arts Center recognizes the power and potential of engaging young people in the arts. Empowering teachers with arts learning strategies helps provide students with

the skills, knowledge, and creativity required for success in their education. A Striving Reader grant will strengthen the district's partnership with the Woodruff Arts Center and will provide teachers with effective literacy strategies. See Appendix E for Woodruff's letter of support.

#### I. Eligibility of Schools and Centers

#### A. Form A

#### a. Students in grades 3, 5, 8 not meeting standards, based on current CRCT data

The tables below provide a number of metrics relevant to the Striving Reader grant. For FCS Pre-K classrooms, we analyzed data from the Georgia Pre-K Work Sampling System (WSS), which assesses and documents children's skills, knowledge, behavior, and accomplishments as displayed across a wide variety of education domains and as manifested on multiple occasions.

**FCS Pre-K Student Achievement** 

Targeted Elem	Language &	Mathematical Thinking	Scientific Thinking	Social Studies	Personal/ Social	Physical Dev't &	The Arts
Schools	Literacy				Dev't	Health	
Bethune	56%	48%	69%	53%	60%	77%	62%
Campbell	90%	89%	88%	91%	87%	92%	89%
Love Nolan	70%	67%	64%	68%	74%	94%	80%
Oakley	44%	66%	67%	41%	32%	69%	68%
Palmetto	54%	59%	60%	53%	50%	89%	83%
E.C. West	68%	77%	77%	74%	78%	86%	79%
District Totals	80%	80%	86%	82%	82%	93%	87%

Source: FCS Administrative Records 2010-2011, % of Students with "Proficient" Ratings by Domain via WSS

For each school level, we analyzed key demographic subgroup data. Targeted schools for the Striving Reader grant have much larger populations of economically disadvantaged students and most have larger populations of students with disabilities and/or English learners than the district. The mobility rate, a district indicator to measure student transiency, at each targeted school is equal to or higher than the district average. In addition, CRCT Reading data clearly

exhibit a need for increased literacy supports. Schools included in this grant have higher percentages of students not meeting standards on the 3<sup>rd</sup>, 5<sup>th</sup> and 8<sup>th</sup> grade CRCT Reading tests and much lower graduation rates than the district as a whole. Tables representing school level data for all 100 schools within the district are included in Appendix F.

#### **Data Summary for Targeted Elementary Schools**

Towasted							Grade 3 CRCT Reading		Grade 5 CRCT Reading	
Targeted Elementary Schools	% FRL	% SWD	% EL	Mobilit y Rate	Met AYP?	# Students Did not Meet	% Students Did not Meet	# Students Did not Meet	% Students Did not Meet	
Bethune	86%	9%	0%	42%	Yes	23	21%	15	11%	
Campbell	90%	12%	16%	36%	No	8	7%	12	9%	
Love T. Nolan	87%	12%	0%	44%	Yes	24	18%	40	29%	
Oakley	83%	11%	6%	37%	Yes	16	15%	15	11%	
Palmetto	87%	14%	10%	44%	Yes	4	8%	9	15%	
E. C. West	74%	9%	6%	40%	Yes	7	7%	22	16%	
District ES	49%	11%*	10%	36%	NA	518	8%	492	7%	

<sup>\*</sup>Represents entire district, not just that particular school level. Source: Fulton County Schools Administrative Records and Georgia Department of Education; Data for 2010-11 school year.

#### **Data Summary for Targeted Middle School**

						Grade 8 CRCT Reading	
Targeted Middle School	% FRL	% SWD	% EL	Mobility Rate	Met AYP?	# Students Did not Meet	% Students Did not Meet
Bear Creek	86%	11%	3%	45%	No – NI1	16	5%
District Middle Schools	45%	11%*	4%	34%	NA	173	3%

<sup>\*</sup>Represents entire district, not just that particular school level. Source: Fulton County Schools Administrative Records and Georgia Department of Education; Data for 2010-11 school year.

#### **Data Summary for Targeted High Schools**

Targeted High Schools	% FRL	% SWD	% EL	Mobility Rate	Met AYP?	Graduation Rate
Creekside	72%	9%	2%	51%	No – NI4	69%
McClarin	94%	3%	0%	121%	No – NI2	52%
District High Schools	35%	11%*	3%	34%	NA	86%

<sup>\*</sup>Represents entire district, not just that particular school level. Source: Fulton County Schools Administrative Records and Georgia Department of Education; Data for 2010-11 school year.

FCS also reviewed student scores on the Iowa Tests of Basic Skills (ITBS)—a nationally norm referenced test that our district's 3rd, 5th and 8th graders take annually. This past year, the district's average percentile rank for 3rd grade Reading on the ITBS was a 60. Yet, the averages of the targeted schools ranged from a low of 31 to a high of 41—well below the district average. The same can be said of 5th grade Reading scores with targeted schools ranging from the 23rd percentile to the 42nd percentile while the district average was the 59th percentile. Finally, 8th graders in Bear Creek Middle School scored at the 31st percentile compared to the district average of the 57th percentile. With a national mean percentile rank of 50, it is obvious that the schools selected need additional supports to improve their students' performance to compete with students across the country, as well as within our district. See Appendix G for a report on FCS' ITBS 2010 results.

#### b. Needs Improvement Status in Reading / Language Arts under Title I, Part A

Appendix H includes a table reflecting the percentage of students in Title I targeted elementary, middle, and high schools that met/exceeded expectations on the Criterion-Referenced Competency Test (CRCT) and the Georgia High School Graduation Test (GHSGT) based on the state's Annual Measurable Objectives (AMO). Based on the data, it reveals that the general student population continues to make gains in Reading and English/Language Arts and

appears to be on track to meet the annual measurable objectives in 2012 based on the present percentages. A major concern, however, is the student performance at the high school level. Intensive instruction will be necessary to ensure that all high school students are capable of meeting performance objectives.

#### c. Percentage of Children Counted for Allocations under Title I, Part A

Striving Reader Targeted School	Number of Students	%
Bear Creek MS	1073	100
Bethune ES	758	100
Campbell ES	803	100
Creekside HS (no longer an eligible Title I school)	n/a	n/a
Evoline C. West ES	726	100
Love T. Nolan ES	756	100
McClarin HS	107	31
Oakley ES	727	100
Palmetto ES	535	100

Source: Student Achievement Management System and Individual Schools

#### d. Rationale for SRCL Grant Selection

The FCS Striving Reader core grant committee is comprised of administrators representing the following departments: Curriculum, Assessment and Accountability, Title I, Exceptional Children, and Instructional Technology. Based on extensive discussion and review of multiple sources of data, committee members agreed on the following criteria for selecting schools to participate in the Striving Reader project: Reading and English/Language Arts assessment data demonstrating performance gaps, Title I classification, schools on the district's intensive list (a framework designed to identify and support high-need schools), feeder patterns, concentration of students with disabilities, concentration of English learners, capacity to implement grant-funded activities, and a waiting list for Georgia Pre-K slots. Based on the selection criteria, the committee recommended and the cabinet approved targeting 4 early learning centers and 9 schools arranged in a feeder pattern in South Fulton County. Sheltering Arms runs 4 early

learning centers in South Fulton: East Point Center, Oakley Township Center, Stonewall Tell Center, and Welcome All Center. These centers feed 7 elementary schools: Bethune, Campbell, E.C. West, Love T. Nolan, Oakley, and Palmetto. These elementary schools feed Bear Creek Middle School, which feeds Creekside High School. McClarin High School is also included in the grant as an alternative school with an open campus and a day care center to support teen parents. Most of the elementary schools (all but Campbell) have struggled but managed to make AYP last year; however, Creekside, McClarin and Bear Creek have not made AYP in recent years. Creekside's graduation rate of 69% and McClarin's graduation rate of 52% are significantly below the district's graduation rate of 86% and reflect the socio-demographic challenges faced by students in South Fulton County. These statistics underscore the difficulties with transitions and vertical teaming. The data provide an important example of how poor literacy skills may be flagged through reading assessments during the early years but are masked in the content areas in middle and high school. Students may show early indicators of difficulty yet manage to get by in elementary school, but by the time they reach middle and high school, students experience the compounded interest of poor literacy skills and are no longer able to achieve minimum standards, much less reach higher goals of achievement. As can be seen from the tables in section I.A.a. above, all the elementary, middle and high schools targeted have demonstrable need for additional literacy supports to improve academic performance and to ensure students are graduating ready for college and careers. See Appendix I for a map of all 13 early learning centers and schools targeted for the district's Striving Reader grant.

II. Assurances: Compliance with FERPA, GPRA, GADOE Project Design
See Appendix J for Project Assurances.

#### III. Project Design

#### A. Need

Palmetto Elementary School is located in a rural community within South Fulton County, Georgia. The city of Palmetto, population of nearly 5,000, is a close knit community that has increased in population by 32% since the year 2000. The residents of Palmetto are comprised of the following ethnicities: approximately 54% Caucasian, 34% African American, and 12% Hispanic. A recent survey shows that 85% of Palmetto's residents speak English at home, whereas 13% of residents speak Spanish at home (5% of this group speak no English at all). As of 2009, 12% of the residents' income was considered below poverty level. Currently, the unemployment rate in the community is over 10%. Despite the population growth, the community continues to lack vital resources that support literacy education. Our community does not have a public library, theaters, or cultural arts programs. As a result of these statistics, our student body faces a plethora of literacy challenges.

Palmetto Elementary School was established in 1991 after the consolidation of several small elementary schools. It currently has an enrollment of 536 students, grades Pre-K through 5; however, this fluctuates due to our 44% mobility rate. Our racial breakdown is 67% African American, 19% Hispanic, 9% Caucasian, and 5% Multi-racial. Fourteen percent of our students are classified in special education, and ten percent are classified as English Learners (EL). Approximately 87% of the school's population is eligible for free and/or reduced meals. As a result, many of our students lack basic necessities and rely on the school and our community agencies to fulfill these needs. For example, on an ongoing basis, our community groups donate school supplies, clothing, food, eyewear, etc. Palmetto Elementary School is staffed with highly qualified educators, whose vision is for all students to reach their full learning potential. Our

mission is to empower our students to become self-directed learners so they may be responsible and productive contributors to our society. Although Palmetto has made AYP for nine consecutive years (since the conception of AYP) and is a Title-I Distinguished School, literacy development remains a concern. A Striving Reader grant will enable our school to better address students' literacy needs and continue to make AYP.

#### Administrative and Teacher Leadership Team

Mrs. Millen, 2<sup>nd</sup> year Principal, and Mrs. Bowens, 2<sup>nd</sup> year Assistant Principal, serve as Palmetto's administrators. They began working at Palmetto Elementary School during the 2010-2011 school year. Both administrators have over 19 years of experience in education and over 10 years serving as curriculum / instructional leaders. They embrace and implement distributive leadership, empowering employees to share, contribute, and implement strategies to improve student achievement. We have dedicated teachers within all grade levels who lead initiatives throughout the school year to support literacy development. Palmetto Elementary School is fortunate to have seven teachers who have completed post-secondary degrees in Reading and/or Reading Endorsements and three who are currently pursuing degrees/endorsements with concentrations in Reading. See Appendix K for a letter of support signed by all of our staff demonstrating our faculty's awareness of and commitment to our literacy plan.

#### **Instructional Initiatives**

To ensure smooth transitions from the community, within the school, and into the middle school grades, Palmetto has implemented the following evidence-based initiatives to help improve student achievement.

 Extended Day Tutorial: CRCT Level 1 students in grades 3 and 5 in the areas of math and reading from October – March.

- Standards-Based Classrooms: Instruction based solely on Georgia Performance Standards, utilizing research-based best practices: flexible grouping, progress monitoring, tiered instruction, and differentiation.
- Co-teaching / Inclusion Classes: Provide instruction to students with disabilities using the
  Least Restrictive Environment for students with Mild Incidence Disabilities, as well as those
  who receive Speech and Language Services. Teachers practice the integration of
  Individualized Education Plan goals and grade level curriculum.

#### Need for a Striving Readers Project

Imagine an articulate child who has become self-confident, empowered, and equipped to maneuver in an ever-evolving, technology-driven, global society. For this child, there are no boundaries or roadblocks. They are free to travel upon the limitless road of possibilities. This is how Palmetto's exemplary literacy education will unleash students' abilities to reach their full learning potential. A Striving Reader grant will help us implement our literacy plan to enhance instruction in reading, writing, listening, and speaking.

#### a. School Literacy Team (5 points)

Previously, our literacy focus was driven by our School Improvement/Title I Plans. Our Professional Learning Communities met regularly to discuss our literacy needs. It was evident that we should create a more comprehensive, aligned literacy plan that would be instrumental in fostering literacy development in our school community. In response to this need, the administration chose highly qualified staff members to spearhead a needs assessment and to identify strengths and weaknesses of our existing programs. As a result, a formal Literacy Team was formed to write Palmetto's literacy plan. The role of this team now focuses on disseminating information at weekly staff and grade level meetings and soliciting ideas for new

literacy initiatives. The individuals listed below serve on our literacy team and meet monthly to evaluate, discuss, and monitor our newly written literacy plan.

Name	Role
Ms. Millen	Principal
Ms. Bowens	Assistant Principal
Ms. Avery	Curriculum Support Teacher
Ms. Boucher	Media Specialist
Ms. DeJean	Technology Support Specialist
Ms. Gillis	Early Intervention Program Reading Teacher
Ms. Lewis	Early Intervention Program Math Teacher
Ms. Holt	Special Education Teacher & Special
	Education Department Chair
Ms. Chezulu	ESOL Teacher
Ms. Arnold	Title I Data Support Specialist
Ms. C. Harper	Title I Instructional Reading Coach

#### b. Needs Assessment (Analysis and Identification of Student and Teacher Data - 5 points)

The tables below highlight student data for Pre-K -5<sup>th</sup> grade. Our Pre-K students assess lower than the district average in all domains as demonstrated by the Work Sampling Data table. Our Pre-K student needs will be addressed in a separate proposal targeting all Pre-K classrooms in targeted Striving Reader Elementary Schools.

**Pre-K Student Achievement Work Sampling Data** 

Targeted	Language	Mathematical	Scientific	Social	Personal/	Physical	The
Elem	&	Thinking	Thinking	Studies	Social	Dev't &	Arts
Schools	Literacy				Dev't	Health	
Palmetto	54%	59%	60%	53%	50%	89%	83%
District	80%	80%	86%	82%	82%	93%	87%
Totals							

Source: Fulton County Schools Administrative Records, 2010-2011

When compared to the required state academic proficiency standards, Palmetto Elementary met the state's goals in all subgroups. However, as the state moves toward 100% proficiency on the state assessment, we will have to make significant gains to keep up with the rising annual measurable objectives.

**School-level Data** 

						CRCT ding	Grade 5 Read		
Elementary	% FRL	%	%	Mobility	Met	#	%	# Students	%
School	% FKL	SWD	ELL	Rate	AYP?	Students	Students	Did not	Students
						Did not	Did not	Meet	Did not
						Meet	Meet		Meet
Palmetto	87%	14%	10%	44%	Yes	4	8%	9	15%

Source: Fulton County Schools Administrative Records, 2010-2011


Although we have made Adequate Yearly Progress (AYP) as determined by the state of Georgia, we realize that our students continue to have difficulty with phonics and fluency in the primary grades and fluency, comprehension, and vocabulary in the intermediate grades. The 2010 results of the Iowa Test of Basic Skills show that close to 90% of students in 3<sup>rd</sup> -5<sup>th</sup> grade score below the 50<sup>th</sup> percentile in total Reading. Our identified subgroups show an increased need for additional literacy support each year. We attribute this need to limited access to text and experiences that build prior knowledge before entering school, minimal opportunities for independent reading, need for professional development for literacy integration, lack of response to intervention strategies/resources, and the need for additional technology to enhance literacy instruction. We need to continue to place our students with disabilities in the Least Restrictive Environment (LRE) for learning. We need to continue to monitor the utilization of the writing process in all content areas of the curriculum. The percentage of students passing the state exam in 5th grade is still below the system average. Although we experienced some gains on the state exam in science and reading, we have not attained the desired percentage of students meeting the level of proficiency. This may be due to the lack of classroom libraries, which would provide scaffolding for content objectives. The table below summarizes the weaknesses the Literacy Team identified during the needs assessment process.

Student Subgroups	Literacy Weaknesses	Affected Curriculum / Content Areas
African American	Vocabulary	Science, Social Studies, and Math curriculum and assessments – difficulty understanding word problems and using context clues to understand unknown words
	Fluency Rates	Difficulty maintaining comprehension in all content areas because of lower reading pace.
Students with Disabilities	Comprehension	Students in this subgroup scored significantly below general education peers on state CRCT exam. Weaknesses in comprehension affect all content areas, cause difficulty with understanding cause and effect relationships in social studies and science, as well as comprehending word problems in mathematics.
	Fluency Rates	Students with processing deficits have difficulty reading with appropriate prosody, pace, and accuracy. The decreased fluency rates result in difficulty maintaining comprehension.
	Vocabulary	Vocabulary development is an integral part of the total literacy program. Students who have difficulty transferring word meanings to present content, struggle with new material. We attribute the limited vocabulary to insufficient background knowledge, experiences outside of school, and a rich print home environment.
Economically Disadvantaged	Vocabulary	Students from impoverished backgrounds often have limited opportunity to learn new words in varied contexts. Our students often have difficulties understanding text because of limited content vocabulary.
English Learners	Vocabulary	When English is not a student's first language, they will often struggle to make sense of the varied vocabulary represented in English. Students in ESOL often experience difficulty with understanding text because of limited working vocabulary. Students in this group need additional experiences with language and various strategies for understanding new vocabulary.

Our Literacy Team compiled an online survey for all instructional staff to ascertain critical material and staff development deficits in our literacy program. The results indicate that classrooms lack sufficient literature to support classroom instruction. Additionally, more opportunities are needed to scaffold student comprehension by building background knowledge

and necessary vocabulary. Staff development is needed in the areas of special educator/general educator cross-training, phonics, writing, and technology.

#### **Teacher Literacy Needs Assessment Survey**



Because of our high level of commitment to ongoing staff development and our passion for educating our students, Palmetto Elementary School has a very low turnover rate for teachers and administrators. In 2010-2011, six teachers resigned and one transferred (due to promotion, relocation to another state, and family life changes) resulting in a retention rate of 84%.

Based on an extensive data review, the Literacy Team identified the following curriculum needs: vocabulary development, fluency, writing across the curriculum, listening & speaking skills, comprehension, word recognition, and phonics. Further, our Literacy Team identified the following technology needs:

 Laptop computer mobile labs to enable students to access eBooks, content related subscriptions, reading databases and digital storytelling.

- Larger, oversized keyboards to provide access to general literacy curriculum for primary and students in special education.
- Subscriptions to provide access to general literacy curriculum for all subgroups, to connect
  home and school literacy learning, and to provide ongoing experiences with multimedia
  formats.
- Digital Storytelling to combine v text and images to form a narrative in the student's own voice.
- Interactive technology to be used for content instruction and building background across grade levels.
- Translation / Interpreting System to allow oral communication in multiple languages
   simultaneously allowing the speaker and listener to receive the message.

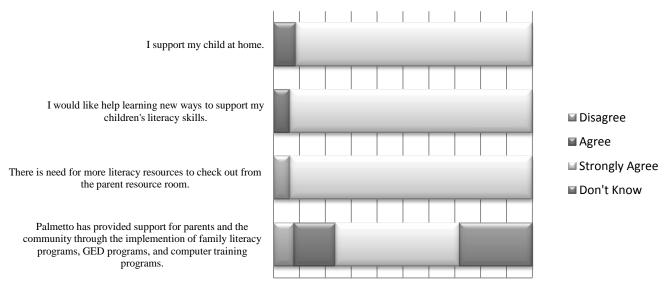
#### Family Engagement Needs

We value parental involvement and work closely with our parent liaison and PTA officers to make sure we have on-going parental involvement activities that include our community.

According to a survey created by our Literacy Team distributed in November 2011, the majority of our parents indicated that they want to learn new ways to support their children's literacy skills at home. They want support to bridge literacy instruction between home and school.

Parents and guardians with literacy weaknesses want additional support to address oral and written language barriers between home and school. Further, our parents overwhelmingly want additional literacy resources available for checkout in the Parent Resource Room.

#### **Palmetto Parent's Perception**



0% 10% 20% 30% 40% 50% 60% 70% 80% 90%100%

Although we have multiple family engagement activities, Palmetto Elementary School recognizes that there is a strong need to increase our efforts in this area.

#### c. Needs Assessment Process (5 points)

Our Professional Learning Community analyzes data to identify ever-changing student literacy needs. Annually, comprehensive needs assessments are administered to evaluate our existing Title I and School Improvement Plans. Literacy needs are identified through this rigorous process. We have used the following instruments, procedures, or processes to obtain student data: 2011 Spring CRCT and CRCT-M scores, 2010-2011 Attendance Summary Report, Palmetto's End of the Year Faculty and Staff Feedback Form (from May 2011), Feedback from Parents (May 2011), Faculty / Parent Literacy Needs Assessment (November 2011), District Benchmark Assessment Data, Monthly School-wide Common Assessments, Informal Progress Monitoring, Fluency Benchmarks, Mock Writing Assessments, and Grades 3 and 5 Georgia Writing Assessments. We will continue to review these data sources periodically throughout the

implementation of our literacy plan to monitor the plan's effectiveness. Data is disaggregated by subgroup, grade level, and content areas for analysis. The students' past and present year teachers collaborate to analyze student data and make informed decisions. Teachers also work in professional learning communities to discuss results of benchmark assessments, common assessments, and informal progress monitoring results. During these meetings, teachers are able to share strategies and determine course of action.

#### d. Areas of Concern (5 points)

In order for Palmetto to provide children and students access to a lifetime of literacy, there are nine key components, i.e., literacy building blocks, that research has determined should be in place as described in the state of Georgia's the 'What' document. Of those nine we are focusing on the following: Standards, Ongoing Formative and Summative Assessments, and Articulated Plan for Transitions. The table below targets student subgroups, identifies the standards that are weak based on assessment data, highlights the areas of concern, summarizes current strategies, indicates future strategies, demonstrates the critical transitions and finally analyzes the root causes for the areas of concern. The three student subgroups included in the table are Economically Disadvantaged (ED), English Learners (EL) and Students with Disabilities (SWD).

Sub-	Standards	Assessments	Area of	Current	Future	Transitions	Root Causes
group			Concern	Strategies	Strategies	(Existing)	
ED	Fluency-The student demonstrates the ability to read orally with speed, accuracy, and expression.  Comprehension- The student uses a variety of strategies to gain meaning from grade level text.  Writing-The student writes in a variety of genres including narrative, informational, persuasive and response to literature.	Fluency-Fulton County assessment Comprehension - Weekly and Common assessments, Benchmarks, ITBS, CRCT Writing- Portfolio, mock assessment, state exam	Comprehension Writing	Fluency- Reader's Theater, Buddy reading, Echo reading, teacher read aloud, audio books Comprehension -Guided reading instruction, Accelerated Reader program, Study Island web-based standards mastery program Writing-Student workshop, Power Writing format	<ul> <li>Woodruff's Arts Program:</li> <li>Reader's/Writ er's Theater</li> <li>Digital storytelling</li> <li>Published author visits</li> <li>School-wide novel study</li> <li>Classroom libraries</li> <li>eBooks</li> <li>Content area database subscriptions</li> </ul>	<ul> <li>Vertical planning</li> <li>End of the year transition meeting</li> <li>Beginning of the year Curriculum Night</li> <li>5th grade visit to middle school</li> </ul>	<ul> <li>Limited internet access in homes</li> <li>No public library</li> <li>No bookstores</li> <li>Lack of books at home</li> <li>High parental dropout rate</li> <li>Low post-secondary attendance</li> <li>Lack of background experiences</li> <li>Lack of transportation to multicultural events</li> <li>Low household income</li> <li>High unemployment</li> <li>No formal language used in the home</li> <li>Transiency</li> <li>Limited staff development</li> <li>Insufficient teacher knowledge literacy content integration</li> <li>Insufficient access to literacy based technology</li> </ul>
EL	Fluency-The student demonstrates the ability to read orally with speed, accuracy, and expression.  Vocabulary-The student acquires	Fluency-Fulton County assessment Vocabulary- ACCESS Writing- Portfolio, mock assessment, state exam	Fluency Vocabulary Writing	Fluency- Reader's Theater, Buddy reading, Echo reading, teacher read aloud, audio books, bilingual book packs.	<ul> <li>Woodruff's Arts Program:</li> <li>Reader's/</li> <li>Writer's Theater</li> <li>Digital storytelling</li> <li>Published author visits</li> </ul>	<ul> <li>Vertical planning</li> <li>End of the year transition meeting</li> <li>Beginning of the year Curriculum</li> </ul>	<ul> <li>SAME AS ABOVE</li> <li>Second language in the home</li> <li>Parents intimidated by school</li> <li>Non-English speaking parents</li> <li>Non-reader in home language</li> </ul>

Sub-	Standards	Assessments	Area of	Current	Future	Transitions	Root Causes
group			Concern	Strategies	Strategies	(Existing)	
	and uses grade level words to communicate effectively. Writing-The student writes in a variety of genres including narrative, informational, persuasive and response to literature.			Vocabulary- Print rich environment, picture cards, Avenues textbook. Writing-Student workshop, Power Writing format	<ul> <li>School-wide novel study</li> <li>Classroom libraries</li> <li>eBooks</li> <li>Content area database subscriptions</li> </ul>	Night  • 5 <sup>th</sup> grade visit to middle school • ACCESS exit testing into general education	
SWD	Fluency-The student demonstrates the ability to read orally with speed, accuracy, and expression.  Comprehension-The student uses a variety of strategies to gain meaning from grade level text.  Writing-The student writes in a variety of genres including narrative, informational, persuasive and response to literature.	Fluency-Fulton County assessment Comprehension - Weekly and Common assessments, Benchmarks, ITBS, CRCT Writing- Portfolio, mock assessment, state exam	Fluency Comprehension Writing	Fluency- Reader's Theater, Buddy reading, Echo reading, teacher read aloud, audio books Comprehension -Guided reading instruction, Accelerated Reader program, Study Island web-based standards mastery program Writing-Student workshop, Power Writing format	<ul> <li>Woodruff's Arts Program:</li> <li>Reader's/</li> <li>Writer's Theater</li> <li>Digital storytelling</li> <li>Published author visits</li> <li>School-wide novel study</li> <li>Classroom libraries</li> <li>eBooks</li> <li>Content area database subscriptions</li> </ul>	<ul> <li>Vertical planning</li> <li>End of year transition meeting</li> <li>Beginning of the year Curriculum Night</li> <li>5th grade visit to middle school</li> <li>IEP meeting to revise goals for entering general education or next grade level</li> </ul>	<ul> <li>SAME AS ABOVE</li> <li>Lack of parental education on information regarding the disability and strategies for addressing the student's needs</li> <li>Medical diagnosis</li> <li>Identified or not identified cognitive deficits and achievement weaknesses</li> </ul>

#### e. Root Cause Analysis (5 points)

As detailed in the table above, the root causes to our areas of concern are varied and are primarily environmental including: limited access to internet in the home, no public library in community, no bookstores in the community, lack of books in the home, high drop-out rate among parents, lack of background experiences, lack of transportation to multicultural events, low household income, high unemployment rate, and transiency. As a result of these obstacles, our preschool and Kindergarten populations embark on their educational journeys with an empty suitcase of literacy experiences. Preschool and Kindergarten teachers often provide the first exposure to a print rich environment. As students transition into the primary grades, teachers concentrate on building background knowledge, vocabulary acquisitions, and phonemic awareness. Intermediate students face the challenges of weaknesses in comprehension and fluency in both reading and writing. Teachers routinely use graphic organizers, activating strategies, multimedia approaches, read alouds, centers, and flexible grouping. Our professional learning communities recognize that additional staff development is needed in the areas of: phonics, writing, integrating literacy into content areas, general educator/special educator crosstraining, and instructional technology.

#### **B.** Quality of Project Design

#### a. Project Goals and Objectives (5 points)

Based on our needs assessment data, Palmetto has developed the following goals to support our literacy plan:

Goal	Objective/Measure	Timeline
Students with Disabilities will	• 55% on County Benchmark	December 2012 and
improve achievement in	Assessment in December	February 2013 (baseline
reading comprehension	• 75% on County Benchmark	data)
	Assessment in February	<ul> <li>December 2013 and</li> </ul>
		February 2014

Goal	Objective/Measure	Timeline
Economically Disadvantaged students will improve	• 3 <sup>rd</sup> Grade – October Fluency Assessment: 100 CWPM	• October 2012 and May 2013 (baseline data)
achievement in fluency	<ul> <li>3<sup>rd</sup> Grade – May Fluency Assessment: 120 CWPM</li> <li>4<sup>th</sup> &amp; 5<sup>th</sup> Grades – October Fluency Assessment: 90% Accuracy</li> </ul>	<ul> <li>October 2013 and May 2014</li> <li>October 2012 and May 2013 (baseline)</li> <li>October 2013 and May</li> </ul>
	• 4 <sup>th</sup> & 5 <sup>th</sup> Grades –May Fluency Assessment: 95% Accuracy	2014
Students in ESOL will improve achievement in vocabulary development	<ul> <li>80% or better on the End of Unit Vocabulary Test</li> <li>90% or better on the End of Unit Vocabulary Test</li> </ul>	<ul> <li>October 2012</li> <li>February 2013</li> <li>May 2013 (baseline)</li> <li>October 2013</li> <li>February 2014</li> <li>May 2014</li> </ul>
Students in grades 3 and 5 will improve achievement in writing	<ul> <li>80% of 3<sup>rd</sup> &amp; 5<sup>th</sup> Grade students taking the Georgia Writing Assessment will meet the standard</li> <li>85% of 3<sup>rd</sup> &amp; 5<sup>th</sup> Grade students taking the Georgia Writing Assessment will meet the standard</li> </ul>	<ul><li>March 2012 (baseline)</li><li>March 2013</li></ul>

#### b. Scientific, Evidence-Based Literacy Plan (10 points)

Response to Intervention (RTI) is a comprehensive approach to the initial diagnosis of children with possible learning disabilities, and/or speech impairment. Palmetto's teachers are trained to work in Professional Learning Communities, where all students' progress is monitored on a weekly basis. As part of Informal Collaboration, teachers consult the RTI Manual, as well as get specific intervention strategies from special education teachers. Students performing below grade level are given tiered, evidence-based interventions in the general education setting. Students who make expected rates of progress with interventions are considered appropriate for the general education setting. If a student does not adequately respond to all three tiers of general education intervention, then we consider a referral to special education. Our RTI model

considers the failure to respond to well designed and implemented interventions as evidence of an underlying disability. We have structured our literacy plan around our tiered instruction model. Our literacy plan includes strategies that will enable Palmetto to achieve its Striving Reader project goals. These literacy strategies will not conflict with existing programs because they will be embedded within all tiers and content areas.

**Tier 1-Core Curriculum** (2.5 hours of daily literacy instruction) for K-5: General Education Teachers and Kindergarten Paraprofessionals currently use the following materials for Tier 1 Instruction: adopted textbooks, print and non-print collections in the Media Center, and the computer lab. To supplement the existing resources, we will implement the following literacy strategies:

- School-wide Novel Study Years 1-3: Teachers, parents, and literacy committee will brainstorm a list of classic novel titles. After previewing the appropriateness and student interest for these books, a final list will be presented to students through book talks and book reviews. The students will vote to select the book for each semester. The culminating activity for the novel will be planned by the PTA and staff.
- Woodruff Arts Programs (Wolf Trap for K-2, Reader's/Writer's Theater for 3-5) Year 1:
   Staff from Woodruff Arts Center to execute program with students and provide staff
   development. Year 2: Palmetto & Woodruff Arts Program staff will collaborate to deliver
   program. Year 3: Full teacher implementation with support from Woodruff Arts Program.)
- Classroom Libraries Year 1: Teachers will identify and purchase genres and leveled readers needed to support literacy across the curriculum, using guided instruction, literature circles to support independent reading in the classroom, and use as model texts for writing instruction.

- Year 2: Identify new titles available in print and replace titles as needed; attend literature conferences for best practices.
- Phonics and Writing Instruction Professional Development Year 1: Identify presenters and local and national conference choices, Year 2: Use data from DIBELS Next and Common Writing Assessments to plan and execute staff development trainings, Year 3 Utilize strategies, in conjunction with Woodruff Arts Program activities, continue staff development as needed.

**Tier 2-Strategic Intervention** (30-45 minutes daily of literacy instruction) for K-5: General Education Teachers, Kindergarten Paraprofessionals, Media Specialist, and the School Technology Specialist will participate in some of the following literacy activities:

- Saturday Enrichment Academy (Year 1: Grades 2 and 4 will have a published author visit and write / publish commercial & digital books. Year 2: Program as described above will be continued with grades 3 and 5)
- Subscription databases support literacy across content areas.
- eBooks provide engaging literacy media for students to access to information across content areas.
- Digital storytelling helps students develop creative presentations utilizing writing,
   communication, and technological skills. Creating a digital story increases the student's
   ability to read and write text, as well as understand and create media to communicate their ideas.
- Mobile laptop computer labs enable our students to develop technology skills for communicating, investigating, accessing and using information, computing, thinking critically about messages inherent in new media, and understanding and evaluating data.

# **Tier 3-Intensive Intervention (45-50 minutes) for K-5:** General Education Teachers, Paraprofessionals, EIP Reading Teacher, and ESOL Teacher will implement the following literacy strategies:

- Books in audio format strengthen student and parent comprehension and foster independent reading for primary, ESOL, and SWD students.
- Technology hardware (table mount projection systems, larger/oversized keyboards, talk systems) – will provide students with needed equipment to help them access and utilize information.

**Tier 4-Due Process** (**Time determined by IEP**) **for K-5:** Special Education Teachers, Speech Language Pathologist, and General Education Teachers will also be involved with the activities listed above.

#### Faculty and Staff to Implement Plan

Literacy Strategies	Activity Description	Faculty and Staff	Roles for Implementation
Saturday Enrichment Academy	<ul> <li>Professional author visit</li> <li>Digital storytelling</li> <li>Commercially/Digitally published books</li> </ul>	<ul> <li>Curriculum Support Teacher</li> <li>Literacy Committee</li> <li>Highly Qualified Teachers</li> </ul>	<ul> <li>Administration and evaluation of activities</li> <li>Selection of highly qualified applicants</li> <li>Deliver writing and information literacy instruction</li> </ul>
Woodruff Arts Program (K-2 Wolf Trap)	Active engagement through the disciplines of drama, music, and movement activities developed by GA Wolf Trap Artists, with the purpose to teach literacy skills	Woodruff Arts Program Staff and K-2 Teachers	Staff development, collaborating with teachers to plan units, and instructing students
Woodruff Arts Program (3-5 Reader's	• Innovative drama-based teaching strategies	Woodruff Arts Program Staff	Staff development, collaborating with

Literacy Strategies	Activity Description	Faculty and Staff	Roles for Implementation
Writer's Theater)	<ul> <li>Services to elementary teachers in order to build students' literacy skills in speaking, listening, reading, writing and non-verbal expression</li> <li>Students will read, rehearse and give an oral presentation of text</li> <li>Students will apply skills in word recognition and pronunciation, vocabulary, fluency, comprehension and non-verbal communication to make meaning for an audience</li> </ul>	and 3-5 Teachers	teachers to plan units, and instructing students
School-wide Novel Study	<ul> <li>All families to receive paperback copy of two classic novels</li> <li>Primary, ELL, SWD, students, to receive audio format (bilingual edition if needed)</li> <li>Novel theme based activities</li> <li>Literacy culminating activity for each novel (will include families)</li> </ul>	• Teachers • Literacy Committee	<ul> <li>Teachers – Help with selection of novel, classroom based instruction, participate in culminating activity</li> <li>Literacy Committee – Help with selection of novel, create parent-school contract, plan activities, order/distribute materials, monitor participation</li> </ul>
Classroom Libraries	<ul> <li>Teacher-selected libraries for all classrooms (including EIP, ELL, SEC, Art, Music, and PE)</li> <li>Variety of genres</li> <li>Leveled readers</li> </ul>	<ul><li>Teachers</li><li>Literacy</li><li>Committee</li></ul>	<ul> <li>Teachers – select and utilize classroom libraries</li> <li>Literacy Committee – Provide guidelines for selection, order</li> </ul>

Literacy Strategies	Activity Description	Faculty and Staff	Roles for Implementation
	Used for content instruction and building background		materials, create a distribution/invent ory system
Staff Development	<ul> <li>On-site training, local, and/or national conferences</li> <li>Vertical planning amongst grade levels</li> <li>Technology training</li> </ul>	• Teachers • Literacy Committee	<ul> <li>Complete needs assessment and participate in staff development</li> <li>Literacy Committee – Create needs assessment, participate in process of identifying presenters and conferences</li> </ul>
Technology	<ul> <li>Larger keyboards</li> <li>Mobile laptop labs</li> <li>Tabletop projectors</li> <li>eBooks</li> <li>Subscription Databases</li> <li>Interactive whiteboards</li> <li>Talk Systems</li> </ul>	• Teachers • Literacy Committee	Complete needs assessment and participate in staff development     Literacy Committee — Create needs assessment, participate in process of identifying presenters and conferences

#### **Current Instructional Schedule**

Palmetto's current instructional schedule is detailed on the following pages and includes how our proposed literacy plan strategies will map to the existing schedule.

Current Instructional Schedule	Literacy Plan Strategies
7:25-8:00 – Individualized Tutoring	Books in audio format
Students receive additional (individual or small group)	eBooks
instruction with alternative materials to support deficits.	Subscription databases
	Classroom libraries
8:00-9:00- Math Block	Classroom libraries
To build connections to real-life experiences, we utilize trade	Interactive technology

books and use of interactive technology provides for hands-on manipulatives.  9:00-9:50 Science/ Social Studies Block To build content appropriate vocabulary and prior background knowledge, we utilize classroom library sets, county funded databases, periodicals from the Media Center, and various non-fiction trade books.  9:50-12:20 Reading/Language Arts Block During this block, students are exposed to a wide range of literature. Students either read from a basal, multiple copies of trade books, or big books. Instruction is activated with a discussion led by the teacher to build or review any background knowledge necessary to scaffold future learning. Comprehension strategies are taught and practiced at this time.  Comprehension strategies are taught and practiced at this time.  Teacher reads aloud, introduces new skills, introduces new spelling words, conducts word wall activities, assigns partners for paired reading, and uses a cooperative learning structure to discuss a story.  Mobile laptop labs  Professional development (phonics, writing, technology, and general educator/special educator cross-training).  Wolf Trap-Early Learning Through the Arts K-2 <sup>nd</sup> Reader's/Writer's Theater 3 <sup>rd</sup> -5 <sup>th</sup> Classroom libraries Interactive technology Mobile laptop labs  Books  Digital storytelling Web-based software Classroom libraries  Classroom libraries  Students participate in tiered instruction via
9:00-9:50 Science/ Social Studies Block To build content appropriate vocabulary and prior background knowledge, we utilize classroom library sets, county funded databases, periodicals from the Media Center, and various non-fiction trade books.  9:50-12:20 Reading/Language Arts Block During this block, students are exposed to a wide range of literature. Students either read from a basal, multiple copies of trade books, or big books. Instruction is activated with a discussion led by the teacher to build or review any background knowledge necessary to scaffold future learning. Comprehension strategies are taught and practiced at this time.    Wolf Trap-Early Learning Through the Arts K-2 <sup>nd</sup> Reader's/Writer's Theater 3 <sup>rd</sup> -5 <sup>th</sup> Classroom libraries Interactive technology Mobile laptop labs   Reader's/Writer's Theater 3 <sup>rd</sup> -5 <sup>th</sup> Classroom libraries Interactive technology Mobile laptop labs   Whole
Robuild content appropriate vocabulary and prior background knowledge, we utilize classroom library sets, county funded databases, periodicals from the Media Center, and various non-fiction trade books.  9:50-12:20 Reading/Language Arts Block During this block, students are exposed to a wide range of literature. Students either read from a basal, multiple copies of trade books, or big books. Instruction is activated with a discussion led by the teacher to build or review any background knowledge necessary to scaffold future learning. Comprehension strategies are taught and practiced at this time.  Comprehension strategies are taught and practiced at this time.  Reader's/Writer's Theater 3rd-5th Classroom libraries Interactive technology Mobile laptop labs  30 Minutes Whole Group  Teacher reads aloud, introduces new skills, introduces new spelling words, conducts word wall activities, assigns partners for paired reading, and uses a cooperative learning structure to discuss a story.
knowledge, we utilize classroom library sets, county funded databases, periodicals from the Media Center, and various non-fiction trade books.  9:50-12:20 Reading/Language Arts Block During this block, students are exposed to a wide range of literature. Students either read from a basal, multiple copies of trade books, or big books. Instruction is activated with a discussion led by the teacher to build or review any background knowledge necessary to scaffold future learning. Comprehension strategies are taught and practiced at this time.  Wolf Trap-Early Learning Through the Arts K-2 <sup>nd</sup> Reader's/Writer's Theater 3 <sup>rd</sup> -5 <sup>th</sup> Classroom libraries Interactive technology Mobile laptop labs  30 Minutes Whole Group  Teacher reads aloud, introduces new skills, introduces new spelling words, conducts word wall activities, assigns partners for paired reading, and uses a cooperative learning structure to discuss a story.
databases, periodicals from the Media Center, and various non-fiction trade books.  9:50-12:20 Reading/Language Arts Block During this block, students are exposed to a wide range of literature. Students either read from a basal, multiple copies of trade books, or big books. Instruction is activated with a discussion led by the teacher to build or review any background knowledge necessary to scaffold future learning. Comprehension strategies are taught and practiced at this time.  **Through the Arts K-2 <sup>nd</sup> Reader's/Writer's Theater 3 <sup>rd</sup> -5 <sup>th</sup> Classroom libraries Interactive technology Mobile laptop labs  **30 Minutes** Whole** Group** Teacher reads aloud, introduces new skills, introduces new spelling words, conducts word wall activities, assigns partners for paired reading, and uses a cooperative learning structure to discuss a story.  **Interactive technology Mobile laptop labs**  **Professional development (phonics, writing, technology, and general educator/special educator cross-training).  Wolf Trap-Early Learning Through the Arts K-2 <sup>nd</sup> Reader's/Writer's Theater 3 <sup>rd</sup> -5 <sup>th</sup> Classroom libraries Interactive technology Mobile laptop labs  **30 Minutes** Whole** Group** Teacher reads aloud, introduces new skills, introduces new spelling words, conducts word reading, and uses a cooperative learning structure to discuss a story.
9:50-12:20 Reading/Language Arts Block  9:50-12:20 Reading/Language Arts Block  During this block, students are exposed to a wide range of literature. Students either read from a basal, multiple copies of trade books, or big books. Instruction is activated with a discussion led by the teacher to build or review any background knowledge necessary to scaffold future learning.  Comprehension strategies are taught and practiced at this time.  Classroom libraries Interactive technology Mobile laptop labs  30 Minutes Whole introduces new spelling words, conducts word Group wall activities, assigns partners for paired reading, and uses a cooperative learning structure to discuss a story.
9:50-12:20 Reading/Language Arts Block  During this block, students are exposed to a wide range of literature. Students either read from a basal, multiple copies of trade books, or big books. Instruction is activated with a discussion led by the teacher to build or review any background knowledge necessary to scaffold future learning. Comprehension strategies are taught and practiced at this time.    Wolf Trap-Early Learning Through the Arts K-2 <sup>nd</sup> Reader's/Writer's Theater 3 <sup>rd</sup> -5 <sup>th</sup> Classroom libraries Interactive technology Mobile laptop labs   Teacher reads aloud, introduces new skills, introduces new spelling words, conducts word Group   wall activities, assigns partners for paired reading, and uses a cooperative learning structure to discuss a story.
During this block, students are exposed to a wide range of literature. Students either read from a basal, multiple copies of trade books, or big books. Instruction is activated with a discussion led by the teacher to build or review any background knowledge necessary to scaffold future learning. Comprehension strategies are taught and practiced at this time.  **Through the Arts K-2 <sup>nd</sup> Reader's/Writer's Theater 3 <sup>rd</sup> -5 <sup>th</sup> Classroom libraries Interactive technology Mobile laptop labs  **30 Minutes** Teacher reads aloud, introduces new skills, introduces new spelling words, conducts word Group** Wall activities, assigns partners for paired reading, and uses a cooperative learning structure to discuss a story.  **Through the Arts K-2 <sup>nd</sup> Reader's/Writer's Theater 3 <sup>rd</sup> -5 <sup>th</sup> Classroom libraries Interactive technology Mobile laptop labs  **EBOOKS** Digital storytelling Web-based software Classroom libraries** Clas
literature. Students either read from a basal, multiple copies of trade books, or big books. Instruction is activated with a discussion led by the teacher to build or review any background knowledge necessary to scaffold future learning. Comprehension strategies are taught and practiced at this time.    Wolf Trap-Early Learning Through the Arts K-2 <sup>nd</sup> Reader's/Writer's Theater 3 <sup>rd</sup> -5 <sup>th</sup> Classroom libraries Interactive technology Mobile laptop labs    30 Minutes   Teacher reads aloud, introduces new skills, introduces new spelling words, conducts word Whole   wall activities, assigns partners for paired reading, and uses a cooperative learning structure to discuss a story.
trade books, or big books. Instruction is activated with a discussion led by the teacher to build or review any background knowledge necessary to scaffold future learning. Comprehension strategies are taught and practiced at this time.  Comprehension strategies are taught and practiced at this time.  Through the Arts K-2 <sup>nd</sup> Reader's/Writer's Theater 3 <sup>rd</sup> –5 <sup>th</sup> Classroom libraries Interactive technology Mobile laptop labs  Comprehension strategies are taught and practiced at this time.  Classroom libraries Interactive technology Mobile laptop labs  Comprehension strategies are taught and practiced at this time.  Classroom libraries Endows Classroom libraries Classroom libraries Structure to discuss a story.
discussion led by the teacher to build or review any background knowledge necessary to scaffold future learning.  Comprehension strategies are taught and practiced at this time.  Wolf Trap-Early Learning Through the Arts K-2 <sup>nd</sup> Reader's/Writer's Theater 3 <sup>rd</sup> –5 <sup>th</sup> Classroom libraries Interactive technology Mobile laptop labs  30 Minutes Whole introduces new spelling words, conducts word Group wall activities, assigns partners for paired reading, and uses a cooperative learning structure to discuss a story.  cross-training).  Wolf Trap-Early Learning Through the Arts K-2 <sup>nd</sup> Reader's/Writer's Theater 3 <sup>rd</sup> –5 <sup>th</sup> Classroom libraries  Digital storytelling Web-based software Classroom libraries
background knowledge necessary to scaffold future learning.  Comprehension strategies are taught and practiced at this time.  Wolf Trap-Early Learning Through the Arts K-2 <sup>nd</sup> Reader's/Writer's Theater 3 <sup>rd</sup> –5 <sup>th</sup> Classroom libraries Interactive technology Mobile laptop labs  30 Minutes Whole introduces new spelling words, conducts word Group wall activities, assigns partners for paired reading, and uses a cooperative learning structure to discuss a story.  Wolf Trap-Early Learning Through the Arts K-2 <sup>nd</sup> Reader's/Writer's Theater 3 <sup>rd</sup> –5 <sup>th</sup> Classroom libraries Digital storytelling Web-based software Classroom libraries
Comprehension strategies are taught and practiced at this time.  Through the Arts K-2 <sup>nd</sup> Reader's/Writer's Theater 3 <sup>rd</sup> –5 <sup>th</sup> Classroom libraries Interactive technology Mobile laptop labs  **Books** **Whole** Introduces new skills, introduces new skills, introduces new spelling words, conducts word **Whole** **Group**  Web-based software reading, and uses a cooperative learning structure to discuss a story.  Through the Arts K-2 <sup>nd</sup> Reader's/Writer's Theater 3 <sup>rd</sup> –5 <sup>th</sup> Classroom libraries  Digital storytelling Web-based software Classroom libraries
time.  Reader's/Writer's Theater  3 <sup>rd</sup> -5 <sup>th</sup> Classroom libraries Interactive technology Mobile laptop labs  30 Minutes  Teacher reads aloud, introduces new skills, introduces new spelling words, conducts word Group wall activities, assigns partners for paired reading, and uses a cooperative learning structure to discuss a story.  Reader's/Writer's Theater 3 <sup>rd</sup> -5 <sup>th</sup> Classroom libraries  EBooks Digital storytelling Web-based software Classroom libraries
3rd_5th Classroom libraries Interactive technology Mobile laptop labs  30 Minutes Whole introduces new spelling words, conducts word Group wall activities, assigns partners for paired reading, and uses a cooperative learning structure to discuss a story.  Classroom libraries Classroom libraries
Classroom libraries Interactive technology Mobile laptop labs  30 Minutes Whole introduces new spelling words, conducts word Group wall activities, assigns partners for paired reading, and uses a cooperative learning structure to discuss a story.  Classroom libraries Digital storytelling Web-based software Classroom libraries
Interactive technology Mobile laptop labs  30 Minutes Whole Interactive technology Mobile laptop labs  eBooks Digital storytelling Web-based software reading, and uses a cooperative learning structure to discuss a story.  Interactive technology Mobile laptop labs  eBooks Digital storytelling Web-based software Classroom libraries
Mobile laptop labs  30 Minutes Teacher reads aloud, introduces new skills, Whole introduces new spelling words, conducts word wall activities, assigns partners for paired reading, and uses a cooperative learning structure to discuss a story.  Mobile laptop labs  eBooks Digital storytelling Web-based software Classroom libraries
Teacher reads aloud, introduces new skills,   eBooks
Whole introduces new spelling words, conducts word wall activities, assigns partners for paired reading, and uses a cooperative learning structure to discuss a story.  Digital storytelling Web-based software Classroom libraries
Group       wall activities, assigns partners for paired reading, and uses a cooperative learning structure to discuss a story.       Web-based software Classroom libraries
reading, and uses a cooperative learning structure to discuss a story.  Classroom libraries
structure to discuss a story.
· · · · · · · · · · · · · · · · · · ·
60 Minutes Students participate in tiered instruction via I eveled texts in a variety
biddents participate in tiered instruction via
Small Early Intervention Program models, peer of content areas.
Group tutoring, and individualized activities during Mobile laptop labs
independent center rotations. Small group eBooks
instruction relates to the whole group lesson. Table mount projectors
Students take turns using various reading aloud
techniques. Assistance is provided with
developing fluency, phonics, vocabulary, and
comprehension.
60 Minutes The writing block provides students with a Professional development
Writing model that is sequential and consistent: 1) (writing and genres)
Block Prewriting-Students brainstorm to generate Mobile laptop labs
ideas for writing using charts, story webs, and Table mount projectors
graphic organizers 2) Rough Draft-Students
record their ideas without the distraction of

Current Instructional Schedule	Literacy Plan Strategies
making mistakes in grammar, spelling,	
capitalization 3) Peer Editing-Classmates share	
rough drafts and make suggestions for	
improvement 4) Revising-Students use the	
suggestions from classmates to make additions	
or clarify details 5) Editing-Students work with	
the teacher or peers to correct all mistakes in	
grammar and spelling 6) Final Draft–Students	
discuss final draft with the teacher who offers	
feedback 7) Publishing-Students publish their	
writing and may make a personal portfolio or	
send their work to local newspapers or	
children's magazines for publication.	
12:15-1:15 – Lunch, Recess, and Related Instructional Time	
1:15-2:00 – Specials	Classroom Libraries
2:00-2:20 – Related Instructional Time	Classroom Libraries
	eBooks
	Media Center books
2:45- 4:45 Extended Learning	Saturday Academy for
Grades 3 <sup>rd</sup> and 5 <sup>th</sup> participate in remediation for Math,	students in 2 <sup>nd</sup> and 4 <sup>th</sup>
Language Arts, and Reading. Class sizes are currently 18:1.	grades focused on writing
Students begin in October and end in March. They meet two	Author's visit
times per week. The program focuses on test preparation.	Digitally published books

## c. Strategies and Materials to Support Literacy Plan (existing and proposed) to Include Technology (5 points)

Palmetto has numerous resources and activities to support literacy in our classrooms including: guided reading lessons, differentiation based on process and product (EIP reading and math), web-based reading materials, interactive whiteboards, common assessments in reading/writing, monitoring and analyzing student work in professional learning communities. Further, we offer specialized services and supports to address the needs of students with disabilities, such as inclusion and collaboration classes and multi-sensory devices/assistive technology. Our media center hosts special events such as Reading is Grand (Grandparent Guest

Readers), Twelve Days of Reading, Reading for the Cure, Read Across America Day, and Reading Paws. Other school-wide initiatives include Mystery Readers, Read with the Principal, and classroom-themed book/character dress up day. For our parents, we offer study skills workshops, EIP Reading Parent Orientation, Literacy Night, and Transitioning to the Next Grade Level. In addition, we have a Title I Parent Resource Room that has many books, games, reproducible activities, electronic instructional devices, and informational pamphlets for parents, internet access, and a Parent Liaison who provides assistance to parents as needed.

The table below highlights the literacy strategies based on our areas of concern that we will implement to achieve Striving Reader project goals.

	Striving Readers Literacy Plan			
(All Needs Address the African American, ELL, and SWD Subgroups)				
Reading	Saturday Academy Enrichment – Published author visits			
	Digital storytelling			
	eBook subscriptions			
	Classroom libraries (leveled readers / content areas)			
	School-wide / Home novel study			
	Books in audio format (including bilingual)			
	Table mount projectors			
W	Woodruff Arts Program - Wolf Trap (K-2)			
	Woodruff Arts Program - Reader's/Writer's Theater			
	Saturday Enrichment Academy – Students will commercially / digitally			
	publish books			
Writing	Mobile laptop computer labs			
	Larger/oversized keyboards for primary students and students with			
	disabilities			
	Table mount projectors			
Listening and Speaking	Saturday Enrichment Academy – Published author visits			
	Classroom libraries (leveled readers / content areas)			
	School-wide / Home novel study			
	Books in audio format (including bilingual)			
	Table mount projectors			

Home-School	Books in audio format (including bilingual)
Connection	Family literature celebration
	Talk system for interpreting English to Spanish
	General Educator / Special Educator cross-training
	Technology training (interactive whiteboards, digital storytelling, table
Staff	mount projectors,
Development	Phonics instruction
	Writing instruction
	National and local literacy conferences

#### d. Project Procedures and Supports (5 points)

The table below summarizes our tiered instruction model as detailed in section III.B.b. as a sample schedule where all of our students receive at a minimum 2.5 hours of literacy instruction daily. This sample schedule supports our Response to Intervention approach.

Students in K-5 <sup>th</sup> Grade	Personnel	Literacy Strategies
Tier I – Core Curriculum (2.5	General Education Teachers,	School-wide Novel Study
hours)	Kindergarten Paraprofessionals	Woodruff Arts Programming
		Classroom Libraries
		Professional Development in
		Phonics and Writing
Tier II – Strategic Intervention /	General Education Teachers,	Saturday Enrichment Academy
Information Collaboration (30-45	Kindergarten Paraprofessionals,	Subscription Databases
minutes)	Media Specialist, Therapy Dog	• eBooks
	Handler, and the School	Digital Storytelling
	Technologist	Mobile Laptop Computer Labs
Tier III – Intensive Intervention /	General Education Teachers and	Books in Audio Format
Student Support Team (40-50	Paraprofessionals, Reading	Technology
minutes)	Endorsed Certified Teachers, EIP	
	Reading Teacher, ESOL Teacher	
Tier IV – Core Curriculum (time	Special Education Teachers,	All of the above
determined by IEP)	Speech Language Pathologist,	Teacher Cross-Training
	and General Education Teachers	

#### e. Professional Learning Strategies Identified on the Basis of Documented Needs (5 points)

The table below highlights the professional learning that we conducted within the past year.

Professional Learning Topic	PL Hours	% of Staff Attending
Differentiation of Instruction To Meet The Needs	55	92%
of All Learners		
Truth In Grading	2	100%
Creating a Standards Based Classroom	55	100%
Improving Math Instruction for all Students	4	92%
Great Educational Websites for Learning	2	100%
STEP 2 Achieve Training	10	100%
Building Genuine Relationships	55	100%
How To Use The eBeam to Enhance The Delivery of Quality Instruction	1	10%
How To Use Progress Monitoring to Improve Instruction	10	92%
	10	1000/
WOW: Working on the Work (Enhancing Student Engagement and Student Work)	10	100%
Critical Friends Workshops	40	10%

At Palmetto, on-going professional learning is critical. We provide all teachers both individualized and group professional learning opportunities including: Creating a Standards-based Classroom, WOW: Working on the Work (Enhancing Student Engagement and Student Work), Differentiation of Instruction To Meet The Needs of All Learners, Critical Friends Groups, Step 2 Achieve, How To Use Progress Monitoring to Improve Instruction, What Great Teachers do Differently, How To Use The eBeam to Enhance The Delivery of Quality Instruction.

Our data shows an increased need for professional learning in several areas of literacy development. Teachers would benefit from a refined understanding of integrating reading and writing in the content areas, phonics, fluency, vocabulary development, interactive technology, and general educator/special educator cross-training, and the implementation of reading strategies and timely interventions through RTI.

Currently, our method of administering Professional Learning is the redelivery of content to staff by the Curriculum Support Teacher, Instructional Coaches, Data Support Specialist, and classroom teachers who attend off-site trainings. With this grant, we will be able to fund additional Professional Learning opportunities through outside entities and continue developing our staff in the above mentioned areas. These staff development needs were determined through our Literacy Team's needs assessment surveys.

# f. Assessment / Data Analysis Plan (5 points)

The table below summarizes Palmetto's current assessment protocol.

Assessment	Purpose	Skills	Frequency
Checkpoints	Diagnostic	Comprehension	4 times per year
Common Formative Assessments	Progress monitoring	Comprehension, Vocabulary, Phonics	Monthly
End of Unit Assessments	Outcome	Comprehension, Vocabulary, Phonics	4 times per year
GKIDS (kindergarten)	Progress monitoring, Outcome	Phonological Awareness, Alphabet knowledge, Concept of Print, Oral Language	4 times per year
Informal Assessments	Progress monitoring	Comprehension, Vocabulary, Phonics	Ongoing
Iowa Test of Basic Skills (ITBS)	Outcome, Screening	Comprehension, Vocabulary	Once per year
Online Assessment Results	Progress monitoring	Comprehension, Vocabulary	Ongoing
Periodic Fluency Assessments	Progress monitoring	Fluency	4 times per year
State Writing assessments (grades 3 and 5)	Outcome	Writing Instruction	Once per year

Protected time is set aside for teachers to meet in our professional learning communities to review student work, analyze data, and make decisions based on assessment results (common

assessments, district assessments, etc.). Further, grade level chairpersons collaborate with members of the administrative team to make decisions after reviewing assessment data.

Our school commits to using the DIBELS Next assessments as part of the Striving Reader project. This assessment tool is needed because we currently do not have an evaluative instrument aligned with phonics instruction. Administrators and teachers will participate in the Georgia Department of Education's professional learning sessions to learn how to administer DIBELS Next assessments and to learn best practices on how to include DIBELS Next in our current assessment protocol.

It is important that we share assessment data with our parents. We receive two copies of student test results. We give one copy to parents through the mail, in student packets, or during parent/teacher conferences. We also send out "user friendly" email messages to further explain the results of our state tests. We offer multiple resources to parents to help them understand their child's assessment data and how to improve performance:

- The interpretation of the test results is provided to parents during conferences and upon request. Our parents can arrange a parent-teacher conference any day of the week, after speaking to the teacher.
- We offer parent workshops for parents to learn how to teach certain strategies at home to assist their children.
- We offer parents the passwords for Study Island, so they can work with their child at home to practice the mastery of the Georgia Performance Standards.
- We promote our Title I Parent Resource Room. It's a place where parents can utilize
  computer programs, check out teaching aids for their children to use at home, and utilize
  learning materials of their choice.

 Parents also meet with the Title I Parent Liaison to acquire additional resources to assist their children.

Palmetto will continue with our current assessment protocol until the district mandates alternative assessments or changes.

# IV. Experience of the Applicant (10 points)

#### A. LEA Initiatives

Fulton County Schools has a strong track record of effectively implementing large, competitive grants at the federal, state, and private foundation level. Examples are included in the table below.

Competitive Grant Title	Funded	Audit Findings
	Amount	
Smaller Learning Communities grant	\$5.2M	No audit findings
Readiness & Emergency Management for Schools grant	\$608,355	No audit findings
Teaching American History grant	\$989,801	No audit findings
Carol M. White Physical Education grant	\$1.5M	No audit findings
Mathematics and Science Partnership grant	\$440,356	No audit findings
Strategic Data Project grant	\$500,000	No audit findings

At the federal level, in 2008, Fulton County Schools received a \$5.2 million Smaller

Learning Communities grant from the U.S. Department of Education to develop career-focused academies in four high-need high schools, including the targeted Creekside High School. The initiative has been successful; participating schools have seen increased student proficiency on the state tests, increased graduation rates, and increased enrollment in postsecondary education the year following graduation. Other competitive, federal grant awards include a \$608,355

Readiness and Emergency Management for Schools grant in 2009, a \$1 million Teaching

American History grant in 2008, and a \$1.5 million Carol M. White Physical Education Program grant in 2004. At the state level, FCS has received multiple Mathematics and Science

Partnership Program grants from the Georgia Department of Education – the current grant valued

at \$440,356. Further, Fulton County Schools received a Strategic Data Project grant valued at approximately \$500,000 from the Center for Education Policy Research at Harvard University. The Strategic Data Project, funded by the Bill & Melinda Gates Foundation, is a national education initiative to help school district and state leaders increase student achievement and attainment through data-informed decision-making.

## **B.** Initiatives Implemented Without Outside Funding Support

FCS has developed and implemented numerous education programs designed to increase student achievement using general operating funds. These programs attend to the delivery of student-focused instruction, ongoing assessment, use of data, and continuous improvement. Our benchmark assessment program, known as Checkpoints, assesses student mastery of the Georgia Performance Standards (GPS) in a pre-test/post-test format each semester. Teachers and principals have easy access to Checkpoints data for formative instructional planning, as well as placement of students within the on-level, advanced or accelerated curriculum through an online Student Achievement Management System (SAMS). Teachers access SAMS to support instructional practices through pacing guides, units, lesson plans and instructional resources for all curricular areas and grade levels. The utilization of these formative assessments and the analysis of student-specific data have enabled teachers to implement differentiated learning strategies to improve student achievement. Since initial implementation of the GPS, tools such as Checkpoints and SAMS have helped the district demonstrate steady gains in the percentage of students meeting and exceeding state standards in all grades and subjects.

## C. Capacity to Coordinate Resources

As demonstrated through our history with successful implementation of multiple federal, state and private grants and internal initiatives, FCS staff and faculty have the capacity and

expertise to successfully implement large, complex initiatives. FCS will implement the proposed Striving Reader project on time and within budget. The FCS management team has extensive experience working across departments and schools as well as with external partners to achieve project goals. Staff members from partnering organizations, i.e., United Way, Sheltering Arms, and the Woodruff Arts Center, all have experience implementing complex projects that are time and budget constrained.

### D. Sustainability of Initiatives Implemented by the LEA

FCS is committed to the Striving Reader project and values the need to provide high-quality literacy support to targeted schools. Dr. Robert Avossa, the superintendent, has made this initiative a district priority. Establishing the grant committee and conducting needs assessments have provided a solid foundation for FCS' Striving Reader grant and have allowed district and school leaders to plan with the end in mind. That is, the district and targeted schools have established long-term goals and incorporated sustainability considerations into their literacy plans. FCS will sustain programming beyond the grant period by securing funding from a variety of sources. FCS general operating funds will be used to support literacy investments. Title II, Part A funds will help support professional development in literacy. Grant funding from local and national philanthropic organizations will be pursued to sustain the literacy interventions over time. Prospective funders who have a philanthropic focus on supporting literacy initiatives include: Laura Bush 21st Century Librarian Program, National Endowment for the Humanities, The Libri Foundation, The Braitmayer Foundation, The Malone Family Foundation, etc. The local business community also will be solicited for corporate contributions to support literacy interventions, e.g., Dollar General, Verizon, AT&T, Target, Wal-Mart, Sylvan Dell Publishing, Houghton Mifflin Harcourt, Barnes and Noble, ING, Sun Trust, etc.

## V. Resources (10 points)

## A. Coordination with Existing Programs and Family Literacy Services

The district has the capacity to implement with fidelity a large, complex grant like the Striving Reader Comprehensive Literacy Project and align resources to complement existing funding streams. FCS is not included in the state's Race to the Top grant, nor does it receive any School Improvement Grant funding. Thus, FCS is currently not implementing any district-wide, federally-funded reform initiatives that might absorb limited capacity within schools. The targeted schools are willing and excited about implementing a Striving Reader grant. The table below summarizes select state and federal funding received by the district and allocated to the targeted schools and centers.

Resources Available	Title I Funds	Title II Funds	Bright From the Start Funds
Fulton County Schools	\$20,685,036	\$2,330577	\$5,650,000
Bear Creek MS	\$287,040	n/a	n/a
Bethune ES	\$197,440	n/a	\$98,530
Campbell ES	\$248,320	n/a	\$59,806
Creekside HS	n/a	n/a	n/a
E.C. West ES	\$162,134	n/a	\$158,336
Love T. Nolan ES	\$200,640	n/a	\$109,071
McClarin HS	\$76,480	n/a	n/a
Oakley ES	\$196,160	n/a	\$59,806
Palmetto ES	\$132,160	n/a	\$109,071
Sheltering Arms (4 centers)	n/a	n/a	\$473,308

**Title I** is a federally funded program designed to ensure that all children have a fair, equal, and significant opportunity to obtain a high-quality education and reach, at a minimum, proficiency on challenging state academic standards and state academic assessments. The district's Title I Office provides Title I schools with extensive technical assistance on the appropriate use of funds to comply with federal funding rules and regulations to ensure that

funds supplement and not supplant existing resources. Title I funding will complement Striving Reader investments in literacy. Title II funding is held at the district level and supports all schools; individual schools do not receive a Title II allocation. The purpose of Title II, Part A is to increase the academic achievement of all students by helping schools and districts improve teacher and principal quality and ensuring that all teachers are highly qualified. Priorities for the district's Title II, Part A funding include: moving all non-highly qualified teachers to highly qualified status within an appropriate timeframe, assisting special education teachers with gaining the content knowledge necessary to add content concentrations to their certificates, revising procedures for selecting and retaining professionally certified and highly qualified teachers, and supporting professional development activities aimed at building teacher and principal effectiveness. The purpose of Title II, Part D is to improve student academic achievement through the use of technology in elementary schools and secondary schools. Title II, Part D formula grants for 2010–2011 created a scaffold upon which the Striving Reader Grant can continue to build. Besides having basic literacy skills, today's students also need technology skills for communicating, investigating, accessing and using information, computing, thinking critically about messages inherent in new media, and understanding and evaluating data. Georgia Department of Early Care and Learning (**Bright from the Start**) is responsible for meeting the child care and early education needs of Georgia's children and their families. Currently, FCS' Pre-K program provides 6.5 hours of instructional time, five days per week, and 160 days per year for eligible children. The school district receives state lottery funding through Bright from the Start to pay for classroom teachers, equipment, materials, and supplies to support its Pre-K program. The portion of the Pre-K grant funds that are allocated to the school level budgets are for teacher and teacher assistant salaries, substitutes, and benefits. The district also allocates

funds to school budgets for instructional materials and supplies, field trips and postage. The remaining Pre-K grant funds are kept at the district level for distribution to schools as needed and for support of students, parent involvement, teachers, and classrooms. Bright from the Start funding for the Sheltering Arms early learning centers covers teacher and assistant salaries and benefits, instructional materials and supplies, and other non-instructional costs.

Federal funding from Title I and II as well as state funding from Bright from the Start will complement investments made with Striving Reader funds to ensure alignment with student needs. FCS will incorporate Striving Reader plans and funds into its annual planning and review process in order to ensure funds are used to supplement, not supplant, Federal, state or local funds and to ensure alignment of resources. As schools submit their School Improvement Plans coupled with their Title I and Title II Plans to their Area Superintendents and to the Assistant Superintendent for Curriculum and Support for review, close attention will be paid to the alignment of identified student needs, instructional strategies to address the needs, timelines for implementation and monitoring, and budgets, to ensure that all resources are focused and converge to support student achievement in the area of literacy and will not be used to supplant public funds. Area Superintendents provide feedback to schools on drafts and must sign-off on the final versions of the school plans.

### VI. Management Plan and Key Personnel (10 points)

Administrators, faculty members and program staff from FCS, United Way, Sheltering Arms and Woodruff Arts Center have the capacity and expertise to successfully implement our Striving Reader grant. Qualifications for key personnel are laid out below.

## A. Management Plan and Key Personnel Responsible for Grant Implementation

The FCS management team has extensive experience working across departments and with external partners to achieve project goals and thus will implement the proposed project on time and within budget. Faculty from partnering institutions all have experience implementing complex projects that are time and budget constrained. The following individuals are qualified for their role and committed to improving literacy in targeted schools and early learning centers. The full time equivalent (FTE) for Fulton County Schools' staff to implement the grant is included in parentheses.

<u>Dr. Robert Avossa – FCS Superintendent (0.025 FTE)</u> – will be ultimately responsible for grant implementation. Dr. Avossa will keep the Fulton County Board of Education briefed on grant progress and results and will allocate the necessary resources to ensure fidelity of implementation. Dr. Avossa received his Ph.D. from Wingate University.

<u>Dr. Linda Anderson – FCS Deputy Superintendent Instruction (0.05 FTE)</u> will chair the Striving Reader Governing Board and provide strategic oversight for grant implementation. Dr. Anderson reports directly to the Superintendent; she received her Ph.D. in Educational Leadership from Mercer University.

Amy Krause – FCS Assistant Superintendent Curriculum and Support (0.10 FTE) will be accountable for the Striving Reader grant and will supervise the Striving Reader Project Director to integrate proposed strategies and supports with other system processes to ensure alignment.

Ms. Krause has served as the district's liaison on several literacy initiatives including Reading Recovery with Georgia State University and Reading First with the Georgia Department of Education. As a former reading specialist in the state of Alabama, Ms. Krause understands the components of a balanced literacy approach. Ms. Krause holds a Specialist degree in Educational

Leadership and a Master of Arts in Education with a concentration in Early Childhood and also Administration and Instructional Supervision.

Dr. Vic Shandor – Instructional Area Superintendent (0.1 FTE) is the Instructional Area Superintendent for the Creekside cluster of schools—the main feeder pattern in this grant. He will serve on the Striving Reader Governing Board and will ensure vertical alignment of curriculum and professional learning across Striving Reader schools. In his capacity as a member of the FCS Executive Leadership team, Dr. Shandor will communicate best practices to schools across the district to support sustainability of Striving Reader strategies. Dr. Shandor holds a Master's degree in Special Education and an Ed.D. in Educational Leadership. Larry Wallace – FCS Striving Reader Project Director (1.0 FTE) will coordinate the Striving Reader project and manage the grant budget. Mr. Wallace will serve as a bridge among the schools and the functional areas involved. Externally, he will liaise with project partners on an operational level and will work collectively with partners to ensure their services are integrated into the project design. Mr. Wallace has most recently served as Project Director for the district's \$5.2 million Smaller Learning Communities grant. He has extensive experience managing complex projects, involving multiple partners, with significant reporting requirements. Mr. Wallace holds a Master of Arts in Education with a concentration in Instructional Technology and a Specialist in Education with a concentration in Educational Leadership. <u>Katrina Mitchell – UWMA Senior Director, Education</u> will serve on the Striving Reader Governing Board. Ms. Mitchell is responsible for coordinating all professional learning for Sheltering Arms faculty and FCS Pre-K teachers in targeted elementary schools. Amy Hobart – Sheltering Arms Director of Early Care and Education will sit on the Governing Board and act as liaison for the Sheltering Arms Striving Readers component. Ms. Hobart

designs and delivers training to enhance the effectiveness of the Sheltering Arms teaching and family support staff based on national competency goals and indicators in early education, and provides program-level consultation and training to build the capacity of the center management teams in developmentally appropriate practice.

<u>Carol Jones – Woodruff Arts Center, Alliance Theatre - Director of Institute for Educators and Teaching Artists</u> will serve on the Striving Reader Governing Board and is responsible for coordinating all professional learning for teachers participating in the Alliance Theatre's literacy-based programs Pre-K – 2 Georgia Wolf Trap Early Learning Through the Arts, Reader's Theatre, and Collision Plus.

## **B.** Commitment to Implementation Plan

The individuals named in the table below support the district's Striving Reader grant proposals and are committed to implementing grant strategies and activities with fidelity. The Instructional Area Superintendents are champions of the Striving Reader grant because it provides more focused attention to targeted schools' literacy needs.

	Individual Responsible	Supervisor
Site-Level Coordinators - Fulton 6	County Schools	
Bear Creek MS	Darron Franklin – Principal	Vic Shandor – Instructional Area
		Superintendent
Bethune ES	Zina Rhodes – Principal	Iris Moran – Instructional Area
		Superintendent
Campbell ES	Denine Cadet - Principal	Vic Shandor – Instructional Area
		Superintendent
Creekside HS	Earnest Killum – Principal	Vic Shandor – Instructional Area
		Superintendent
Evoline C. West ES	Catherine Smith – Principal	Vic Shandor – Instructional Area
		Superintendent
Love T. Nolan ES	Chandra Lemons – Principal	Iris Moran – Instructional Area
		Superintendent
McClarin HS	Anita Lee – Principal	Susan Dorenkamp – Instructional
		Area Superintendent
Oakley ES	Vonnie Thompson - Principal	Vic Shandor – Instructional Area
		Superintendent
Palmetto ES	Carlene Millen - Principal	Vic Shandor – Instructional Area
		Superintendent

	Individual Responsible	Supervisor								
Site-Level Coordinators - Sheltering Arms										
East Point Center	Kathy Bolling – Acting Director	Bernice Paschal – Program Coordinator								
Oakley Township Center	Ron McNair – Center Director	Bernice Paschal – Program Coordinator								
Stonewall Tell Center	Rosalyn Williams – Center	Lee Shaw – Program								
	Director	Coordinator								
Welcome All Center	Linda Rhea – Center Director	Bernice Paschal – Program								
		Coordinator								
Professional Learning	Lisa McDermott - Facilitator	Karen Cox – Executive Director,								
Coordinator		Professional Learning								
Instructional Technology	Mindy Ramon - IT Training	Kathy Politis – Director,								
Coordinator	Support Coordinator	Instructional Technology								
Literacy Assessment Coordinator	Mary Rulo – Support Specialist,	Sherrie Moss – Director, ELA								
-	ELA									
Purchasing	Professional Assistant	Larry Wallace – Striving Reader								
		Project Director								

## VII. Sustainability Plan (10 points)

Fulton County Schools' Striving Reader grant can serve as a blueprint that can be scaled and replicated to build principal, early learning site director and teacher capacity to improve literacy achievement for all of our students from birth through 12<sup>th</sup> grade. Our targeted schools and Sheltering Arms' early learning centers will become demonstration sites for how to systemically align multiple funding sources to improve literacy across all content areas. The district will create the Striving Reader Governing Board comprised of key personnel from the central office, targeted schools, United Way, Sheltering Arms, and the Woodruff Arts Center. The governing board, chaired by Dr. Anderson, will meet biannually to review program data, assess results, monitor progress toward goals and sustain program outcomes over time. Board members will serve as ambassadors to share best practices at local and state literacy forums. Through the district's experience with other large-scale initiatives, it has developed a healthy appetite for data analysis and program improvement. For example, annual evaluations of the Smaller Learning Communities grant have pushed participating schools to reconsider certain approaches and develop new strategies to not only meet grant objectives, but to ensure grant activities become

embedded in schools' strategic plans beyond the life of the grant. These lessons learned will be carried over to the implementation of the Striving Reader grant.

## A. Expanding the Lessons Learned with other Schools and New Teachers

A goal of the Striving Reader grant is to identify best practices at participating schools and share those strategies with schools throughout the district to ensure sustainability. At the district level, the communication of best practices will be the responsibility of the Instructional Area Superintendent (Dr. Vic Shandor) and the Project Director. Participating schools will share lessons learned at the district's annual Best Practices Conference for teachers, instructional staff and school leaders. In addition, participating schools will be expected to share their experiences with all schools and divisions within the district through technical assistance workshops, school site visits, and administrative staff meetings. For example, teachers of English learners in Striving Reader schools can demonstrate through lesson plans how they scaffold instruction by using best practices for EL when developing oral language, reading skills, and writing.

## B. Extending the Assessment Protocol Beyond the Grant Period

Beyond the life of the grant, the Dynamic Indicator of Basic Early Literacy Skills (DIBELS Next) and Scholastic Reading Inventory (SRI) can be used to provide essential data for all students. Not only does DIBELS Next provide a fluency measure, it also assesses early phonemic awareness and first sound fluency of an individual student. The SRI provides benchmark assessments for the identification of students' reading skills; SRI guides teachers to differentiate and offer intervention strategies for struggling students. Students receive a Lexile score based on the comprehension of a text which has an equivalent reading level. Once a student masters one level, the program gives another reading passage at a higher level. Media centers categorize books by their Lexile levels; therefore, SRI helps match the reader to the

appropriate text for 75% reading accuracy rate. An accuracy rate ensures that appropriate challenge is built in, but the level of frustration for the student will be low. The grant-sponsored professional development for DIBELS Next and SRI will ensure that all staff in targeted schools will be trained in the use of these assessments.

### C. Extending the Professional Learning Practices beyond the Grant Period to New Staff

UWMA will provide Sheltering Arms early learning teachers and FCS Pre-K teachers with the skills and knowledge to enhance the early language, literacy, and pre-reading development of young children, particularly those from low income families, through strategies and professional development that are grounded in scientifically-based reading research and family literacy. The professional development plan systematically addresses early literacy skills essential to future reading success by providing seminars, field trips to model classrooms, study groups, inclassroom coaching, summer institute and local and national conferences. The success of UWMA's programs can be measured by the quality of the classroom environment, child outcomes that assess the main skills predictive of reading success, the use of valid assessment instruments, and the professional learning opportunities provided to teachers. Aspects of the Striving Reader professional learning practices delivered by United Way that will be continued beyond the grant period include: enhancing classroom learning environments, providing teachers with new ways to help children improve their language, providing coaching and early literacy training for teachers to help them fully integrate literacy throughout their classrooms, engaging families in their child's early reading experiences to reinforce these skills at home.

As Striving Reader schools bring on new staff in future years, literacy training will be provided as part of new teacher development. Curriculum contacts (High School Department Chairs, Middle School Coordinators, and Elementary Curriculum Support Teachers) will provide

opportunities for new teachers to learn grant-funded strategies, such as those learned through the partnership with the Woodruff Arts Center, and use resources during the first two years of induction as a part of each school's new teacher support program. These programs support the new teacher's transition into the school. An assigned mentor teacher will work with new staff as they begin to plan and implement instructional strategies that support the school's literacy plan.

### D. Sustaining Technology beyond the Grant Period

On November 8, 2011 Fulton County voters extended a one-penny sales tax to upgrade technology in classrooms and build new schools. The SPLOST (Special Purpose Local Option Sales Tax) education tax is expected to raise \$912 million for Fulton County school improvements over its five-year lifetime. The SPLOST proposal calls for technology enhancements, particularly in the areas of wireless, mobile learning devices for student use, updated video and audio recording tools, improved and expanded distance learning for students, virtual space for digital student work, interactive classroom websites with curriculum resources and assignments, updated equipment for technology and career-oriented classes, teacher/student communication and collaboration tools, and online professional learning resources for staff. The district's technology plan will help sustain the Striving Reader investments made in educational technology.

#### **VIII.** Evaluation – Assurance of Compliance with GADOE Requirements

Fulton County Schools will adhere to all OMB, EDGAR, GPRA, GADOE Performance Measures, and grant evaluation requirements. The district will prepare, according to GADOE requirements, an annual evaluation report by June 30<sup>th</sup> each year to document progress towards achieving grant goals.

# IX. Appendices

- A. Comprehensive Literacy Needs Assessment
- B. Literacy Plan
- C. Letter of Support United Way of Metropolitan Atlanta
- D. Letter of Support Sheltering Arms
- E. Letter of Support Woodruff Arts Center
- F. School Level Data for all Schools in FCS
- G. ITBS 2010 Results
- H. Reading / English Language Arts AMO Results
- I. Map of Targeted Early Learning Centers and Schools
- J. Striving Reader Comprehensive Literacy Grant Specific Program Assurances
- K. Letter of Support Palmetto

## A. Comprehensive Literacy Needs Assessment

The district does not have a single needs assessment document that reflects all of the data collection and analysis that was performed for this grant. The core grant committee from the central office plus the faculty and administrators in the targeted schools and centers reviewed a variety of data sources as part of the needs assessment process including:

- Criterion-Referenced Competency Tests (CRCT) performance data for elementary and middle school students
- End of Course Tests (EOCT) performance data for high school students
- 3<sup>rd</sup>, 5<sup>th</sup>, and 8<sup>th</sup> grade Writing Assessments
- Graduation data for high school students
- Iowa Tests of Basic Skills (ITBS) for 3<sup>rd</sup>, 5<sup>th</sup>, and 8<sup>th</sup> graders
- Checkpoints formative assessment data
- Title I Plans
- School Improvement Plans
- Intensive School Plans
- Socio-economic data
- AYP data
- Mobility data
- Attendance data
- Discipline data
- Pre-K waiting lists
- Preschool Special Education (PSE) classroom data
- Georgia Pre-K work sampling data

#### **B.** Literacy Plan

Fulton County Schools does not have a documented literacy plan that can be attached to this grant. The literacy leadership through the English/Language Arts Department references research to determine best practice in literacy instruction. The foundational documents are the reports from the Carnegie Corporation: *Time to Act: An Agenda for Advancing Adolescent Literacy for College and Career Readiness*, 2010; Writing Next: Effective Strategies to Improve Writing of Adolescents in Middle and High School Literacy, 2006; Reading Next: A Vision for Action and Research in Middle and High School Literacy, 2004. For the primary grades, the work of Donald Graves, Lucy Calkins, Richard Allington, Ralph Fletcher, Fountas and Pinnell, and others, form the framework for literary instruction.

A balanced literacy approach through Writer's and Reader's Workshops (Shared Reading and Interactive Read Aloud, Mini Lesson, Teacher Modeling, Student Writing and Teacher Conferencing, and Sharing) has been the instructional focus of the English/Language Arts Department. Because the systemic approach to literacy was fragmented with varieties of writing and reading programs, we have adopted the workshop approach for K-12 Language Arts classes.

The CRCT is designed to measure how well students acquire the skills and knowledge described in the Georgia Performance Standards. The reading class is additional to the Language Arts class that every student takes. The middle school reading course is skills driven. The students perform poorly on comprehension, vocabulary, and fluency elements in reading. While certification satisfies minimum requirements to teach the course, the students often continue to receive instruction in traditional pedagogy that did not work the first several times. The younger students come to school with limited schema of reading readiness, such as reading left to right and top to bottom, and their connections may never reach text to self or text to text connections.

These poor readers need connections to reading other than verbal/linguistics; they need music and art and kinesthetic intelligence activation, not to mention the technology connections.

Classes are encouraged to create Reader's Theater presentations so that students are often on their feet and addressing the listening/speaking/viewing standards.

To complement the work in the anthologies, students read novels assigned to each grade level. Unfortunately, very little choice is afforded the non-reader. Teachers are advised to teach one novel per semester: the first semester novel study is teacher directed; the second semester novel study is student driven through literature circles or other cooperative forms. The intent is to gradually release the responsibility of instruction from the teacher to the student.

## C. Letter of Support - United Way of Metropolitan Atlanta

**United Way of Metropolitan Atlanta** 

100 Edgewood Avenue, N.E. Atlanta, Georgia 30303 404.527.7200



December 6, 2011

Dr. Robert Avossa Superintendent Fulton County Public Schools 786 Cleveland Avenue SW. Atlanta, GA 30315

Dear Superintendent Dr. Robert Avossa:

I am writing to you as Vice President of Education at United Way of Metropolitan Atlanta to express our support for Fulton County's application for the Striving Readers Comprehensive Literacy Project. For more than 10 years, United Way of Metropolitan Atlanta has supported the early childhood community through Smart Start and invested in initiatives like Early Reading First, a USDOE grant program that sustain our education goals to see that children enter school ready to learn, avoid risky behaviors and graduate prepared for careers.

United Way has long been a leader in early care and education services to parents and children from birth to age five. Smart Start has successfully led the state's efforts to improve and enhance the well-being of Georgia's children and has collaboratively engaged other state agencies, parents, child care providers, local school systems, early childhood professional organizations, children's advocacy groups, the business and philanthropic community, higher education and other stakeholders to serve Georgia's children effectively and efficiently.

United Way has worked collaboratively with local, state and regional organizations in advancing programs, refining innovative ideas into best practice models and incorporating lessons learned from large scale grant-making. Relevant examples are in our early learning community-based partnership initiative and the coordination of the coalition of early childhood advocates and professionals who have implemented four U.S. Department of Education-funded Early Reading First grants.

United Way also has a reputation for thoughtfully and strategically convening stakeholders at state-wide and regional levels. One example is our convocation the Early Education Commission that researched best practices in early learning and the consequent impact on Georgia's economic development. Having identified best practices that result in solution-driven strategies that can be sustained over time, the Commission recommended the creation of the Georgia Early Education Alliance for Ready Students (GEEARS) to ensure that advocacy for early education work continues.

Over the past five years, United Way has invested more than 36 million dollars in local, state and federal funding in support of young children and their families. Included are:

• Grants to early childhood providers to provide scholarships to families to cover child care costs

Visit us online at unitedwayatlanta.org
To find or give help, dial 2.1.1

#### **United Way of Metropolitan Atlanta**

100 Edgewood Avenue, N.E. Atlanta, Georgia 30303 404.527.7200



- Technical assistance to child care centers and training of child care providers to secure and maintain national accreditation
- Intensive professional development of early childhood professionals focused on evidence-based practices so that children to have the necessary skills to enter kindergarten ready to learn
- Support services and resources for families that promote parent leadership, understanding of developmental milestones and prevention of child abuse and neglect
- High quality home visiting that matches interested parents with professionals who provide information and support during a child's first three years
- Partnerships that provide linkages to the K 12 system and the early childhood community
- Opportunities for young children and their families to have quality educational and social experiences that support a successful transition to kindergarten
- Engaging the civic, business and social service community in supporting strategies and initiatives that improve outcomes for early education in Atlanta and throughout Georgia

United Way of Metropolitan Atlanta pledge our support by providing high quality professional learning opportunities based on scientifically based reading research for administrators, teachers, center directors, and family childcare providers. We appreciate this opportunity to partner with Fulton County Public Schools and we enthusiastically endorse the application for the Striving Readers Comprehensive Literacy Project.

Sincerely,

Navella Jean Walker Vice President, Education

Javella Jon Walker, Ph D.

Visit us online at unitedwayatlanta.org
To find or give help, dial 2.1.1

## D. Letter of Support – Sheltering Arms



BOARD OF DIRECTORS Elizabeth C. Richards Chairman T. Shawn Lanier

Vice Chairman
Timothy J. Pakenham
Immediate Past Chairmar
John S. McColl
Treasurer
Holly H. Hughes

Kent E. Blackmon, PMP
W. J. Blane
Bennie Boswell, Jr.
Rhonda Burnough
Gerry Carson
Wendy L. Conover
Darrell Cooper
Vincent Crawford
Blair Curlis
Mark Dvorak
Anthony Embrey
Paige Green
Cathy Hilton
Deva Hissch
Jeff Kammerer
Donna Lowny
Pegui Mariduena
Arthur J. McClung, Jr.
Canditra McLemore
John Mears
Rod Odom
A. Summey Orr III
Lovette Russell
Caryn Schilstra
W. Ross Singleitary II

BOARD OF ADVISORS Dr. James Bland Trey Childress Jocelyn Dorsey Charles F. Easley Sr. Bill Graves John L. Pruitt III

Jaclen Steele

HONORARY BOARD MEMBERS Anne H. Carson Sfiles Y. Conrad Robert H. Gunn Jr. Janet Johnson Virginia S. Williams President / CEO Elaine P. Draeger

www.shelteringarmsforkids.com



Accredited by the National Association for the Education of Young Children and supported by Head Start, United Way, the Georgia Department of Early Care and Learning, and center communities. December 8, 2011

Dr. Robert Avossa Superintendent – Fulton County Schools 786 Cleveland Ave., SW Atlanta, Georgia 30315

Dear Dr. Avossa:

It is an honor to provide this letter of support for Fulton County Schools' application for a Striving Readers grant. We are very pleased to be included as a partner in the application.

Sheltering Arms was established in 1888, and since 1990 the number of Sheltering Arms centers has almost doubled from 9 to 16, with an increase in daily capacity from 744 to more than 2,300 children, and services have been added to better address the needs of the family and the community. As a result, the budget has grown from \$3.5 million in 1991 to more than \$26 million today. The agency's programs include Early Head Start for infants and toddlers, Head Start for three and four year olds, the Georgia Pre-kindergarten Program for four year olds, and early childhood education with fees based on family size and income. Sheltering Arms programs are accredited by the National Association for the Education of Young Children (NAEYC), and have been recognized as a Head Start Program of Excellence, Head Start's highest level of recognition for high quality.

In 2004, Sheltering Arms conducted a \$15 million capital campaign to build four state-of-the-art Early Education and Family Center facilities in south Fulton County. Fulton County Schools was an important partner in this undertaking, providing land adjacent to elementary schools for three of the new facilities. This partnership has endured, and by partnering with Fulton County Schools we are able to provide an innovative model that 1) improves teacher retention and recruitment by providing affordable, convenient early childhood education, 2) improves school readiness in an area that has struggled with performance standards, and 3) develops improved school readiness strategies by tracking the performance of Sheltering Arms alumni in Fulton County elementary schools.

We appreciate this opportunity, and pledge to assist in every way possible to produce a nationally acclaimed Striving Readers initiative.

Sincerely,

Elaine P. Draeger President/CEO

Elaine P. Dragger

EPD/cb

The power of education begins here."

# E. Letter of Support - Woodruff Arts Center



December 13, 2011

Dr. Robert Avossa Superintendent, Fulton County Schools 786 Cleveland Ave. SW Atlanta, GA 30315

RE: Grant request on behalf of Fulton County Schools

Dear Dr. Avossa:

I am delighted to submit a letter in support of the application by the Fulton County Schools for continuing grant support from the Georgia Department of Education under the Striving Readers Program. The Woodruff Arts Center through its various artistic divisions is a major supporter of arts in education (arts integration) as well as a leading supporter of education in the arts. As a stated part of our mission we seek to provide excellence in both arts and education. We interact on and off our campus with children in Georgia schools over a half million times a year. In this effort we have an excellent, long standing and highly valued relationship with the Fulton County Schools.

What is truly remarkable is that our collection of visual arts (High Museum), dramatic arts (Alliance Theater), musical arts (Atlanta Symphony Orchestra) and our in school arts programming (Young Audiences) each support major educational programming aimed at literacy and language development. "I See Literacy," "Sound Learning," "GA Wolf Trap," "Arts4Learning" and "Collision Plus," are each examples of excellent arts integrated programming that address these challenges with positive results.

In addition, our education teams have worked with six Fulton County schools in some experimental research under the Wolf Trap Program that has shown measurable improvement in language development and writing skills. The partnership with the Kennedy Center currently supports programs in two Fulton County schools whereby each grade level has an opportunity to experience a featured work from our Center along with four classroom sessions focused on 21st Century skills through arts integration.

1280 Peachtree St. NE Atlanta GA 30309

T 404 733 4200 F 404 733 4393

www.woodruffcenter.org

Dr. Robert Avossa December 13, 2011 Page 2

I am particularly pleased to support the application of our educational colleagues in the Fulton County School System – not only because they are long standing collaborators who share with us a commitment to address these challenges – but also because they are one of the few systems seeking to integrate arts as a key element in their proposal.

We consider ourselves lucky to have such partners in our shared effort to help increase student learning in literacy and outcomes in life through arts integration. Please know that their application has our unqualified support and endorsement. Please feel free to call with any questions you may have.

With kind regards,

Sincerely yours,

Joseph R. Bankoff President & CEO Woodruff Arts Center

404 733 4257

# F. School Level Data for all Schools in FCS, based on 2010-2011 school year

**Elementary Schools** 

Elementary S	CHOOIS										
				M			Grade 3 CRCT Reading		Grade 5 CRCT Reading		
Elementary School	% FRL	% SWD	% EL	Mo- bility Rate	Met AYP?	# Students Did not Meet	% Students Did not Meet	# Students Did not Meet	% Students Did not Meet		
Abbotts Hill	14%	13%	4%	24%	Yes	4	3%	3	2%		
Alpharetta	20%	22%	8%	26%	Yes	5	5%	1	1%		
Amana Charter	NA	6%	NA	18%	Yes	2	3%	4	7%		
Barnwell	12%	12%	4%	16%	Yes	1	1%	0	0%		
Bethune	86%	9%	0%	42%	Yes	23	21%	15	11%		
Birmingham Falls	2%	12%	0%	16%	Yes	0	0%	1	1%		
Brookview	96%	12%	0%	83%	Yes	10	14%	15	22%		
Campbell	90%	12%	16%	36%	No	8	7%	12	9%		
Cliftondale	63%	8%	0%	37%	Yes	12	10%	11	9%		
Cogburn Woods	14%	11%	8%	22%	Yes	2	1%	6	4%		
Conley Hills	95%	12%	0%	52%	Yes	11	16%	7	13%		
Crabapple Crossing	4%	9%	2%	11%	Yes	1	1%	2	2%		
Creek View	14%	9%	7%	25%	Yes	2	1%	4	2%		
Dolvin	11%	12%	9%	18%	Yes	3	2%	2	1%		
Dunwoody Springs Charter	72%	13%	17%	44%	Yes	1	1%	7	7%		
Feldwood	87%	12%	0%	49%	No	19	18%	18	13%		
Findley Oaks	8%	13%	5%	15%	Yes	0	0%	0	0%		
Fulton Sunshine Academy	8%	7%	5%	32%	Yes	0	0%	0	0%		
C. H. Gullatt	96%	11%	2%	62%	Yes	6	18%	6	15%		
Hamilton E Holmes	93%	16%	2%	63%	Yes	8	14%	15	22%		
Hapeville	95%	9%	29%	53%	Yes	27	22%	12	11%		
Heards Ferry	7%	12%	2%	21%	Yes	0	0%	1	1%		
Hembree Springs	33%	18%	17%	26%	Yes	1	1%	4	3%		
Heritage	96%	11%	1%	77%	No	26	26%	25	21%		

	% % % Mo- Met # %				5 CRCT ding				
Elementary School	% FRL	% SWD	% EL	bility Rate	bility   Met		% Students Did not Meet	# Students Did not Meet	% Students Did not Meet
High Point	67%	13%	34%	33%	Yes	12	11%	6	8%
Hillside	52%	14%	25%	35%	No	8	7%	3	3%
Ison Springs	75%	14%	22%	61%	Yes	15	15%	8	9%
Esther Jackson	64%	17%	25%	42%	Yes	8	9%	16	25%
Lake Forest	97%	13%	65%	29%	No	12	9%	7	9%
Lake Windward	7%	20%	8%	22%	Yes	5	3%	4	3%
Seaborn Lee	83%	9%	0%	46%	Yes	12	16%	9	10%
S. L. Lewis	89%	13%	1%	51%	Yes	12	13%	15	20%
Liberty Point	86%	14%	0%	39%	Yes	5	5%	14	12%
Main Street Academy	52%	4%	1%	46%	Yes	7	9%	5	11%
Manning Oaks	37%	11%	14%	33%	No	7	6%	10	8%
Medlock Bridge	13%	12%	5%	30%	Yes	1	1%	1	1%
Mimosa	89%	12%	58%	37%	Yes	24	16%	11	9%
Mt. Olive	88%	18%	8%	65%	Yes	9	13%	9	14%
Mountain Park	8%	14%	1%	16%	Yes	1	1%	1	1%
New Prospect	14%	17%	8%	27%	Yes	1	1%	2	2%
Love T. Nolan	87%	12%	0%	44%	Yes	24	18%	40	29%
Northwood	28%	13%	11%	22%	No	8	6%	2	2%
Oak Knoll	94%	12%	28%	52%	Yes	22	25%	11	14%
Oakley	83%	11%	6%	37%	Yes	16	15%	15	11%
Ocee	14%	16%	9%	19%	Yes	5	4%	0	0%
Palmetto	87%	14%	10%	44%	Yes	4	8%	9	15%
Parklane	97%	10%	14%	48%	No	16	23%	13	19%
Randolph	64%	8%	0%	52%	Yes	5	6%	15	13%
Renaissance	74%	13%	0%	46%	Yes	25	19%	9	9%
River Eves	43%	11%	11%	33%	Yes	8	6%	7	5%
Roswell North	30%	11%	11%	26%	Yes	7	5%	8	6%
Shakerag	4%	11%	7%	21%	Yes	1	1%	0	0%

				N.			CRCT ding		CRCT ding
Elementary School	% FRL	% SWD	% EL	Mo- bility Rate	Met AYP?	# Students Did not Meet	% Students Did not Meet	# Students Did not Meet	% Students Did not Meet
Spalding Drive Charter	43%	7%	16%	32%	Yes	5	9%	3	6%
State Bridge Crossing	11%	9%	5%	20%	Yes	0	0%	0	0%
Stonewall Tell	53%	8%	0%	34%	Yes	14	9%	10	7%
Summit Hill	5%	11%	0%	12%	Yes	0	0%	2	1%
Sweet Apple	4%	17%	1%	13%	Yes	2	1%	1	1%
Harriet Tubman	93%	11%	11%	67%	Yes	12	15%	5	6%
Evoline C. West	74%	9%	6%	40%	Yes	7	7%	22	16%
Wilson Creek	7%	7%	10%	20%	Yes	2	2%	1	1%
Woodland Charter	57%	16%	14%	44%	Yes	5	4%	7	7%

Note: Schools targeted for the Striving Reader grant are highlighted.

Source: Fulton County Schools Administrative Records and Georgia Department of Education; Data for 2010-11 school year.

## **Middle Schools**

				Мо-		Grade 8 CRCT Reading		
Middle School	% FRL	SWD	% EL	bility Rate	Met AYP?	# Students Did not Meet	% Students Did not Meet	
Amana Charter	9%	9%	8%	25%	Yes	0	0%	
Autrey Mill	9%	8%	4%	12%	Yes	4	1%	
Bear Creek	86%	11%	3%	45%	No - NI1	16	5%	
Camp Creek	89%	15%	1%	68%	No	22	9%	
Crabapple	24%	10%	3%	15%	Yes	2	1%	
Elkins Pointe	42%	12%	10%	35%	Yes	6	2%	
Fulton Science	6%	7%	2%	32%	Yes	0	0%	

				Mo-		Grade 8 CRCT Reading		
Middle School	% FRL	% SWD	% EL	%   bility		# Students Did not Meet	% Students Did not Meet	
Hapeville Charter	77%	4%	1%	36%	Yes	0	0%	
Haynes Bridge	26%	16%	0%	22%	No	0	0%	
Holcomb Bridge	56%	13%	11%	34%	No	4	2%	
Hopewell	16%	11%	274 %	17%	Yes	2	1%	
Ronald McNair	91%	14%	1%	62%	No - NI2	19	7%	
Northwestern	10%	10%	1%	14%	Yes	1	0%	
Renaissance	78%	11%	200 %	41%	No - NI3	19	5%	
Ridgeview Charter	59%	11%	14%	26%	No - NI1	11	5%	
River Trail	6%	7%	4%	12%	Yes	7	1%	
Sandtown	60%	10%	0%	38%	Yes	7	2%	
Sandy Springs Charter	67%	11%	11%	46%	No	13	5%	
Taylor Rd	16%	10%	5%	17%	Yes*	0	0%	
Webb Bridge	10%	8%	3%	23%	Yes	1	0%	
Paul D. West	89%	13%	5%	67%	No - NI1	22	9%	
Woodland	89%	12%	2%	60%	Yes	15	5%	

Note: Schools targeted for the Striving Reader grant are highlighted.

Source: Fulton County Schools Administrative Records and Georgia Department of Education; Data for 2010-11 school year.

# **High Schools**

High School	% FRL	% SWD	% EL	Mobility Rate	Met AYP?	Graduatio n Rate
Alpharetta	13%	10%	3%	18%	No	94%
Banneker	79%	21%	0%	71%	No - NI3	67%
Centennial	29%	11%	6%	52%	No	87%
Chattahoochee	10%	7%	3%	14%	Yes	96%
Creekside	72%	9%	2%	51%	No - NI4	69%
Independence Alternative	39%	13%	4%	101%	No - NI1	68%
Johns Creek	8%	7%	3%	17%	Yes	NA*
Langston Hughes	69%	9%	0%	51%	Yes	NA*
McClarin Alternative	94%	3%	0%	121%	No - NI2	52%
Milton	6%	7%	1%	12%	Yes	97%
North Springs Charter	46%	6%	6%	37%	Yes - NI1	85%
Northview	5%	6%	4%	10%	Yes	98%
Riverwood Charter	30%	6%	6%	27%	Yes	92%
Roswell	21%	11%	5%	23%	No	88%
Tri-Cities	73%	10%	5%	46%	No - NI2	83%
Westlake	57%	6%	0%	38%	Yes	90%

Note: Schools targeted for the Striving Reader grant are highlighted.

Source: Fulton County Schools Administrative Records and Georgia Department of Education; Data for 2010-11 school year.

# G. ITBS 2010 Data

## FULTON COUNTY SCHOOLS Fall 2010 - Iowa Tests of Basic Skills Grade 3 - Mean National Percentile

22	Total Reading		Total Math			Total Language			Social Studies			Science			
			Change			Change			Change			Change			Change
All	2010	2009	2009 to	2010	2009	2009 to	2010	2009	2009 to	2010	2009	2009 to	2010	2009	2009 to
Students			2010			2010			2010			2010			2010
County (FULTON)	60	61	-1	66	69	-3	63	65	-2	65	68	-3	64	65	-1
National Average	50	50	0	50	50	0	50	50	0	50	50	0	50	50	0
Abbotts Hill	71	75	-4	80	83	-3	76	83	-7	71	76	-5	77	78	-1
Alpharetta	81	83	-2	80	85	-5	82	84	-2	85	89	-4	82	83	-1
Amana	69	61	8	67	63	4	63	61	2	70	69	1	68	59	9
Barnwell	77	84	-7	80	85	-5	81	88	-7	79	85	-6	81	83	-2
Bethune	40	41	-1	42	51	-9	47	52	-5	44	50	-6	41	42	-1
Birmingham Falls	81	81	0	81	86	-5	83	83	0	80	83	-3	83	83	0
Brookview	30	32	-2	36	36	0	36	36	0	34	38	-4	33	30	3
Campbell	31	35	-4	44	47	-3	40	48	-8	44	55	-11	41	44	-3
Cliftondale	51	42	9	53	48	5	52	43	9	60	62	-2	48	43	5
Cogburn Woods	71	77	-6	80	84	-4	79	81	-2	78	81	-3	76	81	-5
College Park	23	22	1	29	26	3	22	22	0	21	32	-11	24	29	-5
Conley Hills	41	30	11	45	46	-1	63	50	13	50	38	12	47	35	12
Crabapple Crossing	84	83	1	86	90	-4	87	83	4	87	91	-4	84	85	-1
Creek View	78	76	2	79	85	-6	78	82	-4	82	81	1	79	81	-2
Dolvin	75	78	-3	81	86	-5	78	82	-4	75	79	-4	81	83	-2
Dunwoody Springs	58	55	3	65	61	4	56	51	5	66	69	-3	61	57	4
Feldwood	33	na	na	38	na	na	36	na	na	40	na	na	36	na	na
Findley Oaks	79	80	-1	82	88	-6	84	86	-2	79	85	-6	82	85	-3
Fulton Sunshine	82	na	na	88	na	na	88	na	na	79	na	na	86	na	na
Gullatt	37	44	-7	39	53	-14	44	47	-3	42	55	-13	38	42	-4
Hapeville	32	40	-8	48	56	-8	31	41	-10	36	45	-9	37	36	1
Heards Ferry	82	83	-1	82	86	-4	82	89	-7	83	83	0	85	83	2
Hembree Springs	77	81	-4	79	84	-5	80	81	-1	79	80	-1	81	84	-3
Heritage	25	28	-3	27	30	-3	29	25	4	31	33	-2	29	28	1
High Point	63	66	-3	66	73	-7	61	68	-7	66	72	-6	64	69	-5
Hillside	58	75	-17	64	81	-17	57	81	-24	61	81	-20	62	76	-14
Holmes	30	30	0	36	39	-3	35	41	-6	44	35	9	31	34	-3
Ison Springs	45	40	5	52	50	2	45	46	-1	56	51	5	48	46	2
Jackson	49	61	-12	53	66	-13	55	58	-3	64	66	-2	58	63	-5
Lake Forest	21	23	-2	37	40	-3	26	30	-4	34	44	-10	33	38	-5
Lake Windward	74	76	-2	80	84	-4	79	81	-2	77	79	-2	80	80	0
Seaborn Lee	40	39	1	47	45	2	46	48	-2	46	52	-6	40	47	-7
Lewis	32	40	-8	41	43	-2	34	44	-10	37	45	-8	31	41	-10
Liberty Point	44	36	8	44	37	7	41	38	3	47	47	0	42	39	3
Main Street	53	na	na	59	na	na	56	na	na	61	na	na	48	na	na
Manning Oaks	63	56	7	71	64	7	63	60	3	64	65	-1	62	62	0
Medlock Bridge	81	83	-2	81	89	-8	86	88	-2	77	85	-8	76	85	-9
Mimosa	23	32	-9	39	51	-12	30	48	-18	36	53	-17	34	46	-12
Mount Olive	33	40	-7	36	41	-5	39	47	-8	42	58	-16	36	42	-6
Mountain Park	79	81	-2	80	86	-6	80	83	-3	80	88	-8	81	85	-4
New Prospect	79	77	2	85	85	0	85	82	3	76	79	-3	83	82	1
Nolan	31	41	-10	40	47	-7	34	41	-7	36	52	-16	30	43	-13
Northwood	74	78	-4	77	84	-7	72	81	-9	76	78	-2	78	83	-5
Oak Knoll	37	35	2	45	48	-3	44	34	10	43	40	3	39	37	2
Oakley	34	38	-4	44	38	6	36	35	1	41	49	-8	34	39	-5
Ocee	79	77	2	80	82	-2	77	80	-3	80	81	-1	82	79	3

	Total Reading			Total Math			To	tal Lang	uage	Sc	cial Stu	dies	Science		
All Students	2010	2009	Change 2009 to 2010	2010	2009	Change 2009 to 2010	2010	2009	Change 2009 to 2010	2010	2009	Change 2009 to 2010	2010	2009	Change 2009 to 2010
Palmetto	32	34	-2	36	46	-10	34	38	-4	42	40	2	37	36	1
Parklane	28	26	2	30	31	-1	27	27	0	29	34	-5	32	31	1
Randolph	47	42	5	53	51	2	56	55	1	63	59	4	51	44	7
Renaissance	43	41	2	44	46	-2	48	44	4	52	56	-4	43	42	1
River Eves	68	67	1	76	74	2	75	77	-2	72	70	2	73	70	3
Roswell North	65	74	-9	69	82	-13	67	76	-9	70	77	-7	69	78	-9
Shakerag	81	82	-1	93	93	0	91	89	2	88	90	-2	87	87	0
Spalding Drive	57	81	-24	58	83	-25	57	81	-24	62	84	-22	67	83	-16
State Bridge Xing	78	74	4	85	84	1	83	79	4	82	80	2	82	78	4
Stonewall Tell	57	57	0	62	61	1	64	61	3	61	62	-1	57	55	2
Summitt Hill	80	79	1	82	86	-4	79	81	-2	80	82	-2	82	81	1
Sweet Apple	77	79	-2	81	83	-2	76	80	-4	81	82	-1	79	79	0
Tubman	40	38	2	41	43	-2	43	48	-5	40	48	-8	37	44	-7
Evoline West	41	40	1	43	48	-5	38	39	-1	50	54	-4	40	39	1
Wilson Creek	73	77	-4	80	85	-5	78	83	-5	78	83	-5	80	82	-2
Woodland	66	58	8	70	65	5	61	53	8	70	67	3	67	62	5

na = first year in operation

# FULTON COUNTY SCHOOLS Fall 2010 - Iowa Tests of Basic Skills Grade 5 - Mean National Percentile

	Total Reading			Total Math			To	tal Lang	II 2 TE	9/	ocial Stu	dies	Science		
		lai iveai	Change		Otal Ma	Change	ľ	lai Laiig	Change	30	l Stu	Change	Chang		
All	2010	2009	350	2010	2009	2009 to	2010	2009	2009 to	2010	2009	2009 to	2010	2009	2009 to
Students	2010	2000	2010	2010	2000	2010	2010	2000	2010	2010	2000	2010	2010	2005	2010
County (FULTON)	59	61	-2	63	66	-3	64	65	-1	67	67	0	63	64	-1
National Average	50	50	0	50	50	0	50	50	0	50	50	0	50	50	0
Abbotts Hill	76	84	-8	80	88	-8	75	84	-9	83	85	-2	77	84	-7
Alpharetta	79	79	0	80	76	4	78	78	0	82	80	2	79	78	1
Amana	66	69	-3	65	78	-13	72	70	2	72	76	-4	70	69	1
Barnwell	78	86	-8	74	89	-15	80	88	-8	79	88	-9	79	84	-5
Bethune	42	45	-3	42	51	-9	55	53	2	46	43	3	40	45	-5
Birmingham Falls	81	81	0	77	80	-3	80	82	-2	87	85	2	81	82	-1
Brookview	28	36	-8	34	41	-7	32	39	-7	32	35	-3	33	31	2
Campbell	32	32	0	37	31	6	42	35	7	42	33	9	38	32	6
Cliftondale	49	45	4	49	49	0	53	47	6	55	46	9	50	43	7
Cogburn Woods	79	78	1	79	83	-4	76	77	-1	85	83	2	79	79	0
College Park	30	31	-1	29	24	5	32	34	-2	31	33	-2	30	30	0
Conley Hills	40	41	-1	44	51	-7	59	62	-3	41	47	-6	40	43	-3
Crabapple Crossing	84	82	2	89	88	1	86	83	3	89	87	2	87	84	3
Creek View	79	72	7	83	73	10	79	75	4	86	78	8	80	74	6
Dolvin	84	81	3	84	83	1	86	82	4	87	83	4	84	77	7
Dunwoody Springs	52	58	-6	53	66	-13	54	61	-7	60	56	4	55	57	-2
Feldwood	30	na	na	30	na	na	38	na	na	34	na	na	33	na	na
Findley Oaks	81	85	-4	87	87	0	85	85	0	87	90	-3	82	83	-1
Fulton Sunshine	82	na	na	82	na	na	83	na	na	89	na	na	82	na	na
Gullatt	29	42	-13	37	43	-6	47	50	-3	34	46	-12	36	41	-5
Hapeville	30	34	-4	28	43	-15	30	36	-6	29	39	-10	24	35	-11
Heards Ferry	81	88	-7	78	87	-9	81	85	-4	84	86	-2	78	84	-6
Hembree Springs	75	82	-7	79	86	-7	79	86	-7	81	85	-4	80	84	-4
Heritage	30	28	2	28	30	-2	32	33	-1	28	26	2	29	28	1
High Point	61	52	9	66	64	2	63	57	6	67	57	10	62	56	6
Hillside	64	65	-1	68	72	-4	69	70	-1	71	75	-4	71	73	-2
Holmes	35	35	0	40	37	3	49	38	11	38	36	2	36	34	2
Ison Springs	47	36	11	44	39	5	47	43	4	59	41	18	50	40	10
Jackson	45	66	-21	45	64	-19	55	67	-12	53	68	-15	50	60	-10
KIPP	47	42	5	43	40	3	54	56	-2	55	46	9	42	41	1
Lake Forest	32	30	2	42	40	2	45	37	8	50	50	0	44	42	2
Lake Windward	75	77	-2	82	84	-2	80	82	-2	81	82	-1	80	78	2
Seaborn Lee	35	39	-4	40	42	-2	55	52	3	40	42	-2	38	40	-2
Lewis	36	35	ī	31	36	-5	38	45	-7	42	38	4	39	36	3
Liberty Point	37	35	2	38	39	-1	43	39	4	40	40	0	38	39	-1
Main Street	41	na	na	32	na	na	44	na	na	46	na	na	34	na	na
Manning Oaks	62	69	-7	65	71	-6	62	69	-7	68	71	-3	63	66	-3
Medlock Bridge	80	84	-4	82	88	-6	79	84	-5	83	84	-1	79	82	-3
Mimosa	28	41	-13	30	42	-12	33	51	-18	43	53	-10	38	46	-8
Mount Olive	35	41	-6	36	35	1	41	45	-4	38	50	-12	37	40	-3
Mountain Park	83	82	ī	82	81	1	83	82	1	87	86	-1	83	81	2
New Prospect	82	82	0	85	82	3	84	86	-2	87	85	2	83	77	6
Nolan	23	36	-13	23	37	-14	29	44	-15	26	35	-9	25	37	-12
Northwood	71	74	-3	69	77	-8	74	75	-1	78	78	0	73	74	-1
Oak Knoll	32	33	-1	37	39	-2	43	35	8	37	36	1	35	39	-4
Oakley	35	36	-1	39	34	5	39	40	-1	41	35	6	36	36	0

	Total Reading			Total Math			To	tal Lang	uage	Sc	cial Stu	dies	Science		
All Students	2010	2009	Change 2009 to 2010	2010	2009	Change 2009 to 2010	2010	2009	Change 2009 to 2010	2010	2009	Change 2009 to 2010	2010	2009	Change 2009 to 2010
Ocee	81	80	1	85	81	4	85	79	6	84	82	2	83	78	5
Palmetto	31	33	-2	34	33	1	38	35	3	39	31	8	37	30	7
Parklane	29	27	2	27	27	0	36	29	7	32	32	0	33	32	1
Randolph	44	46	-2	43	46	-3	58	55	3	49	53	-4	49	51	-2
Renaissance	37	43	-6	33	41	-8	38	47	-9	40	42	-2	36	44	-8
River Eves	67	72	-5	64	75	-11	69	71	-2	74	79	-5	70	75	-5
Roswell North	64	68	-4	65	70	-5	68	68	0	70	74	-4	65	70	-5
Shakerag	84	87	-3	89	93	-4	87	88	-1	90	92	-2	84	88	-4
Spalding Drive	58	77	-19	60	74	-14	61	71	-10	64	82	-18	63	77	-14
State Bridge Xing	75	80	-5	80	83	-3	77	80	-3	81	85	-4	78	83	-5
Stonewall Tell	55	53	2	58	56	2	61	60	1	61	57	4	57	51	6
Summitt Hill	83	83	0	82	83	-1	82	80	2	87	86	1	82	82	0
Sweet Apple	81	82	-1	81	81	0	80	80	0	84	86	-2	83	81	2
Tubman	36	26	10	35	34	1	40	50	-10	41	39	2	37	36	1
Evoline West	36	41	-5	32	44	-12	43	42	1	45	41	4	39	43	-4
Wilson Creek	80	82	-2	85	84	1	83	80	3	87	86	1	81	81	0
Woodland	57	67	-10	54	61	-7	57	58	-1	68	68	0	64	69	-5

na = first year in operation

# FULTON COUNTY SCHOOLS Fall 2010 - Iowa Tests of Basic Skills Grade 8 - Mean National Percentile

×.	Total Reading			6	Total Ma	ith	To	tal Lang	uage	Sc	cial Stu	dies	Science		
			Change			Change			Change			Change			Change
All	2010	2009	2009 to	2010	2009	2009 to	2010	2009	2009 to	2010	2009	2009 to	2010	2009	2009 to
Students			2010			2010			2010			2010			2010
County (FULTON)	57	56	1	60	58	2	61	60	1	59	58	ì	65	63	2
National Average	50	50	0	50	50	0	50	50	0	50	50	0	50	50	0
Amana	58	55	3	50	55	-5	62	52	10	63	57	6	67	61	6
Autrey Mill	75	71	4	78	74	4	76	74	2	73	70	3	79	74	5
Bear Creek	31	32	-1	33	37	-4	37	41	-4	32	37	-5	40	42	-2
Camp Creek	33	27	6	36	35	1	47	41	6	36	36	0	49	45	4
Crabapple	72	73	-1	69	68	1	72	74	-2	70	73	-3	76	78	-2
Elkins Pointe	59	61	-2	60	58	2	65	63	2	63	61	2	66	63	3
Fulton Science	84	80	4	88	83	5	84	79	5	85	80	5	84	81	3
Hapeville Charter	39	38	1	40	36	4	45	44	1	42	40	2	45	45	0
Haynes Bridge	71	71	0	70	71	-1	70	72	-2	70	69	1	73	73	0
Holcomb Bridge	58	58	0	57	53	4	58	59	-1	60	56	4	69	67	2
Hopewell	70	70	0	69	67	2	69	68	1	70	69	1	74	73	1
KIPP	51	43	8	56	47	9	61	56	5	52	40	12	52	43	9
McNair	29	26	3	31	29	2	33	33	0	32	28	4	36	33	3
Northwestern	80	76	4	80	75	5	79	75	4	80	74	6	82	77	5
Renaissance MS	34	34	0	32	32	0	40	40	0	37	38	-1	44	43	1
Ridgeview	52	49	3	53	54	-1	55	54	1	57	52	5	61	58	3
River Trail	79	77	2	86	81	5	78	77	1	77	76	1	82	80	2
Sandtown	44	44	0	42	43	-1	50	50	0	46	47	-1	53	55	-2
Sandy Springs	49	45	4	47	45	2	53	50	3	52	48	4	57	54	3
Taylor Road	73	72	1	78	74	4	79	77	2	74	69	5	75	74	1
Webb Bridge	73	76	-3	81	82	-1	75	77	-2	77	76	1	77	79	-2
Paul D. West	24	28	-4	32	35	-3	31	36	-5	29	33	-4	35	39	-4
Woodland	32	30	2	35	32	3	39	38	1	37	34	3	43	39	4

# H. Reading / English Language Arts AMO Results

Annual Measurable Objectives (2010-2011) ES/MS- 80% HS-90.8%

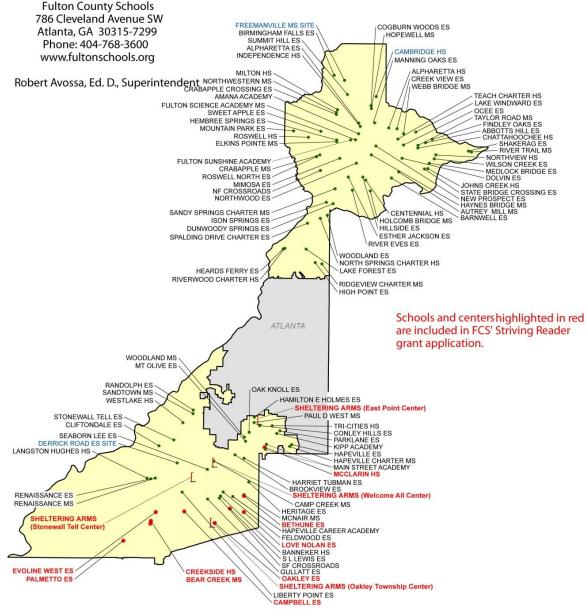
	SCHOOL	DISTRICT	STATE
Bear Creek MS	ALL-91.8%	ALL- 94.5%	ALL- 92.1%
(DID NOT MAKE AYP)	ASIAN(not minimum size)-	ASIAN- 99.3	ASIAN- 96.1
(====;	100	BLACK-90.8	BLACK-87.9
	BLACK- 91.5	HISPANIC- 90.6	HISPANIC- 90.8
	HISPANIC- 93.5	WHITE- 98.6	WHITE- 95.4
	WHITE(not minimum size)-	MULTI-RACIAL- 96.7	MULTI-RACIAL- 94.2
	89.1	SWD- 79.3	SWD- 73.9
	MULTI-RACIAL(not	EL- 85.6	EL- 84.2
	minimum size)-90.9	ED- 89.5	ED- 88.6
	EL(not minimum size)-87.1		
	ED- 91.1		
	SWD-58.5		
Bethune ES	ALL-88.9	ALL- 94.5%	ALL- 92.1%
(DID MAKE AYP)	BLACK- 88.6	ASIAN- 99.3	ASIAN- 96.1
	ED- 88.2	BLACK-90.8	BLACK-87.9
	SWD(not minimum size)-	HISPANIC- 90.6	HISPANIC- 90.8
	59.7	WHITE- 98.6	WHITE- 95.4
		MULTI-RACIAL- 96.7	MULTI-RACIAL- 94.2
		SWD- 79.3	SWD- 73.9
		EL- 85.6	EL- 84.2
		ED- 89.5	ED- 88.6
Campbell ES	ALL- 87.6%	ALL- 94.5%	ALL- 92.1%
(DID NOT MAKE AYP)	BLACK- 86.3	ASIAN- 99.3	ASIAN- 96.1
	HISPANIC- 91.7	BLACK-90.8	BLACK-87.9
	MULTI-RACIAL(not	HISPANIC- 90.6	HISPANIC- 90.8
	minimum size)- 86.7	WHITE- 98.6	WHITE- 95.4
	ED- 87.3	MULTI-RACIAL- 96.7	MULTI-RACIAL- 94.2
	EL- 88	SWD- 79.3	SWD- 73.9
	SWD- 65.5	EL- 85.6	EL- 84.2
		ED- 89.5	ED- 88.6
Creekside HS	ALL- 90.3%	ALL- 95.3%	ALL- 91.7%
(DID NOT MAKE AYP)	BLACK- 91.1	ASIAN- 97.7	ASIAN- 94
	HISPANIC(not minimum	BLACK-92.6	BLACK-87.9
	size)- 75	HISPANIC- 87.7	HISPANIC- 89
	ED-89.4	WHITE- 98.3	WHITE- 95
	SWD(not minimum size)-	MULTI-RACIAL- 97.6	MULTI-RACIAL- 94.6
	55	SWD- 72.9	SWD- 63.4
		EL- 72.5	EL- 68.5
E II G EV : EG	ALL 07.00/	ED- 89.4	ED- 87.2
Evoline C. West ES	ALL- 87.9%	ALL- 94.5%	ALL- 92.1%
(DID MAKE AYP)	BLACK- 88.1	ASIAN- 99.3	ASIAN- 96.1
	WHITE(not minimum size)-	BLACK-90.8	BLACK-87.9
	73.3	HISPANIC- 90.6	HISPANIC- 90.8
	HISPANIC(not minimum	WHITE- 98.6	WHITE- 95.4
	size)- 89.3	MULTI-RACIAL- 96.7	MULTI-RACIAL- 94.2
	MULTI-RACIAL(not	SWD- 79.3	SWD- 73.9
	minimum size)- 95.5 EL(not minimum size)- 80	EL- 85.6 ED- 89.5	EL- 84.2 ED- 88.6
	,	ED- 89.3	ED- 99.0
	SWD(not minimum size)-		
	66.2		

	SCHOOL	DISTRICT	STATE
	ED-86.8		
Love T. Nolan ES	ALL- 83.6%	ALL- 94.5%	ALL- 92.1%
(DID MAKE AYP)	BLACK- 83.1	ASIAN- 99.3	ASIAN- 96.1
	MULTI-RACIAL(not	BLACK-90.8	BLACK-87.9
	minimum size)- 95.5	HISPANIC- 90.6	HISPANIC- 90.8
	SWD(not minimum size)-	WHITE- 98.6	WHITE- 95.4
	51.4	MULTI-RACIAL- 96.7	MULTI-RACIAL- 94.2
	ED- 81.5	SWD- 79.3	SWD- 73.9
		EL- 85.6	EL- 84.2
		ED- 89.5	ED- 88.6
McClarin HS	ALL- 79.2%	ALL- 95.3%	ALL- 91.7%
(DID NOT MAKE AYP)	BLACK(not minimum	ASIAN- 97.7	ASIAN- 94
	size)- 79.2	BLACK-92.6	BLACK-87.9
	ED(not minimum size)- 81	HISPANIC- 87.7	HISPANIC- 89
		WHITE- 98.3	WHITE- 95
		MULTI-RACIAL- 97.6	MULTI-RACIAL- 94.6
		SWD- 72.9	SWD- 63.4
		EL- 72.5	EL- 68.5
		ED- 89.4	ED- 87.2
Oakley ES	ALL- 88.8%	ALL- 94.5%	ALL- 92.1%
(DID MAKE AYP)	BLACK- 88.4	ASIAN- 99.3	ASIAN- 96.1
	HISPANIC(not minimum	BLACK-90.8	BLACK-87.9
	size)- 91.1	HISPANIC- 90.6	HISPANIC- 90.8
	EL(not minimum size)-94.4	WHITE- 98.6	WHITE- 95.4
	SWD- 81.1	MULTI-RACIAL- 96.7	MULTI-RACIAL- 94.2
	ED- 87.1	SWD- 79.3	SWD- 73.9
		EL- 85.6	EL- 84.2
		ED- 89.5	ED- 88.6
Palmetto ES	ALL-85.8%	ALL- 94.5%	ALL- 92.1%
(DID MAKE AYP)	BLACK- 86.9	ASIAN- 99.3	ASIAN- 96.1
	HISPANIC(not minimum	BLACK-90.8	BLACK-87.9
	size)- 88.9	HISPANIC- 90.6	HISPANIC- 90.8
	WHITE(not minimum size)-	WHITE- 98.6	WHITE- 95.4
	79.4	MULTI-RACIAL- 96.7	MULTI-RACIAL- 94.2
	EL(not minimum size)- 82.4	SWD- 79.3	SWD- 73.9
	SWD(not minimum size)-	EL- 85.6	EL- 84.2
	64	ED- 89.5	ED- 88.6
	ED- 85.7		

#### I. Map of Targeted Early Learning Centers and Schools



# 2011-2012 Map of Schools



\*\*Future school sites indicated in blue text

#### J. Striving Reader Comprehensive Literacy Grant Specific Program Assurances

\*\* Please note: The Georgia Department of Education (GaDOE) considers the applicant to be the fiscal agent for the grant. Therefore, any grants awarded will be in the name of the fiscal agent.

#### **Fulton County Board of Education**

Official Entity Name for Fiscal Agent/Sub-Grant Award Recipient

**Instructions:** The authorized signatory must initial the box adjacent to each assurance and must sign and date the document in <u>blue ink</u> to certify agreement to comply with each assurance. The fiscal agent must sign and date the document as well. These assurances will be in effect for FY12.

The Sub-grantee hereby assures that it will comply with the following:

Number	Initial Each Box Below in Blue Ink	Assurances
1.		The Sub-grantee assures that it has the necessary legal authority to apply for and receive a SRCL Grant.
2.		Sub-grantee certifies that neither it nor its principals are presently debarred, suspended, proposed for debarment, declared ineligible, or voluntarily excluded from participation in this transaction by any Federal department or agency.
7.		The SRCL projects will target students who attend Title I schools or schools eligible for Title I schoolwide programs and their families.
8.		The SRCL project will be administered in accordance with all applicable statutes, regulations, program plans, and applications.
9.		The Grantee will participate in all technical assistance/information-sharing opportunities and professional development activities provided through the STRIVING READER COMPREHENSIVE LITERACY GRANT Project Grant Program.
10.		All activities must be correlated with the development of STRIVING READER COMPREHENSIVE LITERACY GRANT goals for children birth through grade 12.
11.		The second year of funding is dependent upon successful program implementation and progress aligned with the components of the request for application submitted.

12.		Prior to any material change affecting the purpose, administration, organization, budget, or operation of the SRCL project, the Subgrantee agrees to submit an appropriately amended application to GaDOE for approval.
13.		The Sub-grantee agrees to notify the GaDOE, in writing, of any change in the contact information provided in its application.
14.		The activities and services described in the application shall be administered by or under the supervision and control of the Subgrantee. The Sub-grantee shall not assign or subcontract, in whole or in part, its rights or obligations without prior written consent of GaDOE. Any attempted assignment without said consent shall be void and of no effect.
15.		The Sub-grantee will use fiscal control and sound accounting procedures that will ensure proper disbursement of and account for Federal and state funds paid to the program to perform its duties.
16.		Funds shall be used only for financial obligations incurred during the grant period.
17.	N/A	The SRCL project funds will supplement, not supplant Federal, state, and other local funds that the applicant would otherwise receive.
18.		The Sub-grantee will, if applicable, have the required financial and compliance audits conducted in accordance with the Single Audit Act Amendments of 1966 and OMB Circular A-133, "Audits of States, Local Governments, and Non-Profit Organizations.
19.		The fiscal agent will adopt and use proper methods of administering each program, including: (A) the enforcement of any obligations imposed on agencies, institutions, organizations, and other recipients responsible for carrying out each program; and (B) the timely correction of deficiencies in program operations that are identified through audits, monitoring, evaluation and/or technical assistance.
20.		The Sub-grantee will cooperate in carrying out any evaluation of each such program conducted by or for the Georgia Department of Education, the U.S. Department of Education, or other state or Federal officials.
21.		The Sub-grantee will submit reports to GaDOE as may reasonably be required. The Sub-grantee will maintain such fiscal and programmatic records and provide access to those records, as necessary, for those departments to perform their duties.
22.		The Sub-grantee will submit an annual summative evaluation report no later than June 30.
23.		The Sub-grantee agrees that GaDOE, or any of its duly authorized representatives, at any time during the term of this agreement, shall have access to, and the right to audit or examine any pertinent books, documents, papers, and records of the Sub-grantee related to the Sub-grantee's charges and performance under the SRCL sub-grant.

24.	The property (e.g., computers, equipment, classroom desks, tables, and pilferable items) purchased with the SRCL grant funds must be managed in accordance with EDGAR section 74.34 through 74.37 (for non-profit organizations) and with EDGAR section 80.32 and 80.33 (for school districts).
25.	The Sub-grantee certifies that it will abide by GaDOE's Conflict of Interest and Disclosure Policy. Applicants with a conflict of interest must submit a disclosure notice.
26.	The Sub-grantee will comply with the Family Education Rights and Privacy Act of 1974 (34 C.F.R. 99).
27.	Sub-grantee will comply with all Federal statutes relating to nondiscrimination. These include but are not limited to Title VI of the Civil Rights Act of 1964, which prohibits discrimination on the basis of race, color, or national origin; Title IX of the Education Amendments of 1972, which prohibits discrimination on the basis of sex; Section 504 of the Rehabilitation Act of 1973, which prohibits discrimination on the basis of handicaps; and the Age Discrimination Act of 1975, which prohibits discrimination on the basis of age, and the Americans with Disabilities Act of 1990, which prohibits discrimination on a basis of disability.
28.	In accordance with the Federal Drug-Free Workplace and Community Act Amendments of 1989 and the Drug-Free Workplace Act of 1988, the Sub-grantee understands that the unlawful manufacture, distribution, dispensing, possession, or use of a controlled substance, marijuana, or dangerous drug is prohibited at geographic locations at which individuals are directly engaged in the performance of work pursuant to the 21 <sup>st</sup> CCLC grant.
29.	All technology purchases (software and hardware) will be approved by the LEA Technology Director for compatibility with current operating systems and building infrastructure. The Technology Director must ensure that any purchases for the building will be able to be implemented and sustained beyond the grant period.

My signature below certifies that I am the authorized signatory for the Fiscal Agent and official Sub-grantee, and that I have read, understand, and agree to abide by all assurances. I also understand that failure to abide by all assurances may result in loss or reduction of grant funding. Please sign in blue ink.

Signature of Fiscal Agency Head (required)
Dr. Robert Avossa
Typed Name of Fiscal Agency Head (required)
Superintendent
Typed Position Title of Fiscal Agency Head (required)
Date (required)
Name of entity/agency acting as Co-Applicant, if applicable:
Co-Applicant Assurance Signatures, if applicable:
My signature below certifies that I am the authorized signatory of the Co-Applicant for the grar program, and that I have read, understand, and agree to abide by all Assurances enumerated in pages 1-5. I also understand that failure to abide by all Assurances may result in loss or reduction of grant funding.
Please sign in blue ink.
Signature of Co-Applicant's Authorized Agency Head (if applicable)
Typed Name of Co-Applicant's Authorized Agency Head (if applicable)
Typed Position Title of Co-Applicant Authorized Agency Head (if applicable)

Fulton County Schools:	Palmetto Elementary	School's App	proach to Literacy

Date (if applicable)

## K. Letter of Support – Palmetto



## Palmetto Elementary School

505 Carlton Road, Palmetto, GA 30268 School: (770) 463-6100 Fax: (770) 463-6105



Carlene Tuggle Principal Jacqueline Bowens Assistant Principal

To Whom It May Concern:

We, the teachers of Palmetto Elementary School, in order to form a more perfect Literacy Environment, establish this Striving Readers Initiative, to ensure quality instruction, to provide equal access, to promote multiple literacies, to secure skills needed in an ever changing global society. We do ordain and establish this Literacy Proposal for the students of Palmetto Elementary School in South Fulton County, Georgia on this 7<sup>th</sup> day of December 2011.

11 8 8	(ms leve Miller)	Bonnie Kainwaler
Asa m Boucher	He January Chan	All Reilly
Botsy Liefis	Michael Coll	Tomal Myden
Marca J. Jeurs	webs Aguis	Janin H
Maurein Sherila	John Bowie	To Man
Marilan Shiperry	Andrea Port	Regna Will
Offryth J. Dyles =	The Harly	The chilled
Beth Marrock	Christine Harper	Morred Yest
The gueline Bowers	Shew wans	Dealthe They
Chloi C. Dillard	Rashidaeafis	Thehe the Minde
Hadra foe	Brittan Deny	Walker
Many Davkins Kern Weldon	E Handle	D. Jan
Kan Long	Baga J	alle seather
Sortia Sewell	7. femil	Showler Genre
	V	

Equal opportunity employer and service provider. Reasonable accommodations and modifications made for the disabled. 404-763-4585 TTY 1-800-255-0135

#### X. Budget

#### A. District Budget Narrative

#### **Assessments and Supplies**

Fulton County Schools (FCS) requested funding includes costs for the purchase of required DIBELS Next assessment for all elementary schools, as well as supplies for four teachers per grade level at eight elementary schools. Additionally, funding is requested for required Scholastic Reading Inventory (SRI), as well as licenses, teacher kits, and product support plans.

#### **Curriculum and Instructional Supplies**

We request funding for instructional materials and supplies for each targeted Pre-K site with extended programming for 17 weeks, as well as for ESOL curriculum and other appropriate curricula. We also request funding for curriculum and instructional supplies to be used by one cohort of the Parent Leadership Institute for teenage parents at McClarin High School, in order to build the skills and capacity of parents to take greater leadership roles in the systems serving their children, including early learning programs and schools, and to make suggestions for revisions to the curriculum and training. Also, Bright from the Start has approved the use of several curricula in order to provide students with materials that promote oral language development, phonological awareness, and print awareness across all subject areas. Each Pre-K classroom and special needs Pre-K classroom would receive these materials.

#### **Professional Development**

We request funding for targeted teachers to have a full day of SRI Implementation training. Additionally, we request funding for targeted teachers to attend the Leadership Institute for Language and Literacy, a four-day series of workshops focused on leading language and literacy improvement through a variety of best practices. United Way Pre-K teachers will attend

two-day, five-hour professional learning opportunities based on their needs. We also request funding for professional learning opportunities for group daycare, family daycare homes, and selected childcare centers in the targeted feeder patterns that support the coordination and alignment of services from birth-5, and support the feeder patterns in these communities. The three-day, five-hour trainings for Fulton County Pre-K teachers will focus on implementing researched based instruction to foster language and literacy, support and extend Pre-K curriculum concepts, and integrate math and science concepts. Pre-K teachers will also attend professional learning for a total of five days at the Literacy Institute with the United Way to learn additional literacy strategies, as well as professional learning to develop skills in implementing the Bright from the Start curriculum. All requested professional development funding also includes benefits calculated at 27.7% for full-time employees and at 10% for teacher stipends for targeted teachers to attend content-specific professional learning.

Additionally, professional development funds will be utilized in a partnership with the Georgia Wolf Trap Literacy Program K-2, which has a professional learning focus. In GA Wolf Trap/Alliance Theatre, classroom teachers work with professional teaching artists to learn drama strategies that promote learning in literacy skills including speaking, listening, reading and writing. The program also builds drama skills in oral and non-verbal expression, creative and critical thinking, ensemble work and self-regulation. Targeted teachers will attend an on-site full-day orientation and instructional session presented by Alliance Theatre at the Woodruff Arts Center staff and Teaching artists, as well as a Summer Seminar. These costs include teacher registration fees and teacher stipends. Also, services provided include 12 classroom sessions with Teaching Artists, to include coaching, demonstration lessons and observations.

#### **Subcontractors/Consultants**

We request funding for one full-time equivalent Project Director to manage grant funds, and one Professional Assistant III. Both of these costs include benefits calculated at 27.7%.

Requested contractor funding also includes the cost of Pre-K lead teachers for an additional 21 days and Pre-K teacher assistants for an additional 16 days. The amount includes the daily rate for these teachers and 27.7% for benefits. Additionally, we request funding for Pre-K teachers to be supported by experienced literacy coaches from Bright from the Start throughout the school year.

The GA Wolf Trap Literacy Program K-2 costs include contract fees for Teaching Artists to hold five planning sessions with targeted teachers, documentation, assessment, and curriculum development for each classroom, supplies, including simple props, puppets, and story-telling objects for each classroom, and program administration fees, including training and supervision of Teaching Artists, site coordination, curriculum development, scheduling and data management, budget administration, workshop and seminar design, and other administrative tasks carried out by the Director and Assistant Director of the Institute for Educators and Teaching Artists. Teaching Artists are paid Social Security (Alliance Theatre) at .09%, based on residency, planning, and workshop fees.

#### **Print Materials**

We request funding for print materials through GA Wolf Trap, including books, scripts, and supplies for targeted Pre-K classrooms.

#### **Events**

We request funding for a parent/caregiver event offered each year through GA Wolf Trap, including a Teaching Artist fee per targeted classroom. We also request funding for targeted Pre-K classrooms to have Read Aloud Workshops.

#### **Pupil Travel/Field Trip**

We request funding for the annual field trip through GA Wolf Trap to an Alliance
Theatre production for young people. These costs include ticket prices for students, a
complimentary ticket for the teacher, and bus transportation per classroom. Targeted Pre-K
classrooms will have the option to attend either a play at the Alliance Theatre, or a performance
at the Teaching Museum.

#### **Stipends/Additional Salary Money**

We request funding for teacher stipends for required Georgia Department of Education Summer Training to implement the grant.

#### Travel

We request funding for teacher travel expenses for required Georgia Department of Education Summer Training to implement the grant.

#### **B.** School Budget Narrative

#### **Technology and Software**

Palmetto Elementary School requests funding for laptop computer mobile labs to access electronic literacy content, oversized keyboards to provide access for primary general education students and special education students, table mount projection systems, and talk systems. We also request funding for digital storytelling software, reading and subscription databases, translation and interpreting software, electronic books, and books in audio format to strengthen student and parent comprehension and foster independent reading for primary and EL students, and students with disabilities.

All hardware and software purchased will comply with Fulton County Schools policies, procedures and guidelines. Hardware and software purchased that is considered non-standard to FCS must either be purchased with manufacturer warranty agreements that cover repair and maintenance, or the items budgeted must include funding for a consultant who will provide maintenance and support.

#### **Instructional Materials**

We request funding to implement a school-wide novel study, incorporating costs for students for students to read a book per semester and to enjoy a culminating activity for the book prepared by the PTA and staff. Instructional material funding will also be used to build classroom libraries, with teachers identifying and purchasing genres and leveled readers based on their students' needs, in order to support literacy across the curriculum.

#### **Professional Development**

We request funding for targeted teachers to attend literature conferences to understand best practices in utilizing literature circles, guided instruction, independent reading, and

classroom libraries, and to learn about new book titles available in print. We also request funding for phonics and writing instruction professional development through outside presenters, and local and national conferences.

Additionally, professional development funds will be utilized in a partnership with the Woodruff Arts Center to provide the Georgia Wolf Trap Literacy Program K-2 and Reader's Theatre 3-5, which have a professional learning focus. In GA Wolf Trap/Alliance Theatre, classroom teachers work with professional teaching artists to learn drama strategies that promote learning in literacy skills including speaking, listening, reading and writing. The program also builds drama skills in oral and non-verbal expression, creative and critical thinking, ensemble work and self-regulation. Targeted teachers will attend an on-site full-day orientation and instructional session presented by Alliance Theatre at the Woodruff Arts Center staff and Teaching artists, as well as a Summer Seminar. These costs include teacher registration fees and teacher stipends. Also, services provided include 12 classroom sessions with Teaching Artists, demonstrating drama-based strategies that teach and reinforce literacy skills in listening, speaking and reading; this will ensure a job-embedded professional development approach. Each 35 to 45-minute session (depending on grade level) includes a ten-minute writing and/or drawing reflection task. Professional learning activities with teachers include instruction in drama strategies, classroom demonstration, team teaching, coaching, video observation, reflection, documentation, and assessment.

In Reader's Theatre, an artist comes to the classroom and demonstrates for the teacher how theatre arts can be used to teach curriculum topics. The teacher ultimately learns how to develop Reader's Theatre activities on his or her own while the artist strengthens his or her knowledge of childhood educational theory. Each teacher who participates in the residency program receives

curriculum materials consisting of texts on Reader's Theatre, children's literature, and DVD's of Reader's Theatre techniques. These costs also include an orientation for targeted teachers and a three-day Summer Institute that includes in-depth exploration of literacy skills through drama, an overview of the performance students will attend the following school year, and workshops with national consultants on topics related to best practice in Reader's Theatre. This is followed by a teacher/artist meeting to discuss the curriculum, learning objectives, special needs of individual children, and how the Reader's Theatre can complement the teacher's goals. Funding provides ten classroom sessions of 50 minutes; ten-minute teacher consultations and five artist/teacher planning meetings.

Professional development costs also include benefits calculated at 27.7% for full-time employees and at 10% for teacher stipends for targeted teachers to attend content-specific professional learning. Additionally, funding is requested for substitutes to effectively lead instruction while allowing targeted teachers to attend professional development.

#### **Subcontractors/Consultants**

The GA Wolf Trap Literacy Program K-2 costs include contract fees for Teaching Artists to hold five planning sessions with targeted teachers, documentation, assessment, and curriculum development for each classroom, supplies, including simple props, puppets, and story-telling objects for each classroom. The Reader's Theatre contract fees include supplies such as scripts and simple props objects per classroom. The Alliance Theatre costs incorporate program administration fees, including training and supervision of Teaching Artists, site coordination, curriculum development, scheduling and data management, budget administration, workshop and seminar design, and other administrative tasks carried out by the Director and Assistant Director

of the Institute for Educators and Teaching Artists. Teaching Artists are paid Social Security (Alliance Theatre) at .09%, based on residency, planning, and workshop fees.

#### **Print Materials**

We request funding for print materials through GA Wolf Trap, as three or four children's books are provided to teachers per targeted classroom.

#### **Events**

We request funding for a parent/caregiver event offered each year through GA Wolf Trap and Reader's Theatre, including a Teaching Artist fee per targeted classroom. Additionally, we will use event funds for our Saturday Enrichment Academy, in which students will be offered published author visits and will write and published commercial and digital books.

#### **Pupil Travel/Field Trip**

We request funding for the annual field trip through GA Wolf Trap and Reader's Theatre to an Alliance Theatre production for young people. Grade four classrooms in the Reader's Theatre program also have the option of instead going to the "I See Literacy" tour at the High Museum of Art, at approximately the same fee. These costs include ticket prices for students, a complimentary ticket for the teacher, and bus transportation per classroom.

## **Table of Contents**

LEA	A Na	rrative	1
I.	Eli	gibility of Schools and Centers	5
A	١.	Form A	5
	a.	Students in grades 3, 5, 8 not meeting standards, based on current CRCT data	5
	b.	Needs Improvement Status in Reading / Language Arts under Title I, Part A	7
	c.	Percentage of Children Counted for Allocations under Title I, Part A	8
	d.	Rationale for SRCL Grant Selection.	8
II.	Ass	surances: Compliance with FERPA, GPRA, GADOE Project Design	9
III.	P	roject Design	10
A	١.	Need	10
	a.	School Literacy Team (5 points)	14
	b.	Needs Assessment (Analysis and Identification of Student and Teacher Data 5 poin	
	c.	Needs Assessment Process (5 points)	18
	d.	Areas of Concern (5 points)	19
	e.	Root Cause Analysis (5 points)	20
В	<b>.</b>	Quality of Project Design	21
	a.	Project Goals and Objectives (5 points)	21
	b.	Scientific, Evidence-Based Literacy Plan (10 points)	23
	c.	Strategies and Materials to Support Literacy Plan (existing and proposed) to Include Technology (5 points)	
	d.	Project Procedures and Supports (5 points)	
	e.	Professional Learning Strategies Identified on the Basis of Documented Needs (5	
		points)	
	f.	Assessment / Data Analysis Plan (5 points)	36
IV.	E	experience of the Applicant (10 points)	36
A	١.	LEA Initiatives	
В		Initiatives Implemented Without Outside Funding Support	
C		Capacity to Coordinate Resources	
D		Sustainability of Initiatives Implemented by the LEA	
V.	Res	sources (10 points)	
A		Coordination with Existing Programs and Family Literacy Services	
VI.	N	Management Plan and Key Personnel (10 points)	
Α	١.	Management Plan and Key Personnel Responsible for Grant Implementation	42

В.	Commitment to Implementation Plan	45
VII.	Sustainability Plan (10 points)	46
A.	Expanding the Lessons Learned with other Schools and New Teachers	46
B.	Extending the Assessment Protocol Beyond the Grant Period	47
C.	Extending the Professional Learning Practices beyond the Grant Period to New Staf	f 47
D.	Sustaining Technology beyond the Grant Period	48
VIII.	Evaluation – Assurance of Compliance with GADOE Requirements	49
IX.	Appendices	50
A.	Comprehensive Literacy Needs Assessment	51
B.	Literacy Plan	52
C.	Letter of Support – United Way of Metropolitan Atlanta	54
D.	Letter of Support – Sheltering Arms	56
E.	Letter of Support – Woodruff Arts Center	57
F.	School Level Data for all Schools in FCS, based on 2010-2011 school year	59
G.	ITBS 2010 Data	64
Н.	Reading / English Language Arts AMO Results	69
I.	Map of Targeted Early Learning Centers and Schools	71
J.	Striving Reader Comprehensive Literacy Grant Specific Program Assurances	72
K.	Letter of Support – Sheltering Arms Pre-K Faculty	77
X.	Budget	81
A.	District Budget Narrative	81

#### **LEA Narrative**

Fulton County Schools (FCS) is the fourth largest school district in Georgia. During the 2011-12 school year, more than 93,000 students are attending classes in 58 elementary schools, 19 middle schools, 16 high schools and 7 charter schools. The racial composition of FCS students is 42% Black, 34% White, 12% Hispanic, 9% Asian, and 3% Multi-Racial. Forty-four percent of FCS students receive free and/or reduced meals. Many schools in the northern part of the district have less than 5% of their students eligible for free and/or reduced-meals while many schools in the southern part of the district have over 95% of their students eligible. Ten percent of FCS students are classified as students with disabilities (SWD) and 7% are classified as English Learners (EL). Overall, FCS is a high-achieving district; however, there are subgroups of FCS students who do not perform on level with their peers and schools that need additional strategies and supports to move their struggling students.

Current Literacy Priorities: Fulton County Schools follows the Georgia Performance
Standards (GPS) to guide literacy instruction but will transition to Common Core Georgia
Performance Standards in the 2012-2013 school year. The implementation of the GPS allowed
the integration of reading and writing instruction—a paradigm shift for the schools. Common
Core Standards will infuse even more rigor, complex texts, informational reading, and challenge
for our teachers and students. Budget constraints prevented the adoption of new materials when
GPS were implemented, but plans are underway to adopt a new set of Reading and
English/Language Arts (ELA) materials for the school year 2012-2013. FCS solicited extensive
input from teachers, parents, students and administrators via surveys, feedback from a district
oversight team, and a pilot of two vendor finalists this school year. This process served not only
the materials adoption but also established a basis on which to build our district's literacy plan.

See Appendix A for a comprehensive literacy needs assessment and Appendix B for the district's literacy plan.

Management Structure: Dr. Robert Avossa became Superintendent of the Fulton County Schools in June 2011. As Superintendent, he is responsible for the leadership, administration and management of 100 schools, 13,500 employees, and an \$819.5 million general fund budget. His cabinet members lead the following functional areas: instruction, operations, finance, human resources, organizational advancement and communications.

Past Instructional Initiatives: Prior to the adoption of GPS, the learning objectives for the State of Georgia were known as Quality Core Curriculum. With those objectives, much of the literacy approach rested on the teaching of reading with some writing. Materials often produced whole-class instruction with little consideration for the individual needs of the students.

Literacy Curriculum: Teachers have access to model lesson plans written by district master teachers and the English/Language Arts Department staff. The model units demonstrate a balanced approach to the teaching of standards. Instructional plans outline the standards addressed in each of the four nine weeks' units. Additionally, resources, strategies, and balanced assessments accompany each unit of study. A comprehensive scope and sequence outlines the standards and elements for each semester of the school year.

Literacy Assessments: FCS uses benchmark assessments called Checkpoints. The English/Language Arts Department produces four benchmark assessments per year in grades two through eleven which assess reading, language arts, and writing. Checkpoints assessments use a pre and post-test formula and are aligned to the Criterion-Referenced Competency Test (CRCT), Georgia's summative assessment that is administered in the spring. FCS schools administer a writing assessment every nine weeks that focuses on the studied genre. Schools create common

assessments and assess formatively; therefore, a balanced assessment approach continues to be the assessment model for the district.

Need for a Striving Reader Project: On average, students in Fulton County Schools perform better than students across the state; for example, while Georgia's graduation rate over the past three years has moved from 79% to 81%, FCS' rate has consistently been higher and increased from 84% to 86%. In 2011, a larger percentage of FCS students met or exceeded CRCT standards than students across the state—in every grade and every tested subject. Yet, these district averages mask the rather striking achievement gaps within the district. Graduation rates across high schools ranged from 52% to 98% in 2011. The percentage of students meeting standards on the 3rd grade CRCT Reading test ranged from a low of 74% to as high as 100% at many schools. As with so many schools and districts across the country, the high poverty schools in FCS tend to fall at the lower end of the performance spectrum. Schools with large groups of students with disabilities or English learners struggle to meet achievement standards, as well. A recent survey of FCS administrators, teachers and parents highlights concerns with our district's literacy efforts and Reading and ELA curriculum and instruction. More than 53% of administrators responding do not believe the current Reading and ELA materials provided by the district address the needs of all components of literacy and six out of ten believe that technology related to Reading and ELA is not used effectively to maximize student learning. More than 54% of parents do not believe their school offers adequate opportunities for parents to learn strategies to support their child's learning in the home. Clearly, the data point to a need for additional materials, professional development, parent outreach and supports to ensure quality literacy instruction in our schools. The Striving Reader grant will help FCS address these challenges.

Striving Reader Grant Partners: FCS needs strong partners to create the necessary building blocks for literacy reform. The district is partnering with United Way of Metropolitan Atlanta and Sheltering Arms to address the needs of children from birth through pre-kindergarten (Pre-K) and is partnering with the Woodruff Arts Center to provide teachers with innovative, engaging approaches to teach literacy to students. United Way of Metropolitan Atlanta (UWMA) has created and implemented innovative programs and outreach initiatives to improve the quality of early care and education for all children ages birth to five in Atlanta, Georgia. Smart Start, the early childhood division of UWMA, is nationally recognized for pioneering efforts as an Early Reading First grantee. The district's partnership with UWMA will leverage their success with Early Reading First to build capacity through professional development for teachers and assistants of targeted children from birth through five years old. See Appendix C for a letter of support from UWMA. Sheltering Arms is Georgia's oldest nonprofit early childhood education program, and one of its most respected. Its mission is to serve working families with high quality, affordable child care and education and comprehensive support services. Founded by Atlanta volunteers in 1888, Sheltering Arms now annually serves more than 3,600 children, ages six weeks to five years old, and their families in 16 centers. Sheltering Arms is a tax-exempt 501(c)3 organization and has been nationally recognized for the success of its school readiness program. FCS is excited to partner with Sheltering Arms to improve transitions from early learning to kindergarten classrooms in South Fulton County. See Appendix D for a letter of support from Sheltering Arms. FCS has been a long-time partner with the **Woodruff Arts Center**, the largest provider of Pre-K through 12<sup>th</sup> grade arts education in America. The Woodruff Arts Center recognizes the power and potential of engaging young people in the arts. Empowering teachers with arts learning strategies helps provide students with

the skills, knowledge, and creativity required for success in their education. A Striving Reader grant will strengthen the district's partnership with the Woodruff Arts Center and will provide teachers with effective literacy strategies. See Appendix E for Woodruff's letter of support.

### I. Eligibility of Schools and Centers

#### A. Form A

#### a. Students in grades 3, 5, 8 not meeting standards, based on current CRCT data

The tables below provide a number of metrics relevant to the Striving Reader grant. For FCS Pre-K classrooms, we analyzed data from the Georgia Pre-K Work Sampling System (WSS), which assesses and documents children's skills, knowledge, behavior, and accomplishments as displayed across a wide variety of education domains and as manifested on multiple occasions.

**FCS Pre-K Student Achievement** 

Targeted	Language	Mathematical	Scientific	Social	Personal/	Physical	The
Elem	&	Thinking	Thinking	Studies	Social	Dev't &	Arts
Schools	Literacy				Dev't	Health	
Bethune	56%	48%	69%	53%	60%	77%	62%
Campbell	90%	89%	88%	91%	87%	92%	89%
Love	70%	67%	64%	68%	74%	94%	80%
Nolan							
Oakley	44%	66%	67%	41%	32%	69%	68%
Palmetto	54%	59%	60%	53%	50%	89%	83%
E.C.	68%	77%	77%	74%	78%	86%	79%
West							
District	80%	80%	86%	82%	82%	93%	87%
Totals							

Source: FCS Administrative Records 2010-2011, % of Students with "Proficient" Ratings by Domain via WSS

For each school level, we analyzed key demographic subgroup data. Targeted schools for the Striving Reader grant have much larger populations of economically disadvantaged students and most have larger populations of students with disabilities and/or English learners than the district. The mobility rate, a district indicator to measure student transiency, at each targeted

school is equal to or higher than the district average. In addition, CRCT Reading data clearly exhibit a need for increased literacy supports. Schools included in this grant have higher percentages of students not meeting standards on the 3<sup>rd</sup>, 5<sup>th</sup> and 8<sup>th</sup> grade CRCT Reading tests and much lower graduation rates than the district as a whole. Tables representing school level data for all 100 schools within the district are included in Appendix F.

#### **Data Summary for Targeted Elementary Schools**

							3 CRCT		5 CRCT
Targeted				Reading Readir		Reading		ding	
Elementary	%	%	%	Mobility	Met	#	%	#	%
Schools	FRL	SWD	EL	Rate	AYP?	Students	Students	Students	Students
Schools						Did not	Did not	Did not	Did not
						Meet	Meet	Meet	Meet
Bethune	86%	9%	0%	42%	Yes	23	21%	15	11%
Campbell	90%	12%	16%	36%	No	8	7%	12	9%
Love T.	87%	12%	0%	44%	Yes	24	18%	40	29%
Nolan	8770	1270	070	44 70	168	24	1070	40	2970
Oakley	83%	11%	6%	37%	Yes	16	15%	15	11%
Palmetto	87%	14%	10%	44%	Yes	4	8%	9	15%
E. C. West	74%	9%	6%	40%	Yes	7	7%	22	16%
District ES	49%	11%*	10%	36%	NA	518	8%	492	7%

<sup>\*</sup>Represents entire district, not just that particular school level. Source: Fulton County Schools Administrative Records and Georgia Department of Education; Data for 2010-11 school year.

#### **Data Summary for Targeted Middle School**

						Grade 8 CR	CT Reading
Targeted Middle School	% FRL	% SWD	% EL	Mobility Rate	Met AYP?	# Students Did not Meet	% Students Did not Meet
Bear Creek	86%	11%	3%	45%	No – NI1	16	5%
District Middle Schools	45%	11%*	4%	34%	NA	173	3%

<sup>\*</sup>Represents entire district, not just that particular school level. Source: Fulton County Schools Administrative Records and Georgia Department of Education; Data for 2010-11 school year.

#### **Data Summary for Targeted High Schools**

Targeted High Schools	% FRL	% SWD	% EL	Mobility Rate	Met AYP?	Graduation Rate
Creekside	72%	9%	2%	51%	No – NI4	69%
McClarin	94%	3%	0%	121%	No – NI2	52%
District High Schools	35%	11%*	3%	34%	NA	86%

<sup>\*</sup>Represents entire district, not just that particular school level. Source: Fulton County Schools Administrative Records and Georgia Department of Education; Data for 2010-11 school year.

FCS also reviewed student scores on the Iowa Tests of Basic Skills (ITBS)—a nationally norm referenced test that our district's 3rd, 5th and 8th graders take annually. This past year, the district's average percentile rank for 3rd grade Reading on the ITBS was a 60. Yet, the averages of the targeted schools ranged from a low of 31 to a high of 41—well below the district average. The same can be said of 5th grade Reading scores with targeted schools ranging from the 23rd percentile to the 42nd percentile while the district average was the 59th percentile. Finally, 8th graders in Bear Creek Middle School scored at the 31st percentile compared to the district average of the 57th percentile. With a national mean percentile rank of 50, it is obvious that the schools selected need additional supports to improve their students' performance to compete with students across the country, as well as within our district. See Appendix G for a report on FCS' ITBS 2010 results.

#### b. Needs Improvement Status in Reading / Language Arts under Title I, Part A

Appendix H includes a table reflecting the percentage of students in Title I targeted elementary, middle, and high schools that met/exceeded expectations on the Criterion-Referenced Competency Test (CRCT) and the Georgia High School Graduation Test (GHSGT) based on the state's Annual Measurable Objectives (AMO). Based on the data, it reveals that the general student population continues to make gains in Reading and English/Language Arts and

appears to be on track to meet the annual measurable objectives in 2012 based on the present percentages. A major concern, however, is the student performance at the high school level. Intensive instruction will be necessary to ensure that all high school students are capable of meeting performance objectives.

#### c. Percentage of Children Counted for Allocations under Title I, Part A

Striving Reader Targeted School	Number of Students	%	
Bear Creek MS	1073	100	
Bethune ES	758	100	
Campbell ES	803	100	
Creekside HS (no longer an eligible Title I school)	n/a	n/a	
Evoline C. West ES	726	100	
Love T. Nolan ES	756	100	
McClarin HS	107	31	
Oakley ES	727	100	
Palmetto ES	535	100	

Source: Student Achievement Management System and Individual Schools

#### d. Rationale for SRCL Grant Selection

The FCS Striving Reader core grant committee is comprised of administrators representing the following departments: Curriculum, Assessment and Accountability, Title I, Exceptional Children, and Instructional Technology. Based on extensive discussion and review of multiple sources of data, committee members agreed on the following criteria for selecting schools to participate in the Striving Reader project: Reading and English/Language Arts assessment data demonstrating performance gaps, Title I classification, schools on the district's intensive list (a framework designed to identify and support high-need schools), feeder patterns, concentration of students with disabilities, concentration of English learners, capacity to implement grant-funded activities, and a waiting list for Georgia Pre-K slots. Based on the selection criteria, the committee recommended and the cabinet approved targeting 4 early learning centers and 9 schools arranged in a feeder pattern in South Fulton County. Sheltering Arms runs 4 early

learning centers in South Fulton: East Point Center, Oakley Township Center, Stonewall Tell Center, and Welcome All Center. These centers feed 7 elementary schools: Bethune, Campbell, E.C. West, Love T. Nolan, Oakley, and Palmetto. These elementary schools feed Bear Creek Middle School, which feeds Creekside High School. McClarin High School is also included in the grant as an alternative school with an open campus and a day care center to support teen parents. Most of the elementary schools (all but Campbell) have struggled but managed to make AYP last year; however, Creekside, McClarin and Bear Creek have not made AYP in recent years. Creekside's graduation rate of 69% and McClarin's graduation rate of 52% are significantly below the district's graduation rate of 86% and reflect the socio-demographic challenges faced by students in South Fulton County. These statistics underscore the difficulties with transitions and vertical teaming. The data provide an important example of how poor literacy skills may be flagged through reading assessments during the early years but are masked in the content areas in middle and high school. Students may show early indicators of difficulty yet manage to get by in elementary school, but by the time they reach middle and high school, students experience the compounded interest of poor literacy skills and are no longer able to achieve minimum standards, much less reach higher goals of achievement. As can be seen from the tables in section I.A.a. above, all the elementary, middle and high schools targeted have demonstrable need for additional literacy supports to improve academic performance and to ensure students are graduating ready for college and careers. See Appendix I for a map of all 13 early learning centers and schools targeted for the district's Striving Reader grant.

II. Assurances: Compliance with FERPA, GPRA, GADOE Project DesignSee Appendix J for Project Assurances.

#### III. Project Design

Sheltering Arms is a nonprofit corporation that provides early care, education, and comprehensive family support services through 16 Early Education and Family Centers with a total program capacity of 2,346 children and their families. In order to be user friendly for working parents, our centers are open 6:30 a.m. to 6:30 p.m., Monday through Friday, year round. Sheltering Arms is proud to partner with Fulton County Schools (FCS) to support 20 Prekindergarten (Pre-K) classrooms in four of our Early Education and Family Centers in South Fulton County. Many of our students who attend these centers will matriculate to kindergarten classes in targeted FCS Striving Reader elementary schools.

#### Mission, Services, Community

Founded in 1888, Sheltering Arms' mission is to nurture and educate children, strengthen families, and build communities by providing:

- High quality early care and education that prepares young children to succeed in school and that is accessible to all, regardless of family income;
- Comprehensive support services for families that promote healthy self-reliance;
- Professional development based on core competencies for early education and family services practitioners that improves the effectiveness of service delivery; and
- Community partnerships and collaborations that create a more synergistic and seamless system of supports for children and families.

#### A. Need

#### **School History**

Striving Reader will be implemented in four Sheltering Arms Early Education and Family Centers in south Fulton County. These centers were established in 2004 in collaboration with

Fulton County Schools, local communities, the philanthropic sector, and Head Start, when a \$15 million capital campaign enabled Sheltering Arms to build the four state-of-the-art South Fulton Early Education and Family Centers: East Point Center, Stonewall Tell Center, Oakley Township Center, Welcome All Center. The capacity at each center is 243 children, ages six weeks to five years, and their families. Our Pre-K classes have 22 students per classroom. Each of the centers has five Pre-K classrooms and a total of 110 students.

Teacher: Child Ratios		Configuration		
Infants	1:4	2 infant classrooms		
One-year-olds	1:4	2 one-year-old classrooms		
Two-year-olds	1:6	2 two-year-old classrooms		
Three-year-olds	1:9	5 three-year-old classrooms		
Pre-K	1:11	5 Pre-K classrooms		
Total		16 classrooms		

South Fulton County has historically been home to predominantly poor, African American families. Although this area is not technically part of the inner city, it looks and functions like the traditional inner city community. It is what the Annie E. Casey Foundation calls an isolated, disinvested neighborhood in a major metropolitan area. The Foundation concludes that the extent of disparity between the "life starts" of some inner city children and the rest of our children amounts to an assault on our national confidence in the principle of equal opportunity. According to The Brookings Institution's *Moving Beyond Sprawl: The Challenge for Metropolitan Atlanta*, high concentrations of single-mother households with children under 18 and families with very low median incomes are found in the southern neighborhoods of the City of Atlanta in south Fulton County. According to Census data, Fulton is one of two metropolitan Atlanta counties that are home to 37 percent of the region's population, but 66 percent of the region's poor people.

All Sheltering Arms centers are licensed by Bright from the Start: Georgia Department of Early Care and Learning and are accredited by the National Association for the Education of Young Children (NAEYC). In addition, Sheltering Arms is one of only 25 programs in the nation to have earned the Program of Excellence Award, Head Start's highest honor for quality.

#### Administrative and Teacher Leadership Team

The Center Management Teams at the each of the four Sheltering Arms centers consist of:

- Program Director mid-management position, liaison between Center Management Team and Executive Leadership Team at headquarters; requires a Master's degree;
- Center Director responsible for the direction and supervision of all center staff in
  accordance with established policies, guidelines, and curriculum and the operation of a
  quality program; requires a minimum of a Bachelor's degree; Master's preferred;
- Child and Family Specialist assures that requirements are met in the areas of prevention and early intervention, disabilities, individualization, parent involvement, family support, eligibility, recruitment, selection, enrollment, attendance, and community partnerships; acts as a liaison between the teaching staff, and the center management team; requires a minimum of a Bachelor's degree;
- Family Support Coordinators (3) informs, involves and inspires mothers and fathers in a
  way that supports their child in entering school ready to learn; helps them to nurture and
  financially provide for their children; links them to community resources and supports their
  personal goals;
- Curriculum Specialist ensures quality education standards; acts as a role model in regard to teaching techniques, discipline and professional growth and development; acts as a liaison

between teaching staff and center management; requires a minimum of a Bachelor's degree; Master's preferred.

#### **Instructional Initiatives**

This year Sheltering Arms has begun using The Creative Curriculum, which balances teacherdirected and child-initiated learning, with an emphasis on responding to children's learning styles and building on their strengths and interests. This curriculum applies the latest theory and research on best practices in teaching and learning and the content standards developed by states and professional organizations. It clearly defines the teacher's vital role in connecting content, teaching, and learning for preschool children. It features goals and objectives linked directly to its valid and reliable assessment instrument, Teaching Strategies GOLD. The Creative Curriculum is a comprehensive curriculum with a clear organizational structure and a particular focus on interest areas. Child development theory and scientific research are the foundation of The Creative Curriculum: Abraham Maslow – Basic needs and learning; Erik Erikson – The emotions and learning; Jean Piaget – Logical thinking and reasoning; Lev Vygotsky – Social interaction and learning; Howard Gardner – Multiple intelligences; and Sara Smilansky – Play and learning. The Creative Curriculum draws on other research that demonstrates that language is the foundation for ongoing literacy support (Strickland & Shanahan, 2004) and involves learning about the structure and sequence of speech sounds, vocabulary, grammar, and the rules for engaging in appropriate and effective conversation (Berk, 2003). It also helps educators support the literacy and language development of children from low-income families. Taken as a whole, The Creative Curriculum's literacy-related resources empower teachers and parents with the latest research-based strategies so that language and literacy learning is integrated into everyday interactions with children while intentionally teaching critical literacy skills. These

resources tap into the importance of how to properly implement materials, from the teaching guides to special cards that discuss books and teach vital literacy and language concepts.

#### Need for a Striving Reader Project

A Striving Reader grant award will enable Sheltering Arms to extend the hours of Pre-K classrooms during the school year and offer Pre-K classes during the summer to better support our students as they transition to kindergarten. Also, the grant will provide our teachers critical professional development and will enable us to update technology in our classrooms.

#### a. School Literacy Team (5 points)

#### Literacy Team Structure

Our literacy team will be formed to guide the Striving Reader project and will include members of the Sheltering Arms Center Management Teams as well as community stakeholders, including representatives from Fulton County Schools, United Way, and the Georgia Department of Early Care and Learning. Montreal Bell, Coordinator of Early Childhood Services, will represent Fulton County Schools on our literacy team. We have a longstanding working relationship with United Way of Metropolitan Atlanta's Early Learning Department. Kartrina Mitchell, Senior Director of Education, and Sakinah Harris, Director of Early Reading First, will both represent United Way. The Georgia Department of Early Care and Learning (Bright from the Start) has been supportive of this application, providing guidance and data, and since Sheltering Arms operates a large, high quality Pre-K Program, we have an excellent relationship with the Department's staff. Deanna Echols Hibbard, Pre-K Consultant and Assessment Coordinator, will represent Bright from the Start. We anticipate that the literacy teams will meet at least quarterly. The Sheltering Arms Georgia Training Institute has an Advisory Council whose members have considerable academic and research expertise and who stand ready to

provide guidance to the Striving Reader project as well. The literacy team will include teaching staff through the Child and Family Specialists, the Curriculum Specialists, and the Instructional Lead Teachers, who work closely with teaching staff. In addition, the Curriculum Specialists and the Instructional Lead Teachers have just become certified Mentor Coaches, and this training will be invaluable in ensuring inclusiveness. See Appendix K for letters of support from our Pre-K faculty at each of the four centers included in the grant.

#### b. Needs Assessment (Analysis and Identification of Student and Teacher Data 5 points)

#### Student Data

Center	% Free & Reduced Lunch	% AA	% Hispanic	% Asian	% White	% Multi- Racial	% Spec. Needs
East Point	86%	94%	2%	1%	1%	1%	8%
Oakley							
Township	72%	96%	1%	1%	1%	1%	9%
Welcome							
All	71%	96%	1%	1%	1%	1%	4%
Stonewall							
Tell	85%	87%	12%	0	1%	0	9%

Based on our needs assessment process, multiple factors indicate a pressing need for a Striving Reader project at Sheltering Arms:

homes (57%), important indicators of children needing focused instruction on language and literacy. The Georgia Department of Early Care and Learning's annual Report Cards on early learning centers note that the following percentages of Sheltering Arms children fall into their "at risk" category: Oakley Township Center – 82%, Stonewall Tell Center – 65%, Welcome All Center – 67%, and East Point Center – 71%. Research shows that poverty

- issues affect development, and that children from low-income families face the most difficulty learning to read in the primary grades.
- Based on 2009-2010 data from the Department of Early Care and Learning Work Sampling System, the latest year for which data are available, 46.5% of Sheltering Arms children were 'in process' and 52.2% were 'proficient' in language and literacy outcomes. The average proficient score for all Fulton County Schools' Pre-K students in language and literacy was 80%.

#### **Teacher Professional Learning Needs**

The Georgia Training Institute gathers ongoing data through surveys concerning Sheltering Arms staff professional development needs. Based on findings, our teachers need professional development to help them better understand how to work with teachable moments, ensure that children are involved with language as part of their everyday experience, be less directive, and ask the kinds of questions that stimulate critical thinking and encourage more conversation and observation on the part of children.

Sheltering Arms continues to remain ahead of the staff development requirements as set forth in the Sections 644(a) and 653 of the Head Start Act as well as those required by the Georgia Department of Early Care and Learning and NAEYC: 31 % of teachers have a Child Development Associate Credential CDA, 46% have an Associate degree or technical school diploma, and 23% have a Bachelor of Arts, Bachelor of Science or higher degree. Approximately 40% of teachers are enrolled in postsecondary school in order to advance their education credentials. A detailed list of teacher participation in professional learning communities and other professional development is included in section III.B.e.

#### **Teacher Retention Data**

School Year	Percentage of Teachers Retained
2009-10	85.8%
2008-09	91.6%

It is noteworthy that the average national rate of early learning teacher retention is 68%. Sheltering Arms has obtained a \$2 million grant from The Goizueta Foundation to address teacher retention issues, and the Board is currently raising \$1 million for the same purpose.

#### Curriculum Needs

Sheltering Arms' use of The Creative Curriculum will be the foundation of our Striving Reader project. However, in order to increase the effectiveness of language and literacy instruction in our Pre-K program, we propose extending the program from a nine-month, 6½ hour day program to a 12-month, 12 hour day program. A foundation grant has enabled this extension at another Sheltering Arms center, and instead of losing over 55% of Pre-K students during the summer between Pre-K and transition into kindergarten, the center was able to keep 98% of students throughout the summer. The South Fulton centers currently lose 45% of their Pre-K children during the summer, and the Family Support Coordinators report that all of these children leave due to the families' inability to pay summer fees. Approximately 35% of Pre-K children leave at the end of the 6½ hour day for the same reason. Ensuring that the Pre-K children stay for a longer day and throughout the summer will ensure sufficient time and opportunities to improve language and literacy instruction.

#### Technology Needs

The Creative Curriculum has numerous language and literacy objectives that involve the educational use of computers and software by children. The computer systems currently in place are clone-based PC's that are more than four years old and often out of service. We are therefore

requesting that the Striving Reader project contribute a prorated share of replacement costs for the Pre-K classroom computers.

#### Family Engagement Needs

Our students begin school with less prior knowledge, verbal abilities, phonological sensitivity, familiarity with the basic purposes and mechanisms of reading, and letter knowledge than students from more affluent families (National Early Literacy Panel, 2008; Snow, Burns, & Griffin, 1998). Our less affluent students have not been exposed to as many reading hours as children from middle-class families and have smaller vocabularies by first grade. The findings show that a child from a low-income family has been exposed to about 25 hours of one-to-one reading while the average child from a middle-class family has logged more than 1,000 hours (Berk, 2006; Neuman 2003). The size of their vocabulary also is one-fourth the size of their middle-class peers (Berk, 2006). For these children in particular, the importance of incorporating purposeful and intentional language and literacy experiences into each preschool day cannot be underestimated and is an essential task for any high-quality early childhood program.

#### c. Needs Assessment Process (5 points)

The Center Management Team members are constantly reviewing data to address student needs, primarily Work Sampling System data. Teachers rate student progress every 4-6 weeks to determine their level of proficiency in each domain. Review of Work Sampling data revealed few student artifacts (work samples, notes, photos and matrices) in several areas of language and literacy. Additionally, the absence of quality artifacts in mathematics, science and social studies have shown the struggle that teachers have in developing quality learning activities in language and literacy.

Additional evidence of need is found in the teachers' lesson plans. Each week, teachers are expected to use assessment data to plan quality whole group language and literacy activities, small group learning activities based on the content standards and students' needs, and rotate center materials to address different developmental levels of the children and meet their needs as they progress throughout the year. Review of teachers' lesson plans revealed the need to provide additional professional learning in the area of language and literacy instruction. Implementing the literacy plan proposed in this grant will provide a multitude of quality language and literacy experiences for our Pre-K children.

# d. Areas of Concern (5 points)

Based on the needs assessment, we have identified three areas of concern. All three are impacted by the Language and Literacy Development learning standards for Georgia Pre-K students as described in the 'What' document.

Lack of high-quality, extended-day and summer Pre-K programming: there are no affordable after-school and summer options for our students. The extended-day program is complementary to the core program and provides a seamless and consistent experience for the children. It is offered before the core day program begins, continues at the end of the day, and is delivered by teams of qualified early childhood educators. The same teaching teams work together. The extended-day program offers an approach to pedagogy and planning that is consistent with the approach taken in the core day program and makes use of shared resources and shared common spaces to create a seamless system of care and education for children and families. During the summer, low income students generally lose about 2 months of reading achievement. In a 2006 study conducted by Kenneth B. Robin, Ellen C. Frede, & W. Steven Barnett, data suggest that children who attended an extended-

day, extended-year preschool program experienced greater improvement in test scores compared to peers who attended half-day programs. Because of limited budgets, we have not been able to address extending Pre-K classroom time; we need to stem the learning loss.

- Lack of standards-based literacy professional development for our teachers: Teaching practices at Sheltering Arms need substantial improvement. The agency struggles to ensure that the training teachers receive is transformed into practice, as evidenced by Work Sampling System scores. The South Fulton centers have not benefited from enhanced language and literacy initiatives, and we see Striving Reader as an opportunity to continue the arc of improvement.
- Lack of technology to engage our students: Our students are live in a digitally-connected world. When they enter kindergarten, they will be exposed to computer labs and educational technology strategies. We want to provide a more engaging, digitally rich environment for our Pre-K students.

#### e. Root Cause Analysis (5 points)

All three of our areas of concern are related to prevailing social issues which directly affect our constituency such as: low income levels, single parent households, increased school drop-out rate, high crime rates, limited in affordable housing, and high infant mortality. When compared to their more affluent peers, children from low-income families often begin kindergarten with fewer phonological awareness skills, smaller receptive and expressive vocabularies, less knowledge of the purposes and conventions of print, and less knowledge of letters and their sounds (Snow, Burns, & Griffin, 1998). These root causes highlight why it is imperative that Sheltering Arms provides a high-quality learning environment.

## **B.** Quality of Project Design

# a. Project Goals and Objectives (5 points)

Based on our needs assessment data, Sheltering Arms has developed the following four goals to support our literacy plan. Successful implementation of our literacy objectives will enable us to achieve all four goals for each cohort of Pre-K students during the five year grant period.

Goal		Objective
2.	90% of children will meet or exceed The Creative Curriculum's language and literacy objectives for development and learning Striving Reader classrooms will meet or exceed the national average for CLASS	<ul> <li>Pre-K teachers will be trained to effectively implement curriculum materials by United Way Literacy Coaches.</li> <li>Teachers will work with Georgia Wolf Trap teaching artists to develop appropriate language and literacy activities.</li> <li>The Pre-K day will be extended to promote student learning.</li> <li>Pre-K classes will be offered over the summer to stem literacy losses.</li> <li>Our computer lab will be upgraded to provide a digital rich environment for our students.</li> </ul>
3.	Work Sampling System language and literacy outcomes will improve from 46.5% of Sheltering Arms children 'in process' and 52.2% 'proficient' in language and literacy outcomes to 35% of children 'in process' and 65% 'proficient'  90% of children will participate in before/after care and the summer program	

Sheltering Arms has multiple practices in place that we are leveraging to achieve grant goals including CLASS and our standards-based Creative Curriculum. Both of these practices are funded with other resources. Classroom Assessment Scoring System (CLASS) is a research-based observation tool used to help teachers and schools improve the effectiveness of classroom interactions. Data from CLASS observations are used to support teachers' unique professional

development needs, set school-wide goals, and shape system-wide reform at the local, state, and national levels. Based on research from the University of Virginia's Curry School of Education and studied in thousands of classrooms nationwide, the CLASS tool focuses on effective teaching, helps teachers recognize and understand the power of their interactions with students, aligns with professional development tools, and works across age levels and subjects.

The Creative Curriculum is composed of resources that support early childhood educators through every step of the process of teaching literacy to young children. The curriculum, which includes five volumes, teaching guides, and related resources, translates and applies the latest research into hands-on daily routines. The new teaching guides and *Intentional Teaching Cards* provide specific, focused, small- and large- group instructional opportunities.

#### The Creative Curriculum Literacy Objectives for Development and Learning

- 1. Demonstrates phonological awareness: a. Notices and discriminates rhyme, b. Notices and discriminates alliteration, c. Notices and discriminates smaller and smaller units of sound;
- 2. Demonstrates knowledge of the alphabet: a. Identifies and names letters, b. Uses letter–sound knowledge;
- 3. Demonstrates knowledge of print and its uses: a. Uses and appreciates books b. Uses print concepts;
- 4. Comprehends and responds to books and other texts: a. Interacts during read-alouds and book conversations, b. Uses emergent reading skills, c. Retells stories;
- 5. Demonstrates emergent writing skills: a. Writes name, b. Writes to convey meaning.

#### The Creative Curriculum Language Objectives for Development and Learning

Listens to and understands increasingly complex language: a. Comprehends language, b.
 Follows directions;

- 2. Uses language to express thoughts and needs: a. Uses an expanding expressive vocabulary, b. Speaks clearly, c. Uses conventional grammar, d. Tells about another time or place;
- 3. Uses appropriate conversational and other communication skills: a. Engages in conversationsb. Uses social rules of language.

# b. Scientific, Evidence-Based Literacy Plan (10 points)

The table below summarizes our plan to implement the literacy strategies to achieve project goals.

Implementation Team	Literacy Strategies	
Amy Hobart, Director	Develop Pre-K calendar to extend the school day and add a	
of Early Care and	summer program	
Education, Sally	<ul> <li>Communicate plans to schools</li> </ul>	
Campbell, Director of	Order curriculum materials (not funded by grant)	
Children's Program	• Set up curriculum and trainings with grant partners United Way	
	and Woodruff Arts Center	
	• Collaborate with partners and school administrators to plan	
	additional training strategies and determine training needs	
Curriculum Specialist,	Review weekly lesson plans	
Center Director,	Review Work Sampling Data	
Lead Teacher	• Provide teacher support to implement literacy strategies	
	<ul> <li>Provide feedback to teachers about ratings</li> </ul>	
	<ul> <li>Develop and determine training needs</li> </ul>	
Program Coordinator,	Monitor and observe teachers to determine success of program	
Center Director,	implementation	
Curriculum Specialist	• Communicate training needs and program successes with program	
	coordinators	
Pre-K teachers	Assess student progress	
	<ul> <li>Plan appropriate language and literacy instruction</li> </ul>	
	• Implement strategies learned at trainings	
Sheltering Arms	Provide teacher support to implement literacy strategies	
Georgia Training	Develop and determine training needs	
Institute staff		
Child and Family	• Work with families and community agencies to communicate and	
Specialist and Family	promote language and literacy at home.	
Support Coordinators		

# Pre-K Daily Schedule

6:30 - 8:00	Arrival – Hellos – Choice Activities/Journal Writing
8:00 – 8:15	Breakfast, Brush Teeth, Nutrition & Health
8:15 – 8:35	Group Meeting – Morning Welcome – Opening Activities Book #1
8:35 – 8:45	Music with Movement and Creativity
8:45 – 9:00	Small Group (may involve literacy)
9:00 – 9:15	Story time/Read Aloud Book #2
9:15 – 10:00	Outside Play 15 minutes of planned physical activities and/or games for child choice
10:00 – 10:15	Transition Activity
10:15 – 10:30	Large Group Literacy
10:30 – 11:45	Center Time/Child Choice in Interest Areas 11:30 – 11:45 Clean-up
11:45 – 12:00	Story time/Read Aloud Book #3
12:00 – 12:30	Lunch Self-serve, family style, conversations, health & nutrition
12:30 – 12:45	Phonological Awareness
12:45 – 1:45	Nap/Rest and Quiet Activities Quiet activities available for non-sleepers
1:45 – 2:15	Other Instructional Activities (may involve literacy)
2:15 – 2:30	Group Meeting - Closing
2:30 - 2:45	Snack
2:45 – 4:00	Center Time/Child Choice in Interest Areas 3:45 – 4:00 Clean-up
4:00 – 4:15	Story Time/Read Aloud
4:15 – 5:00	Outside Play 15 minutes of planned physical activities and/or games for child choice
5:00 - 6:30	Child Choice Time

#### Plan for Tiered Literacy Instruction

We base our tiered literacy instructional plan on the Response to Intervention (RTI) framework and the Pre-K Content Standards, along with the Center for the Study of Social Emotional Learning, Teaching Pyramid.

Step 1: Teachers observe the child for a 2-week period, documenting the developmental or behavioral concerns. Teachers consult with the Curriculum Specialist. The Curriculum Specialist will notify the Family Support Coordinator of the concern to also share relevant information about the child and family.

Step 2: Within 3 working days, the Curriculum Specialist observes the child and documents the observation. The teacher reviews results to date on the Work Sampling Online assessment.

The teacher completes the Ages & Stages Questionnaire: Social Emotional (ASQ: SE) if needed.

Step 3: Within 3 working days, the Curriculum Specialist reviews all documentation with the Management Team (Director, Child & Family Specialist, and Family Support Coordinator).

When all team members are in agreement that additional support is needed, the In-House Referral Form will be completed and submitted along to the Early Intervention Specialist.

Step 4: Within 3 working days, the Early Interventionist conducts an observation of the child. Following the observation, the Early Interventionist will meet with the Management Team and classroom teacher(s) to develop a plan to support the child.

Step 5: The teachers will implement the plan for 2-weeks in the classroom. The Curriculum Specialist will conduct regular observations of the classroom to document progress and provide support and feedback to the teachers during the 2-week period.

Step 6: Following the 2-week period, the Early Interventionist will meet again with the Management Team and classroom teachers to discuss any changes in the child's behavior. If

there has been no improvement, the Early Interventionist will look into additional supports for the child. The Family Support Coordinator will schedule at meeting with the parents to discuss the information that was collected and get the parents' input.

Our Striving Reader grant does not conflict with any other initiatives currently being implemented at the four centers.

c. Strategies and Materials to Support Literacy Plan (existing and proposed) to Include

Technology (5 points)

# Current Resources / Activities

One of our most important literacy strategies that we have already implemented is Operation StoryBook. The goal of Operation StoryBook is to encourage all children to learn and love to read. For children, Operation StoryBook emphasizes that reading is fun. For parents, the program emphasizes that reading is critical to their child's future success. Operation StoryBook includes:

- Curriculum that includes lesson plans based on children's books and stories, helping children
  to explore themes and cultures in some of the books they will take home.
- The Children's StoryBook Club: The goal is that all Sheltering Arms children receive a new book every month for their home libraries.
- A daylong Read-A-Thon event in every center during September. VIPs, volunteer readers and professional storytellers participate.
- Literacy enrichment activities, including field trips to art and cultural venues and libraries, special performances by storytellers, puppeteers, and other performers, and one-on-one reading help from volunteers through Jumpstart and other programs.

Other resources available in our Pre-K classrooms include books on tape, classroom libraries, literacy props, flannel board stories, CDs for Music with Movement. Shared Resources include language and literacy websites for teaching ideas, language and literacy websites for children, computer lab. Library resources are books, CDs, and books on tape.

#### d. Project Procedures and Supports (5 points)

As highlighted in our Pre-K daily schedule included in section III.B.b., we offer students a variety of literacy instruction as we follow our standards-based curriculum. Examples of specific, literacy-focused activities include picture cards that are used to help students learn routines and procedures. Circle Time/Morning Message Board/Story Time/Music with Movement/Second Step – all provide students with oral language development strategies to communicate ideas and feelings with each other. Music with Movement provides students with another way of expressing language. Phonological awareness activities are planned to support student proficiency in content standards. During story time, students participate in quality literature activities that promote a love of reading and expression. Large group literacy activities are planned to teach reading and writing skills. With journals, teachers support students as they work to develop their writing skills.

# e. Professional Learning Strategies Identified on the Basis of Documented Needs (5 points) At Sheltering Arms, ongoing professional learning is critical. The table below highlights the professional learning activities that all (100%) of our Pre-K staff received.

<b>East Point Center</b>	Oakley Township	Stonewall Tell	Welcome All
	Center	Center	Center
Ages & Stages	Ages & Stages	CLASS Overview:	Ages and Stages
Questionnaire	Questionnaire	Understanding the	Screening: Using
		CLASS	the ASQ
		Framework	Questionnaire

<b>East Point Center</b>	Oakley Township Center	Stonewall Tell Center	Welcome All Center
Advance Physical & Intellectual Development: Early Morning, Late Afternoon & Rainy-Day Activities	Challenging Behaviors: Preschool - Pre-K, Session 3, Individualized Intensive Interventions - Determining the Meaning of Challenging Behavior	CLASS Overview: Understanding the CLASS Framework	Challenging Behaviors: Preschool - Pre-K, Session 2, Laying the Groundwork - Social Emotional Strategies for Teachers
Challenging Behaviors: Preschool - Pre-K, Session 2, Laying the Groundwork - Social Emotional Strategies for Teachers	Challenging Behaviors: Preschool - Pre-K, Session 4, Individualized Intensive Interventions — Developing a Behavior Support Plan	Classroom Assessment Scoring System (CLASS)	Challenging Behaviors: Preschool-Pre-K, Session 1, Promoting Childrens Success, Building Relationships & Creating Supportive Environments
Challenging Behaviors: Preschool-Pre-K, Session 1, Promoting Childrens Success, Building Relationships & Creating Supportive Environments	CLASS Assessment Scoring System	Curriculum Support Training	CLASS Assessment Scoring System
CLASS Overview: Understanding the CLASS Overview	Curriculum Support Training	What's New in Pre-K 2010-2011	CLASS Overview: Understanding the CLASS Framework
Curriculum Support Training	PITC: Nurturing & Responding to Infants/Toddlers: More Than Just Routines, Guidance & Discipline- Meeting Individual Needs	Setting Up Your Pre-K Classroom for the Beginning of the Year	Curriculum Support Training
Injury & Disease Control	Using the Matrix to Document Children's	Professional Development:	Injury & Disease Control

<b>East Point Center</b>	Oakley Township Center	Stonewall Tell Center	Welcome All Center
	Development	ASQ	Center
Language & Literacy: Creating a Literacy-Rich Environment	What's New in Pre-K 2010-2011	Super Saturday For Teachers of Preschool and PreK	Positive Guidance: Part 1, Discipline vs. Punishment, Basics of Positive Guidance
Setting Up Your Pre-K Classroom for the Beginning of the Year	Professional Development: ASQ	Using the Matrix to Document Children's Development	What's New in Pre- K 2010-2011
Using the Matrix to Document Children's Development Warm & Welcoming Inclusion Training  Second Step: Using A Violence Prevention Curriculum in	Setting Up Your Pre- K Classroom for the Beginning of the Year		Using the Matrix to Document Children's Development Prevent Child Abuse & Neglect: Prevent Child Abuse Georgia Professional Development: ASQ
Classrooms Stronger Together: Session 6, Affirming Diversity What's New in Pre- K 2010-2011			Second Step: Using A Violence Prevention Curriculum in Classrooms Stronger Together: Affirming Diversity

The Sheltering Arms Board of Directors established the Georgia Training Institute (GTI) in 2006 as a way of leveraging the organization's expertise and resources to improve outcomes for Georgia's preschool children, their families, and their communities through high quality professional development. In GTI's approach, early childhood education caregivers and family development professionals expand their knowledge of child and family development, enhance

their teaching abilities, and refine their skills to build strength-based family support services, preparing children for success in school.

As a result of the documented need for additional professional development in language in literacy, Sheltering Arms has worked diligently to obtain professional development resources for our teachers and staff. These resources have been universally well received, and anecdotal feedback tells us that our teacher and staff feel that language and literacy training improves teaching strategies and child outcomes. Three examples include Early Reading First, Early Learning Mentor Coach program, and Atlanta Speech School Partnership.

Early Reading First: Between 2006 and 2010 Sheltering Arms partnered with United Way's Early Learning Department to provide the federally funded Early Reading First (ERF) program in seven of our centers. ERF incorporated the use of a literacy-focused, research-based curriculum, Opening the World of Learning (OWL). To provide the foundation for future reading and school success, ERF program goals were: (1) Improve children's oral language skills (expressive and receptive language and vocabulary development); (2) Build children's alphabet knowledge (letter recognition); (3) Develop children's phonological awareness (rhyming, blending segmenting); (4) Increase children's print awareness; (5) Implement and maintain an SBRR, language and print-rich preschool environment to provide abundant opportunities for children to use print and practice literacy skills; and (6) Increase preschool teacher knowledge and use of SBRR to systematically address early literacy skills essential to future reading success including print awareness, alphabet knowledge, phonological awareness, and oral language. Professional development methods included intensive in-class coaching, study groups, training institutes and seminars, and model classroom observation. Under the leadership of United Way's Early Literacy Coaches, teachers became more skilled in gathering high-quality

data from progress monitoring tools and in using that data to inform instruction. Key assessment tools included the Peabody Picture Vocabulary Test, Third Edition (PPVT-III); Phonological Awareness and Literacy Screening (PALS) Pre-K; the Work Sampling System (WSS); OWL curriculum-embedded assessment; and the Early Language and Literacy Classroom Observation (ELLCO).

Early Learning Mentor Coach grant: Over the past 17 months, this federally funded grant in partnership with Quality Assist provided highly skilled mentor coaching that created a bridge between training and classroom practice to ensure teaching practices improved. Quality Assist is a highly respected training and technical assistance firm providing innovative solutions and proven approaches that raise the quality of early childhood care and education. With their support, Sheltering Arms implemented an Early Learning Mentor Coach Program to enhance its current professional development system. According to a comprehensive review on effective professional development, the National Staff Development Council (2009) identified four primary features associated with positive outcomes. Professional development produces meaningful results when it is: intensive, ongoing, and connected to practice; focused on specific curriculum content; supported by strong relationships; and aligned with larger system improvement priorities and goals. The Sheltering Arms Early Mentor Coach Program was a multi-dimensional approach that incorporated all of these features as well as: classroom, teacher and child assessments, classroom-based mentor coaching, monthly study groups for teachers, and a specialized training series for teachers. The program supported key staff in developing the knowledge and skills needed to effectively mentor coach and provided intensive mentor coaching support in 22 selected classrooms; created an agency-wide system for mentor coaching that now addresses ongoing professional development needs; and trained and certified 22

Curriculum Specialists and Instructional Lead Teachers to provide mentor coaching in all Sheltering Arms classrooms. The program also increased the quality of classrooms as measured by the Classroom Assessment Scoring System (CLASS: Pianta, LaParo, Harmre, 2008) domain – Instructional Support; increased scores in the *Infant and Toddler Components* of the *Assessment Profile for Early Childhood Programs*; and aligned the new mentor coach system with larger program improvements.

Atlanta Speech School Partnership: Sheltering Arms formalized our partnership with the Rollins Center for Language and Learning in 2011 by establishing a language and literacy professional development model project at our East Lake Early Education and Family Center. The Atlanta Speech School's Rollins Center for Language & Learning provides research-based, professional development in teaching language and literacy to teachers and school leaders working with children from birth through eighth grade. This project will put in place a personal coaching/intensive training/ eLearning model that will become systemic and sustainable by finding a balance between these learning modalities that is fully effective and that can be replicated. The following professional learning sessions/topics align evidence-based practices with the current curricular program at the East Lake Center. Training is being delivered through a blended delivery model, including "live" training sessions as well as eLearning sessions developed on Rollins' Read Right from the Start-Pre-K Project. This includes training on oral language development, early literacy development, assessment/use of data, and an integrated approach to language/literacy instruction. Following the training sessions, a Rollins facilitator will provide on-site support through coaching and mentoring. A typical coaching cycle involves demonstration teaching, co-teaching, observation and feedback. The Rollins facilitator also

provides embedded professional learning based on needs identified by teachers and staff and will also provide consult on an "as needed" basis

Even though we offer some high-quality professional development, our needs are significant. To offer teachers new and creative literacy approaches, with grant funding we will implement the Woodruff Art Center's Georgia Wolf Trap program. In this program, classroom teachers work with professional teaching artists on a monthly basis to learn drama strategies that promote learning in literacy skills including speaking, listening, reading and writing. This research based program builds drama skills in oral and non-verbal expression, creative and critical thinking, ensemble work and self-regulation. Professional learning activities with teachers include instruction in drama strategies, classroom demonstration, team teaching, coaching, video observation, reflection, documentation and assessment and how to adapt lessons to Inclusive learning environments. A Parent Caregiver workshop will focus on Interactive Read Aloud as a strategy in support of the Home and Family Connection. Unit content is based on high quality children's literature selected by the teacher and the teaching artist, with relevance to curriculum standards and children's' lives. Lessons are based on the Core Curriculum in Language Arts and the Georgia Performance Standards in Theatre for each grade level, using the "backwards design" template. The Alliance Theater Program incorporates best practices from early childhood education including thinking routines, brain-based learning and differentiation. Lessons can be adapted for specific populations such as special needs students. Language and literacy development skills are addressed though drama strategies including Listening and Comprehension, Phonological Awareness, Vocabulary Development, Expressive Language, Prereading and Pre- writing. Parent and caregiver workshop will focus on teaching Interactive Read Aloud.

In addition to the high-quality, standards-based professional development offered by the Woodruff Arts Center, we will also work with United Way to provide professional development for Center Management Teams, Lead Teachers, and Teachers at the four Sheltering Arms South Fulton Centers. For more than 10 years, United Way has supported the early childhood community and invested in innovative programs and outreach initiatives to improve the quality of early care and education for children ages birth to five. Over the past five years, United Way has worked collaboratively with partners to improve the quality of early care programs and providers and develop, strengthen, and grow literacy programs by providing:

- technical assistance to child care centers and training of child care providers to secure and maintain national accreditation,
- intensive professional development of early childhood professionals focused on evidencebased practices so that children to have the necessary skills to enter kindergarten ready to learn, and
- partnerships that provide linkages to the K 12 system and the early childhood community. Their experience and expertise as a four-time Early Reading First grantee uniquely positions them to provide professional development that meets the needs of the early childhood professionals, builds on best practices and lessons learned and are grounded in scientifically-based reading research (SBRR).

United Way's Leadership Institute for Language and Literacy is a four-day series of workshops focused on leading language and literacy improvement through a variety of best practices. The goal of the Institute is to increase knowledge and use of scientifically based reading research among leadership to systematically foster the development of early literacy skills essential to future reading success. Administrators will focus on developing and

implementing a Literacy Action Plan. They will develop transition teams to address the early education and school connection. The four day, five hour sessions will be offered to Fulton County district level staff, Sheltering Arms Center Directors and Curriculum Specialist, local Family Childcare provider leadership, and local childcare centers.

Further, United Way will provide two-day, five hour professional learning opportunities for Pre-K teachers. Based on the needs of the teachers, the professional learning topics may include but is not limited to:

- exploring the complexities of language development including comprehension,
   vocabulary and phonological awareness;
- assessing current practices and environments that support language and literacy
   development and learn explicit and implicit strategies for positive child outcomes;
- exploring the concept of classroom climate and ways teachers can strengthen the language environment;
- utilizing data to inform instruction;
- examining strategies for building partnerships with families in support of children's language and literacy skills;
- furthering teachers' skills in teaching new vocabulary;
- introducing phonological awareness skills and providing teachers with strategies and activities for use in the classroom;
- examining the stages of children's writing development, the literacy skills related to concepts about print and strategies for supporting children's early writing.

#### f. Assessment / Data Analysis Plan (5 points)

The Work Sampling System provides observational assessment to systematically document children's skills, knowledge, behavior, and academic accomplishments in seven domains. This reliable program enables continual progress monitoring from multiple sources, documented through developmental guidelines, checklists, and portfolios. Ongoing assessment is summarized three times per year (fall, winter, spring) for each child in an easy-to-read report that families can understand and administrators can readily use.

Bright from the Start Pre-K Operating Guidelines require teachers to use Georgia's Pre-K Child Assessment Tool (Work Sampling). Baseline GKIDS scores will be analyzed at the beginning of the 2013-14 school year. The percentage of proficient ratings scored by children who participated in the Striving Reader Grant will be compared to the children who did not participate to determine the impact of the resources provided by the grant.

New Teachers will receive online and face-to-face Work Sampling Online training as required by Bright from the Start. Fulton County Schools Pre-K Program Specialists will form Professional Learning Communities to give Pre-K Teachers a forum to discuss student documentation. This will help increase inner-rater reliability on the Developmental Checklist.

Assessment data is shared with parents during the three parent conferences per year for each child: in the fall, winter and spring. All Pre-K teachers have received training from the Georgia Department of Early Care and Learning in how to share assessment data with parents.

#### IV. Experience of the Applicant (10 points)

#### A. LEA Initiatives

Fulton County Schools has a strong track record of effectively implementing large, competitive grants at the federal, state, and private foundation level. Examples are included in the table below.

Competitive Grant Title	Funded Amount	Audit Findings
Smaller Learning Communities grant	\$5.2M	No audit findings
Readiness & Emergency Management for Schools grant	\$608,355	No audit findings
Teaching American History grant	\$989,801	No audit findings
Carol M. White Physical Education grant	\$1.5M	No audit findings
Mathematics and Science Partnership grant	\$440,356	No audit findings
Strategic Data Project grant	\$500,000	No audit findings

At the federal level, in 2008, Fulton County Schools received a \$5.2 million Smaller Learning Communities grant from the U.S. Department of Education to develop career-focused academies in four high-need high schools, including the targeted Creekside High School. The initiative has been successful; participating schools have seen increased student proficiency on the state tests, increased graduation rates, and increased enrollment in postsecondary education the year following graduation. Other competitive, federal grant awards include a \$608,355 Readiness and Emergency Management for Schools grant in 2009, a \$1 million Teaching American History grant in 2008, and a \$1.5 million Carol M. White Physical Education Program grant in 2004. At the state level, FCS has received multiple Mathematics and Science Partnership Program grants from the Georgia Department of Education – the current grant valued at \$440,356. Further, Fulton County Schools received a Strategic Data Project grant valued at approximately \$500,000 from the Center for Education Policy Research at Harvard University. The Strategic Data Project, funded by the Bill & Melinda Gates Foundation, is a national education initiative to help school district and state leaders increase student achievement and attainment through data-informed decision-making.

## **B.** Initiatives Implemented Without Outside Funding Support

FCS has developed and implemented numerous education programs designed to increase student achievement using general operating funds. These programs attend to the delivery of student-focused instruction, ongoing assessment, use of data, and continuous improvement. Our

benchmark assessment program, known as Checkpoints, assesses student mastery of the Georgia Performance Standards (GPS) in a pre-test/post-test format each semester. Teachers and principals have easy access to Checkpoints data for formative instructional planning, as well as placement of students within the on-level, advanced or accelerated curriculum through an online Student Achievement Management System (SAMS). Teachers access SAMS to support instructional practices through pacing guides, units, lesson plans and instructional resources for all curricular areas and grade levels. The utilization of these formative assessments and the analysis of student-specific data have enabled teachers to implement differentiated learning strategies to improve student achievement. Since initial implementation of the GPS, tools such as Checkpoints and SAMS have helped the district demonstrate steady gains in the percentage of students meeting and exceeding state standards in all grades and subjects.

## **C.** Capacity to Coordinate Resources

As demonstrated through our history with successful implementation of multiple federal, state and private grants and internal initiatives, FCS staff and faculty have the capacity and expertise to successfully implement large, complex initiatives. FCS will implement the proposed Striving Reader project on time and within budget. The FCS management team has extensive experience working across departments and schools as well as with external partners to achieve project goals. Staff members from partnering organizations, i.e., United Way, Sheltering Arms, and the Woodruff Arts Center, all have experience implementing complex projects that are time and budget constrained.

#### D. Sustainability of Initiatives Implemented by the LEA

FCS is committed to the Striving Reader project and values the need to provide high-quality literacy support to targeted schools. Dr. Robert Avossa, the superintendent, has made this

initiative a district priority. Establishing the grant committee and conducting needs assessments have provided a solid foundation for FCS' Striving Reader grant and have allowed district and school leaders to plan with the end in mind. That is, the district and targeted schools have established long-term goals and incorporated sustainability considerations into their literacy plans. FCS will sustain programming beyond the grant period by securing funding from a variety of sources. FCS general operating funds will be used to support literacy investments. Title II, Part A funds will help support professional development in literacy. Grant funding from local and national philanthropic organizations will be pursued to sustain the literacy interventions over time. Prospective funders who have a philanthropic focus on supporting literacy initiatives include: Laura Bush 21st Century Librarian Program, National Endowment for the Humanities, The Libri Foundation, The Braitmayer Foundation, The Malone Family Foundation, etc. The local business community also will be solicited for corporate contributions to support literacy interventions, e.g., Dollar General, Verizon, AT&T, Target, Wal-Mart, Sylvan Dell Publishing, Houghton Mifflin Harcourt, Barnes and Noble, ING, Sun Trust, etc.

#### V. Resources (10 points)

#### A. Coordination with Existing Programs and Family Literacy Services

The district has the capacity to implement with fidelity a large, complex grant like the Striving Reader Comprehensive Literacy Project and align resources to complement existing funding streams. FCS is not included in the state's Race to the Top grant, nor does it receive any School Improvement Grant funding. Thus, FCS is currently not implementing any district-wide, federally-funded reform initiatives that might absorb limited capacity within schools. The targeted schools are willing and excited about implementing a Striving Reader grant. The table

below summarizes select state and federal funding received by the district and allocated to the targeted schools and centers.

Resources Available	Title I Funds	Title II Funds	Bright From the Start Funds
Fulton County Schools	\$20,685,036	\$2,330577	\$5,650,000
Bear Creek MS	\$287,040	n/a	n/a
Bethune ES	\$197,440	n/a	\$98,530
Campbell ES	\$248,320	n/a	\$59,806
Creekside HS	n/a	n/a	n/a
E.C. West ES	\$162,134	n/a	\$158,336
Love T. Nolan ES	\$200,640	n/a	\$109,071
McClarin HS	\$76,480	n/a	n/a
Oakley ES	\$196,160	n/a	\$59,806
Palmetto ES	\$132,160	n/a	\$109,071
Sheltering Arms (4 centers)	n/a	n/a	\$473,308

Title I is a federally funded program designed to ensure that all children have a fair, equal, and significant opportunity to obtain a high-quality education and reach, at a minimum, proficiency on challenging state academic standards and state academic assessments. The district's Title I Office provides Title I schools with extensive technical assistance on the appropriate use of funds to comply with federal funding rules and regulations to ensure that funds supplement and not supplant existing resources. Title I funding will complement Striving Reader investments in literacy. Title II funding is held at the district level and supports all schools; individual schools do not receive a Title II allocation. The purpose of Title II, Part A is to increase the academic achievement of all students by helping schools and districts improve teacher and principal quality and ensuring that all teachers are highly qualified. Priorities for the district's Title II, Part A funding include: moving all non-highly qualified teachers to highly qualified status within an appropriate timeframe, assisting special education teachers with gaining the content knowledge necessary to add content concentrations to their certificates.

revising procedures for selecting and retaining professionally certified and highly qualified teachers, and supporting professional development activities aimed at building teacher and principal effectiveness. The purpose of Title II, Part D is to improve student academic achievement through the use of technology in elementary schools and secondary schools. Title II, Part D formula grants for 2010–2011 created a scaffold upon which the Striving Reader Grant can continue to build. Besides having basic literacy skills, today's students also need technology skills for communicating, investigating, accessing and using information, computing, thinking critically about messages inherent in new media, and understanding and evaluating data. Georgia Department of Early Care and Learning (**Bright from the Start**) is responsible for meeting the child care and early education needs of Georgia's children and their families. Currently, FCS' Pre-K program provides 6.5 hours of instructional time, five days per week, and 160 days per year for eligible children. The school district receives state lottery funding through Bright from the Start to pay for classroom teachers, equipment, materials, and supplies to support its Pre-K program. The portion of the Pre-K grant funds that are allocated to the school level budgets are for teacher and teacher assistant salaries, substitutes, and benefits. The district also allocates funds to school budgets for instructional materials and supplies, field trips and postage. The remaining Pre-K grant funds are kept at the district level for distribution to schools as needed and for support of students, parent involvement, teachers, and classrooms. Bright from the Start funding for the Sheltering Arms early learning centers covers teacher and assistant salaries and benefits, instructional materials and supplies, and other non-instructional costs.

Federal funding from Title I and II as well as state funding from Bright from the Start will complement investments made with Striving Reader funds to ensure alignment with student needs. FCS will incorporate Striving Reader plans and funds into its annual planning and review

process in order to ensure funds are used to supplement, not supplant, Federal, state or local funds and to ensure alignment of resources. As schools submit their School Improvement Plans coupled with their Title I and Title II Plans to their Area Superintendents and to the Assistant Superintendent for Curriculum and Support for review, close attention will be paid to the alignment of identified student needs, instructional strategies to address the needs, timelines for implementation and monitoring, and budgets, to ensure that all resources are focused and converge to support student achievement in the area of literacy and will not be used to supplant public funds. Area Superintendents provide feedback to schools on drafts and must sign-off on the final versions of the school plans.

#### VI. Management Plan and Key Personnel (10 points)

Administrators, faculty members and program staff from FCS, United Way, Sheltering Arms and Woodruff Arts Center have the capacity and expertise to successfully implement our Striving Reader grant. Qualifications for key personnel are laid out below.

#### A. Management Plan and Key Personnel Responsible for Grant Implementation

The FCS management team has extensive experience working across departments and with external partners to achieve project goals and thus will implement the proposed project on time and within budget. Faculty from partnering institutions all have experience implementing complex projects that are time and budget constrained. The following individuals are qualified for their role and committed to improving literacy in targeted schools and early learning centers. The full time equivalent (FTE) for Fulton County Schools' staff to implement the grant is included in parentheses.

<u>Dr. Robert Avossa – FCS Superintendent (0.025 FTE)</u> – will be ultimately responsible for grant implementation. Dr. Avossa will keep the Fulton County Board of Education briefed on grant

progress and results and will allocate the necessary resources to ensure fidelity of implementation. Dr. Avossa received his Ph.D. from Wingate University.

<u>Dr. Linda Anderson – FCS Deputy Superintendent Instruction (0.05 FTE)</u> will chair the Striving Reader Governing Board and provide strategic oversight for grant implementation. Dr. Anderson reports directly to the Superintendent; she received her Ph.D. in Educational Leadership from Mercer University.

Amy Krause – FCS Assistant Superintendent Curriculum and Support (0.10 FTE) will be accountable for the Striving Reader grant and will supervise the Striving Reader Project Director to integrate proposed strategies and supports with other system processes to ensure alignment. Ms. Krause has served as the district's liaison on several literacy initiatives including Reading Recovery with Georgia State University and Reading First with the Georgia Department of Education. As a former reading specialist in the state of Alabama, Ms. Krause understands the components of a balanced literacy approach. Ms. Krause holds a Specialist degree in Educational Leadership and a Master of Arts in Education with a concentration in Early Childhood and also Administration and Instructional Supervision.

Dr. Vic Shandor – Instructional Area Superintendent (0.1 FTE) is the Instructional Area Superintendent for the Creekside cluster of schools—the main feeder pattern in this grant. He will serve on the Striving Reader Governing Board and will ensure vertical alignment of curriculum and professional learning across Striving Reader schools. In his capacity as a member of the FCS Executive Leadership team, Dr. Shandor will communicate best practices to schools across the district to support sustainability of Striving Reader strategies. Dr. Shandor holds a Master's degree in Special Education and an Ed.D. in Educational Leadership.

Reader project and manage the grant budget. Mr. Wallace will serve as a bridge among the schools and the functional areas involved. Externally, he will liaise with project partners on an operational level and will work collectively with partners to ensure their services are integrated into the project design. Mr. Wallace has most recently served as Project Director for the district's \$5.2 million Smaller Learning Communities grant. He has extensive experience managing complex projects, involving multiple partners, with significant reporting requirements. Mr. Wallace holds a Master of Arts in Education with a concentration in Instructional Technology and a Specialist in Education with a concentration in Educational Leadership. Katrina Mitchell – UWMA Senior Director, Education will serve on the Striving Reader Governing Board. Ms. Mitchell is responsible for coordinating all professional learning for Sheltering Arms faculty and FCS Pre-K teachers in targeted elementary schools. Amy Hobart – Sheltering Arms Director of Early Care and Education will sit on the Governing Board and act as liaison for the Sheltering Arms Striving Reader component. Ms. Hobart designs and delivers training to enhance the effectiveness of the Sheltering Arms teaching and family support staff based on national competency goals and indicators in early education, and provides program-level consultation and training to build the capacity of the center management teams in developmentally appropriate practice.

Larry Wallace – FCS Striving Reader Project Director (1.0 FTE) will coordinate the Striving

<u>Carol Jones – Woodruff Arts Center, Alliance Theatre - Director of Institute for Educators and Teaching Artists</u> will serve on the Striving Reader Governing Board and is responsible for coordinating all professional learning for teachers participating in the Alliance Theatre's literacy-based programs Pre-K – 2 Georgia Wolf Trap Early Learning Through the Arts, Reader's Theatre, and Collision Plus.

# **B.** Commitment to Implementation Plan

The individuals named in the table below support the district's Striving Reader grant proposals and are committed to implementing grant strategies and activities with fidelity. The Instructional Area Superintendents are champions of the Striving Reader grant because it provides more focused attention to targeted schools' literacy needs.

Site/District	Individual Responsible	Supervisor		
Site-Level Coordinators - Fulton County Schools				
Bear Creek MS	Darron Franklin – Principal	Vic Shandor – Instructional Area Superintendent		
Bethune ES	Zina Rhodes – Principal	Iris Moran – Instructional Area Superintendent		
Campbell ES	Denine Cadet - Principal	Vic Shandor – Instructional Area Superintendent		
Creekside HS	Earnest Killum – Principal	Vic Shandor – Instructional Area Superintendent		
Evoline C. West ES	Catherine Smith – Principal	Vic Shandor – Instructional Area Superintendent		
Love T. Nolan ES	Chandra Lemons – Principal	Iris Moran – Instructional Area Superintendent		
McClarin HS	Anita Lee – Principal	Susan Dorenkamp – Instructional Area Superintendent		
Oakley ES	Vonnie Thompson - Principal	Vic Shandor – Instructional Area Superintendent		
Palmetto ES	Carlene Millen - Principal	Vic Shandor – Instructional Area Superintendent		
Site-Level Coordinators - Shelterin	ng Arms			
East Point Center	Kathy Bolling – Acting Director	Bernice Paschal – Program Coordinator		
Oakley Township Center	Ron McNair – Center Director	Bernice Paschal – Program Coordinator		
Stonewall Tell Center	Rosalyn Williams – Center Director	Lee Shaw – Program Coordinator		
Welcome All Center	Linda Rhea – Center Director	Bernice Paschal – Program Coordinator		
Professional Learning Coordinator	Lisa McDermott - Facilitator	Karen Cox – Executive Director, Professional Learning		
Instructional Technology	Mindy Ramon - IT Training	Kathy Politis – Director,		
Coordinator	Support Coordinator	Instructional Technology		
Literacy Assessment Coordinator	Mary Rulo – Support Specialist, ELA	Sherrie Moss – Director, ELA		
Purchasing	Professional Assistant	Larry Wallace – Striving Reader Project Director		

#### VII. Sustainability Plan (10 points)

Fulton County Schools' Striving Reader grant can serve as a blueprint that can be scaled and replicated to build principal, early learning site director and teacher capacity to improve literacy achievement for all of our students from birth through 12<sup>th</sup> grade. Our targeted schools and Sheltering Arms' early learning centers will become demonstration sites for how to systemically align multiple funding sources to improve literacy across all content areas. The district will create the Striving Reader Governing Board comprised of key personnel from the central office, targeted schools, United Way, Sheltering Arms, and the Woodruff Arts Center. The governing board, chaired by Dr. Anderson, will meet biannually to review program data, assess results, monitor progress toward goals and sustain program outcomes over time. Board members will serve as ambassadors to share best practices at local and state literacy forums. Through the district's experience with other large-scale initiatives, it has developed a healthy appetite for data analysis and program improvement. For example, annual evaluations of the Smaller Learning Communities grant have pushed participating schools to reconsider certain approaches and develop new strategies to not only meet grant objectives, but to ensure grant activities become embedded in schools' strategic plans beyond the life of the grant. These lessons learned will be carried over to the implementation of the Striving Reader grant.

# A. Expanding the Lessons Learned with other Schools and New Teachers

A goal of the Striving Reader grant is to identify best practices at participating schools and share those strategies with schools throughout the district to ensure sustainability. At the district level, the communication of best practices will be the responsibility of the Instructional Area Superintendent (Dr. Vic Shandor) and the Project Director. Participating schools will share lessons learned at the district's annual Best Practices Conference for teachers, instructional staff

and school leaders. In addition, participating schools will be expected to share their experiences with all schools and divisions within the district through technical assistance workshops, school site visits, and administrative staff meetings. For example, teachers of English learners in Striving Reader schools can demonstrate through lesson plans how they scaffold instruction by using best practices for EL when developing oral language, reading skills, and writing.

# **B.** Extending the Assessment Protocol Beyond the Grant Period

Beyond the life of the grant, the Dynamic Indicator of Basic Early Literacy Skills (DIBELS Next) and Scholastic Reading Inventory (SRI) can be used to provide essential data for all students. Not only does DIBELS Next provide a fluency measure, it also assesses early phonemic awareness and first sound fluency of an individual student. The SRI provides benchmark assessments for the identification of students' reading skills; SRI guides teachers to differentiate and offer intervention strategies for struggling students. Students receive a Lexile score based on the comprehension of a text which has an equivalent reading level. Once a student masters one level, the program gives another reading passage at a higher level. Media centers categorize books by their Lexile levels; therefore, SRI helps match the reader to the appropriate text for 75% reading accuracy rate. An accuracy rate ensures that appropriate challenge is built in, but the level of frustration for the student will be low. The grant-sponsored professional development for DIBELS Next and SRI will ensure that all staff in targeted schools will be trained in the use of these assessments.

#### C. Extending the Professional Learning Practices beyond the Grant Period to New Staff

UWMA will provide Sheltering Arms early learning teachers and FCS Pre-K teachers with the skills and knowledge to enhance the early language, literacy, and pre-reading development of young children, particularly those from low income families, through strategies and professional development that are grounded in scientifically-based reading research and family literacy. The professional development plan systematically addresses early literacy skills essential to future reading success by providing seminars, field trips to model classrooms, study groups, inclassroom coaching, summer institute and local and national conferences. The success of UWMA's programs can be measured by the quality of the classroom environment, child outcomes that assess the main skills predictive of reading success, the use of valid assessment instruments, and the professional learning opportunities provided to teachers. Aspects of the Striving Reader professional learning practices delivered by United Way that will be continued beyond the grant period include: enhancing classroom learning environments, providing teachers with new ways to help children improve their language, providing coaching and early literacy training for teachers to help them fully integrate literacy throughout their classrooms, engaging families in their child's early reading experiences to reinforce these skills at home.

As Striving Reader schools bring on new staff in future years, literacy training will be provided as part of new teacher development. Curriculum contacts (High School Department Chairs, Middle School Coordinators, and Elementary Curriculum Support Teachers) will provide opportunities for new teachers to learn grant-funded strategies, such as those learned through the partnership with the Woodruff Arts Center, and use resources during the first two years of induction as a part of each school's new teacher support program. These programs support the new teacher's transition into the school. An assigned mentor teacher will work with new staff as they begin to plan and implement instructional strategies that support the school's literacy plan.

#### D. Sustaining Technology beyond the Grant Period

On November 8, 2011 Fulton County voters extended a one-penny sales tax to upgrade technology in classrooms and build new schools. The SPLOST (Special Purpose Local Option

Sales Tax) education tax is expected to raise \$912 million for Fulton County school improvements over its five-year lifetime. The SPLOST proposal calls for technology enhancements, particularly in the areas of wireless, mobile learning devices for student use, updated video and audio recording tools, improved and expanded distance learning for students, virtual space for digital student work, interactive classroom websites with curriculum resources and assignments, updated equipment for technology and career-oriented classes, teacher/student communication and collaboration tools, and online professional learning resources for staff. The district's technology plan will help sustain the Striving Reader investments made in educational technology.

#### **VIII.** Evaluation – Assurance of Compliance with GADOE Requirements

Fulton County Schools will adhere to all OMB, EDGAR, GPRA, GADOE Performance Measures, and grant evaluation requirements. The district will prepare, according to GADOE requirements, an annual evaluation report by June 30<sup>th</sup> each year to document progress towards achieving grant goals.

# IX. Appendices

- A. Comprehensive Literacy Needs Assessment
- B. Literacy Plan
- C. Letter of Support United Way of Metropolitan Atlanta
- D. Letter of Support Sheltering Arms
- E. Letter of Support Woodruff Arts Center
- F. School Level Data for all Schools in FCS
- G. ITBS 2010 Results
- H. Reading / English Language Arts AMO Results
- I. Map of Targeted Early Learning Centers and Schools
- J. Striving Reader Comprehensive Literacy Grant Specific Program Assurances
- K. Letter of Support Sheltering Arms Pre-K Faculty

# A. Comprehensive Literacy Needs Assessment

The district does not have a single needs assessment document that reflects all of the data collection and analysis that was performed for this grant. The core grant committee from the central office plus the faculty and administrators in the targeted schools and centers reviewed a variety of data sources as part of the needs assessment process including:

- Criterion-Referenced Competency Tests (CRCT) performance data for elementary and middle school students
- End of Course Tests (EOCT) performance data for high school students
- 3<sup>rd</sup>, 5<sup>th</sup>, and 8<sup>th</sup> grade Writing Assessments
- Graduation data for high school students
- Iowa Tests of Basic Skills (ITBS) for 3<sup>rd</sup>, 5<sup>th</sup>, and 8<sup>th</sup> graders
- Checkpoints formative assessment data
- Title I Plans
- School Improvement Plans
- Intensive School Plans
- Socio-economic data
- AYP data
- Mobility data
- Attendance data
- Discipline data
- Pre-K waiting lists
- Preschool Special Education (PSE) classroom data
- Georgia Pre-K work sampling data

#### B. Literacy Plan

Fulton County Schools does not have a documented literacy plan that can be attached to this grant. The literacy leadership through the English/Language Arts Department references research to determine best practice in literacy instruction. The foundational documents are the reports from the Carnegie Corporation: *Time to Act: An Agenda for Advancing Adolescent Literacy for College and Career Readiness*, 2010; Writing Next: Effective Strategies to Improve Writing of Adolescents in Middle and High School Literacy, 2006; Reading Next: A Vision for Action and Research in Middle and High School Literacy, 2004. For the primary grades, the work of Donald Graves, Lucy Calkins, Richard Allington, Ralph Fletcher, Fountas and Pinnell, and others, form the framework for literary instruction.

A balanced literacy approach through Writer's and Reader's Workshops (Shared Reading and Interactive Read Aloud, Mini Lesson, Teacher Modeling, Student Writing and Teacher Conferencing, and Sharing) has been the instructional focus of the English/Language Arts Department. Because the systemic approach to literacy was fragmented with varieties of writing and reading programs, we have adopted the workshop approach for K-12 Language Arts classes.

The CRCT is designed to measure how well students acquire the skills and knowledge described in the Georgia Performance Standards. The reading class is additional to the Language Arts class that every student takes. The middle school reading course is skills driven. The students perform poorly on comprehension, vocabulary, and fluency elements in reading. While certification satisfies minimum requirements to teach the course, the students often continue to receive instruction in traditional pedagogy that did not work the first several times. The younger students come to school with limited schema of reading readiness, such as reading left to right and top to bottom, and their connections may never reach text to self or text to text connections.

These poor readers need connections to reading other than verbal/linguistics; they need music and art and kinesthetic intelligence activation, not to mention the technology connections.

Classes are encouraged to create Reader's Theater presentations so that students are often on their feet and addressing the listening/speaking/viewing standards.

To complement the work in the anthologies, students read novels assigned to each grade level. Unfortunately, very little choice is afforded the non-reader. Teachers are advised to teach one novel per semester: the first semester novel study is teacher directed; the second semester novel study is student driven through literature circles or other cooperative forms. The intent is to gradually release the responsibility of instruction from the teacher to the student.

# C. Letter of Support - United Way of Metropolitan Atlanta

**United Way of Metropolitan Atlanta** 

100 Edgewood Avenue, N.E. Atlanta, Georgia 30303 404.527.7200



December 6, 2011

Dr. Robert Avossa Superintendent Fulton County Public Schools 786 Cleveland Avenue SW. Atlanta, GA 30315

Dear Superintendent Dr. Robert Avossa:

I am writing to you as Vice President of Education at United Way of Metropolitan Atlanta to express our support for Fulton County's application for the Striving Readers Comprehensive Literacy Project. For more than 10 years, United Way of Metropolitan Atlanta has supported the early childhood community through Smart Start and invested in initiatives like Early Reading First, a USDOE grant program that sustain our education goals to see that children enter school ready to learn, avoid risky behaviors and graduate prepared for careers.

United Way has long been a leader in early care and education services to parents and children from birth to age five. Smart Start has successfully led the state's efforts to improve and enhance the well-being of Georgia's children and has collaboratively engaged other state agencies, parents, child care providers, local school systems, early childhood professional organizations, children's advocacy groups, the business and philanthropic community, higher education and other stakeholders to serve Georgia's children effectively and efficiently.

United Way has worked collaboratively with local, state and regional organizations in advancing programs, refining innovative ideas into best practice models and incorporating lessons learned from large scale grant-making. Relevant examples are in our early learning community-based partnership initiative and the coordination of the coalition of early childhood advocates and professionals who have implemented four U.S. Department of Education-funded Early Reading First grants.

United Way also has a reputation for thoughtfully and strategically convening stakeholders at state-wide and regional levels. One example is our convocation the Early Education Commission that researched best practices in early learning and the consequent impact on Georgia's economic development. Having identified best practices that result in solution-driven strategies that can be sustained over time, the Commission recommended the creation of the Georgia Early Education Alliance for Ready Students (GEEARS) to ensure that advocacy for early education work continues.

Over the past five years, United Way has invested more than 36 million dollars in local, state and federal funding in support of young children and their families. Included are:

· Grants to early childhood providers to provide scholarships to families to cover child care costs

Visit us online at unitedwayatlanta.org
To find or give help, dial 2.1.1

#### **United Way of Metropolitan Atlanta**

100 Edgewood Avenue, N.E. Atlanta, Georgia 30303 404.527.7200



- Technical assistance to child care centers and training of child care providers to secure and maintain national accreditation
- Intensive professional development of early childhood professionals focused on evidence-based practices so that children to have the necessary skills to enter kindergarten ready to learn
- Support services and resources for families that promote parent leadership, understanding of developmental milestones and prevention of child abuse and neglect
- High quality home visiting that matches interested parents with professionals who provide information and support during a child's first three years
- Partnerships that provide linkages to the K 12 system and the early childhood community
- Opportunities for young children and their families to have quality educational and social experiences that support a successful transition to kindergarten
- Engaging the civic, business and social service community in supporting strategies and initiatives that improve outcomes for early education in Atlanta and throughout Georgia

United Way of Metropolitan Atlanta pledge our support by providing high quality professional learning opportunities based on scientifically based reading research for administrators, teachers, center directors, and family childcare providers. We appreciate this opportunity to partner with Fulton County Public Schools and we enthusiastically endorse the application for the Striving Readers Comprehensive Literacy Project.

Sincerely,

Navella Jean Walker Vice President, Education

Javella Jon Walker, Ph D.

Visit us online at unitedwayatlanta.org
To find or give help, dial 2.1.1

#### D. **Letter of Support – Sheltering Arms**



# Sheltering drms

#### EARLY EDUCATION AND FAMILY CENTERS

December 8, 2011

BOARD OF DIRECTORS T. Shawn Lanier Vice Chairman
Timothy J. Pakenham
nmediate Past Chairm
John S. McColl Holly H. Hughes

Kent E. Blackmon, PMP W. J. Blane Bennie Boswell, Jr. Rhonda Burnough Gerry Carson
Wendy L. Conover
Darrell Cooper
Vincent Crawford
Blair Curtis
Mark Dvorak Anthony Embrey Paige Green
Cathy Hilton
Deva Hirsch
Jeff Kammerer
Donna Lowry
Pegui Mariduena
thur J. McClung, Jr. Canditra McLemore John Mears John Mears
Rod Odom
A. Summey Orr III
Lovette Russell
Caryn Schilstra
W. Ross Singletary II
Michael Smith Jaclen Steele

BOARD OF ADVISORS Dr. James Bland Trey Childress Jocelyn Dorsey Charles F. Easley Sr.

HONORARY BOARD MEMBERS Anne H. Carson Stiles Y. Conrad Robert H. Gunn Jr. Janet Johnson Virginia S. Williams President / CEO Elgine P. Draeger

www.shelteringarmsforkids.com



Dr. Robert Avossa Superintendent - Fulton County Schools 786 Cleveland Ave., SW Atlanta, Georgia 30315

Dear Dr. Avossa:

It is an honor to provide this letter of support for Fulton County Schools' application for a Striving Readers grant. We are very pleased to be included as a partner in the application.

Sheltering Arms was established in 1888, and since 1990 the number of Sheltering Arms centers has almost doubled from 9 to 16, with an increase in daily capacity from 744 to more than 2,300 children, and services have been added to better address the needs of the family and the community. As a result, the budget has grown from \$3.5 million in 1991 to more than \$26 million today. The agency's programs include Early Head Start for infants and toddlers, Head Start for three and four year olds, the Georgia Pre-kindergarten Program for four year olds, and early childhood education with fees based on family size and income. Sheltering Arms programs are accredited by the National Association for the Education of Young Children (NAEYC), and have been recognized as a Head Start Program of Excellence, Head Start's highest level of recognition for high quality.

In 2004, Sheltering Arms conducted a \$15 million capital campaign to build four state-of-the-art Early Education and Family Center facilities in south Fulton County. Fulton County Schools was an important partner in this undertaking, providing land adjacent to elementary schools for three of the new facilities. This partnership has endured, and by partnering with Fulton County Schools we are able to provide an innovative model that 1) improves teacher retention and recruitment by providing affordable, convenient early childhood education, 2) improves school readiness in an area that has struggled with performance standards, and 3) develops improved school readiness strategies by tracking the performance of Sheltering Arms alumni in Fulton County elementary schools.

We appreciate this opportunity, and pledge to assist in every way possible to produce a nationally acclaimed Striving Readers initiative.

Sincerely,

Elaine P. Draeger President/CEO

Elaine P. Dragger

EPD/cb

#### E. Letter of Support – Woodruff Arts Center



December 13, 2011

Dr. Robert Avossa Superintendent, Fulton County Schools 786 Cleveland Ave. SW Atlanta, GA 30315

RE: Grant request on behalf of Fulton County Schools

Dear Dr. Avossa:

I am delighted to submit a letter in support of the application by the Fulton County Schools for continuing grant support from the Georgia Department of Education under the Striving Readers Program. The Woodruff Arts Center through its various artistic divisions is a major supporter of arts in education (arts integration) as well as a leading supporter of education in the arts. As a stated part of our mission we seek to provide excellence in both arts and education. We interact on and off our campus with children in Georgia schools over a half million times a year. In this effort we have an excellent, long standing and highly valued relationship with the Fulton County Schools.

What is truly remarkable is that our collection of visual arts (High Museum), dramatic arts (Alliance Theater), musical arts (Atlanta Symphony Orchestra) and our in school arts programming (Young Audiences) each support major educational programming aimed at literacy and language development. "I See Literacy," "Sound Learning," "GA Wolf Trap," "Arts4Learning" and "Collision Plus," are each examples of excellent arts integrated programming that address these challenges with positive results.

In addition, our education teams have worked with six Fulton County schools in some experimental research under the Wolf Trap Program that has shown measurable improvement in language development and writing skills. The partnership with the Kennedy Center currently supports programs in two Fulton County schools whereby each grade level has an opportunity to experience a featured work from our Center along with four classroom sessions focused on 21st Century skills through arts integration.

1280 Peachtree St. NE Atlanta GA 30309

T 404 733 4200 F 404 733 4393

www.woodruffcenter.org

Dr. Robert Avossa December 13, 2011 Page 2

I am particularly pleased to support the application of our educational colleagues in the Fulton County School System – not only because they are long standing collaborators who share with us a commitment to address these challenges – but also because they are one of the few systems seeking to integrate arts as a key element in their proposal.

We consider ourselves lucky to have such partners in our shared effort to help increase student learning in literacy and outcomes in life through arts integration. Please know that their application has our unqualified support and endorsement. Please feel free to call with any questions you may have.

With kind regards,

Sincerely yours,

Joseph R. Bankoff President & CEO Woodruff Arts Center

404 733 4257

#### F. School Level Data for all Schools in FCS, based on 2010-2011 school year

**Elementary Schools** 

Elementary S	CHOOIS								
				M			3 CRCT ding		5 CRCT ding
Elementary School	% FRL	% SWD	% EL	Mo- bility Rate	Met AYP?	# Students Did not Meet	% Students Did not Meet	# Students Did not Meet	% Students Did not Meet
Abbotts Hill	14%	13%	4%	24%	Yes	4	3%	3	2%
Alpharetta	20%	22%	8%	26%	Yes	5	5%	1	1%
Amana Charter	NA	6%	NA	18%	Yes	2	3%	4	7%
Barnwell	12%	12%	4%	16%	Yes	1	1%	0	0%
Bethune	86%	9%	0%	42%	Yes	23	21%	15	11%
Birmingham Falls	2%	12%	0%	16%	Yes	0	0%	1	1%
Brookview	96%	12%	0%	83%	Yes	10	14%	15	22%
Campbell	90%	12%	16%	36%	No	8	7%	12	9%
Cliftondale	63%	8%	0%	37%	Yes	12	10%	11	9%
Cogburn Woods	14%	11%	8%	22%	Yes	2	1%	6	4%
Conley Hills	95%	12%	0%	52%	Yes	11	16%	7	13%
Crabapple Crossing	4%	9%	2%	11%	Yes	1	1%	2	2%
Creek View	14%	9%	7%	25%	Yes	2	1%	4	2%
Dolvin	11%	12%	9%	18%	Yes	3	2%	2	1%
Dunwoody Springs Charter	72%	13%	17%	44%	Yes	1	1%	7	7%
Feldwood	87%	12%	0%	49%	No	19	18%	18	13%
Findley Oaks	8%	13%	5%	15%	Yes	0	0%	0	0%
Fulton Sunshine Academy	8%	7%	5%	32%	Yes	0	0%	0	0%
C. H. Gullatt	96%	11%	2%	62%	Yes	6	18%	6	15%
Hamilton E Holmes	93%	16%	2%	63%	Yes	8	14%	15	22%
Hapeville	95%	9%	29%	53%	Yes	27	22%	12	11%
Heards Ferry	7%	12%	2%	21%	Yes	0	0%	1	1%
Hembree Springs	33%	18%	17%	26%	Yes	1	1%	4	3%
Heritage	96%	11%	1%	77%	No	26	26%	25	21%

				Мо-		Rea	CRCT ding	Rea	5 CRCT ding
Elementary School	% FRL	% SWD	% EL	bility Rate	Met AYP?	# Students Did not Meet	% Students Did not Meet	# Students Did not Meet	% Students Did not Meet
High Point	67%	13%	34%	33%	Yes	12	11%	6	8%
Hillside	52%	14%	25%	35%	No	8	7%	3	3%
Ison Springs	75%	14%	22%	61%	Yes	15	15%	8	9%
Esther Jackson	64%	17%	25%	42%	Yes	8	9%	16	25%
Lake Forest	97%	13%	65%	29%	No	12	9%	7	9%
Lake Windward	7%	20%	8%	22%	Yes	5	3%	4	3%
Seaborn Lee	83%	9%	0%	46%	Yes	12	16%	9	10%
S. L. Lewis	89%	13%	1%	51%	Yes	12	13%	15	20%
Liberty Point	86%	14%	0%	39%	Yes	5	5%	14	12%
Main Street Academy	52%	4%	1%	46%	Yes	7	9%	5	11%
Manning Oaks	37%	11%	14%	33%	No	7	6%	10	8%
Medlock Bridge	13%	12%	5%	30%	Yes	1	1%	1	1%
Mimosa	89%	12%	58%	37%	Yes	24	16%	11	9%
Mt. Olive	88%	18%	8%	65%	Yes	9	13%	9	14%
Mountain Park	8%	14%	1%	16%	Yes	1	1%	1	1%
New Prospect	14%	17%	8%	27%	Yes	1	1%	2	2%
Love T. Nolan	87%	12%	0%	44%	Yes	24	18%	40	29%
Northwood	28%	13%	11%	22%	No	8	6%	2	2%
Oak Knoll	94%	12%	28%	52%	Yes	22	25%	11	14%
Oakley	83%	11%	6%	37%	Yes	16	15%	15	11%
Ocee	14%	16%	9%	19%	Yes	5	4%	0	0%
Palmetto	87%	14%	10%	44%	Yes	4	8%	9	15%
Parklane	97%	10%	14%	48%	No	16	23%	13	19%
Randolph	64%	8%	0%	52%	Yes	5	6%	15	13%
Renaissance	74%	13%	0%	46%	Yes	25	19%	9	9%
River Eves	43%	11%	11%	33%	Yes	8	6%	7	5%
Roswell North	30%	11%	11%	26%	Yes	7	5%	8	6%
Shakerag	4%	11%	7%	21%	Yes	1	1%	0	0%

							CRCT		CRCT ding
Elementary School	% FRL	% SWD	% EL	Mo- bility Rate	Met AYP?	# Students Did not Meet	% Students Did not Meet	# Students Did not Meet	% Students Did not Meet
Spalding Drive Charter	43%	7%	16%	32%	Yes	5	9%	3	6%
State Bridge Crossing	11%	9%	5%	20%	Yes	0	0%	0	0%
Stonewall Tell	53%	8%	0%	34%	Yes	14	9%	10	7%
Summit Hill	5%	11%	0%	12%	Yes	0	0%	2	1%
Sweet Apple	4%	17%	1%	13%	Yes	2	1%	1	1%
Harriet Tubman	93%	11%	11%	67%	Yes	12	15%	5	6%
Evoline C. West	74%	9%	6%	40%	Yes	7	7%	22	16%
Wilson Creek	7%	7%	10%	20%	Yes	2	2%	1	1%
Woodland Charter	57%	16%	14%	44%	Yes	5	4%	7	7%

Note: Schools targeted for the Striving Reader grant are highlighted.

Source: Fulton County Schools Administrative Records and Georgia Department of Education; Data for 2010-11 school year.

#### **Middle Schools**

				Mo-		Grade 8 CR	CT Reading
Middle School	% FRL	SWD	% EL	bility Rate	Met AYP?	# Students Did not Meet	% Students Did not Meet
Amana Charter	9%	9%	8%	25%	Yes	0	0%
Autrey Mill	9%	8%	4%	12%	Yes	4	1%
Bear Creek	86%	11%	3%	45%	No - NI1	16	5%
Camp Creek	89%	15%	1%	68%	No	22	9%
Crabapple	24%	10%	3%	15%	Yes	2	1%
Elkins Pointe	42%	12%	10%	35%	Yes	6	2%
Fulton Science	6%	7%	2%	32%	Yes	0	0%

				Mo-		Grade 8 CR	CT Reading
Middle School	% FRL	% SWD	% EL	bility Rate	Met AYP?	# Students Did not Meet	% Students Did not Meet
Hapeville Charter	77%	4%	1%	36%	Yes	0	0%
Haynes Bridge	26%	16%	0%	22%	No	0	0%
Holcomb Bridge	56%	13%	11%	34%	No	4	2%
Hopewell	16%	11%	274 %	17%	Yes	2	1%
Ronald McNair	91%	14%	1%	62%	No - NI2	19	7%
Northwestern	10%	10%	1%	14%	Yes	1	0%
Renaissance	78%	11%	200 %	41%	No - NI3	19	5%
Ridgeview Charter	59%	11%	14%	26%	No - NI1	11	5%
River Trail	6%	7%	4%	12%	Yes	7	1%
Sandtown	60%	10%	0%	38%	Yes	7	2%
Sandy Springs Charter	67%	11%	11%	46%	No	13	5%
Taylor Rd	16%	10%	5%	17%	Yes*	0	0%
Webb Bridge	10%	8%	3%	23%	Yes	1	0%
Paul D. West	89%	13%	5%	67%	No - NI1	22	9%
Woodland	89%	12%	2%	60%	Yes	15	5%

Note: Schools targeted for the Striving Reader grant are highlighted.

Source: Fulton County Schools Administrative Records and Georgia Department of Education; Data for 2010-11 school year.

#### **High Schools**

High School	% FRL	% SWD	% EL	Mobility Rate	Met AYP?	Graduation Rate
Alpharetta	13%	10%	3%	18%	No	94%
Banneker	79%	21%	0%	71%	No - NI3	67%
Centennial	29%	11%	6%	52%	No	87%
Chattahoochee	10%	7%	3%	14%	Yes	96%
Creekside	72%	9%	2%	51%	No - NI4	69%
Independence Alternative	39%	13%	4%	101%	No - NI1	68%
Johns Creek	8%	7%	3%	17%	Yes	NA*
Langston Hughes	69%	9%	0%	51%	Yes	NA*
McClarin Alternative	94%	3%	0%	121%	No - NI2	52%
Milton	6%	7%	1%	12%	Yes	97%
North Springs Charter	46%	6%	6%	37%	Yes - NI1	85%
Northview	5%	6%	4%	10%	Yes	98%
Riverwood Charter	30%	6%	6%	27%	Yes	92%
Roswell	21%	11%	5%	23%	No	88%
Tri-Cities	73%	10%	5%	46%	No - NI2	83%
Westlake	57%	6%	0%	38%	Yes	90%

Note: Schools targeted for the Striving Reader grant are highlighted.

Source: Fulton County Schools Administrative Records and Georgia Department of Education; Data for 2010-11 school year.

#### G. ITBS 2010 Data

#### FULTON COUNTY SCHOOLS Fall 2010 - Iowa Tests of Basic Skills Grade 3 - Mean National Percentile

~	To	tal Rea	ding		Total Ma	ath	То	tal Lang	uage	Sc	ocial Stu	dies		Scienc	e
			Change			Change			Change			Change			Change
All	2010	2009	2009 to	2010	2009	2009 to	2010	2009	2009 to	2010	2009	2009 to	2010	2009	2009 to
Students			2010			2010	el,		2010			2010			2010
County (FULTON)	60	61	-1	66	69	-3	63	65	-2	65	68	-3	64	65	-1
National Average	50	50	0	50	50	0	50	50	0	50	50	0	50	50	0
Abbotts Hill	71	75	-4	80	83	-3	76	83	-7	71	76	-5	77	78	-1
Alpharetta	81	83	-2	80	85	-5	82	84	-2	85	89	-4	82	83	-1
Amana	69	61	8	67	63	4	63	61	2	70	69	1	68	59	9
Barnwell	77	84	-7	80	85	-5	81	88	-7	79	85	-6	81	83	-2
Bethune	40	41	-1	42	51	-9	47	52	-5	44	50	-6	41	42	-1
Birmingham Falls	81	81	0	81	86	-5	83	83	0	80	83	-3	83	83	0
Brookview	30	32	-2	36	36	0	36	36	0	34	38	-4	33	30	3
Campbell	31	35	-4	44	47	-3	40	48	-8	44	55	-11	41	44	-3
Cliftondale	51	42	9	53	48	5	52	43	9	60	62	-2	48	43	5
Cogburn Woods	71	77	-6	80	84	-4	79	81	-2	78	81	-3	76	81	-5
College Park	23	22	1	29	26	3	22	22	0	21	32	-11	24	29	-5
Conley Hills	41	30	11	45	46	-1	63	50	13	50	38	12	47	35	12
Crabapple Crossing	84	83	1	86	90	-4	87	83	4	87	91	-4	84	85	-1
Creek View	78	76	2	79	85	-6	78	82	-4	82	81	1	79	81	-2
Dolvin	75	78	-3	81	86	-5	78	82	-4	75	79	-4	81	83	-2
Dunwoody Springs	58	55	3	65	61	4	56	51	5	66	69	-3	61	57	4
Feldwood	33	na	na	38	na	na	36	na	na	40	na	na	36	na	na
Findley Oaks	79	80	-1	82	88	-6	84	86	-2	79	85	-6	82	85	-3
Fulton Sunshine	82	na	na	88	na	na	88	na	na	79	na	na	86	na	na
Gullatt	37	44	-7	39	53	-14	44	47	-3	42	55	-13	38	42	-4
Hapeville	32	40	-8	48	56	-8	31	41	-10	36	45	-9	37	36	1
Heards Ferry	82	83	-1	82	86	-4	82	89	-7	83	83	0	85	83	2
Hembree Springs	77	81	-4	79	84	-5	80	81	-1	79	80	-1	81	84	-3
Heritage	25	28	-3	27	30	-3	29	25	4	31	33	-2	29	28	1
High Point	63	66	-3	66	73	-7	61	68	-7	66	72	-6	64	69	-5
Hillside	58	75	-17	64	81	-17	57	81	-24	61	81	-20	62	76	-14
Holmes	30	30	0	36	39	-3	35	41	-6	44	35	9	31	34	-3
Ison Springs	45	40	5	52	50	2	45	46	-1	56	51	5	48	46	2
Jackson	49	61	-12	53	66	-13	55	58	-3	64	66	-2	58	63	-5
Lake Forest	21	23	-2	37	40	-3	26	30	-4	34	44	-10	33	38	-5
Lake Windward	74	76	-2	80	84	-4	79	81	-2	77	79	-2	80	80	0
Seaborn Lee	40	39	1	47	45	2	46	48	-2	46	52	-6	40	47	-7
Lewis	32	40	-8	41	43	-2	34	44	-10	37	45	-8	31	41	-10
Liberty Point	44	36	8	44	37	7	41	38	3	47	47	0	42	39	3
Main Street	53	na	na	59	na	na	56	na	na	61	na	na	48	na	na
Manning Oaks	63	56	7	71	64	7	63	60	3	64	65	-1	62	62	0
Medlock Bridge	81	83	-2	81	89	-8	86	88	-2	77	85	-8	76	85	-9
Mimosa	23	32	-9	39	51	-12	30	48	-18	36	53	-17	34	46	-12
Mount Olive	33	40	-7	36	41	-5	39	47	-8	42	58	-16	36	42	-6
Mountain Park	79	81	-2	80	86	-6	80	83	-3	80	88	-8	81	85	-4
New Prospect	79	77	2	85	85	0	85	82	3	76	79	-3	83	82	1
Nolan	31	41	-10	40	47	-7	34	41	-7	36	52	-16	30	43	-13
Northwood	74	78	-4	77	84	-7	72	81	-9	76	78	-2	78	83	-5
Oak Knoll	37	35	2	45	48	-3	44	34	10	43	40	3	39	37	2
Oakley	34	38	-4	44	38	6	36	35	1	41	49	-8	34	39	-5
Ocee	79	77	2	80	82	-2	77	80	-3	80	81	-1	82	79	3

	To	tal Read	ding	į	Total Ma	ıth	To	tal Lang	uage	Sc	cial Stu	dies		Scienc	е
All Students	2010	2009	Change 2009 to 2010	2010	2009	Change 2009 to 2010									
Palmetto	32	34	-2	36	46	-10	34	38	-4	42	40	2	37	36	1
Parklane	28	26	2	30	31	-1	27	27	0	29	34	-5	32	31	1
Randolph	47	42	5	53	51	2	56	55	1	63	59	4	51	44	7
Renaissance	43	41	2	44	46	-2	48	44	4	52	56	-4	43	42	1
River Eves	68	67	1	76	74	2	75	77	-2	72	70	2	73	70	3
Roswell North	65	74	-9	69	82	-13	67	76	-9	70	77	-7	69	78	-9
Shakerag	81	82	-1	93	93	0	91	89	2	88	90	-2	87	87	0
Spalding Drive	57	81	-24	58	83	-25	57	81	-24	62	84	-22	67	83	-16
State Bridge Xing	78	74	4	85	84	1	83	79	4	82	80	2	82	78	4
Stonewall Tell	57	57	0	62	61	1	64	61	3	61	62	-1	57	55	2
Summitt Hill	80	79	1	82	86	-4	79	81	-2	80	82	-2	82	81	1
Sweet Apple	77	79	-2	81	83	-2	76	80	-4	81	82	-1	79	79	0
Tubman	40	38	2	41	43	-2	43	48	-5	40	48	-8	37	44	-7
Evoline West	41	40	1	43	48	-5	38	39	-1	50	54	-4	40	39	1
Wilson Creek	73	77	-4	80	85	-5	78	83	-5	78	83	-5	80	82	-2
Woodland	66	58	8	70	65	5	61	53	8	70	67	3	67	62	5

na = first year in operation

#### FULTON COUNTY SCHOOLS Fall 2010 - Iowa Tests of Basic Skills Grade 5 - Mean National Percentile

Ĩ	Тс	tal Read	ding		Total Ma	ath	То	tal Lang	uage	Sc	ocial Stu	dies		Scienc	e
			Change			Change			Change			Change			Change
All	2010	2009	2009 to	2010	2009	2009 to	2010	2009	2009 to	2010	2009	2009 to	2010	2009	2009 to
Students			2010			2010			2010			2010			2010
County (FULTON)	59	61	-2	63	66	-3	64	65	-1	67	67	0	63	64	-1
National Average	50	50	0	50	50	0	50	50	0	50	50	0	50	50	0
Abbotts Hill	76	84	-8	80	88	-8	75	84	-9	83	85	-2	77	84	-7
Alpharetta	79	79	0	80	76	4	78	78	0	82	80	2	79	78	1
Amana	66	69	-3	65	78	-13	72	70	2	72	76	-4	70	69	1
Barnwell	78	86	-8	74	89	-15	80	88	-8	79	88	-9	79	84	-5
Bethune	42	45	-3	42	51	-9	55	53	2	46	43	3	40	45	-5
Birmingham Falls	81	81	0	77	80	-3	80	82	-2	87	85	2	81	82	-1
Brookview	28	36	-8	34	41	-7	32	39	-7	32	35	-3	33	31	2
Campbell	32	32	0	37	31	6	42	35	7	42	33	9	38	32	6
Cliftondale	49	45	4	49	49	0	53	47	6	55	46	9	50	43	7
Cogburn Woods	79	78	1	79	83	-4	76	77	-1	85	83	2	79	79	0
College Park	30	31	-1	29	24	5	32	34	-2	31	33	-2	30	30	0
Conley Hills	40	41	-1	44	51	-7	59	62	-3	41	47	-6	40	43	-3
Crabapple Crossing	84	82	2	89	88	1	86	83	3	89	87	2	87	84	3
Creek View	79	72	7	83	73	10	79	75	4	86	78	8	80	74	6
Dolvin	84	81	3	84	83	1	86	82	4	87	83	4	84	77	7
Dunwoody Springs	52	58	-6	53	66	-13	54	61	-7	60	56	4	55	57	-2
Feldwood	30	na	na	30	na	na	38	na	na	34	na	na	33	na	na
Findley Oaks	81	85	-4	87	87	0	85	85	0	87	90	-3	82	83	-1
Fulton Sunshine	82	na	na	82	na	na	83	na	na	89	na	na	82	na	na
Gullatt	29	42	-13	37	43	-6	47	50	-3	34	46	-12	36	41	-5
Hapeville	30	34	-4	28	43	-15	30	36	-6	29	39	-10	24	35	-11
Heards Ferry	81	88	-7	78	87	-9	81	85	-4	84	86	-2	78	84	-6
Hembree Springs	75	82	-7	79	86	-7	79	86	-7	81	85	-4	80	84	-4
Heritage	30	28	2	28	30	-2	32	33	-1	28	26	2	29	28	1
High Point	61	52	9	66	64	2	63	57	6	67	57	10	62	56	6
Hillside	64	65	-1	68	72	-4	69	70	-1	71	75	-4	71	73	-2
Holmes	35	35	0	40	37	3	49	38	11	38	36	2	36	34	2
Ison Springs	47	36	11	44	39	5	47	43	4	59	41	18	50	40	10
Jackson	45	66	-21	45	64	-19	55	67	-12	53	68	-15	50	60	-10
KIPP	47	42	5	43	40	3	54	56	-2	55	46	9	42	41	1
Lake Forest	32	30	2	42	40	2	45	37	8	50	50	0	44	42	2
Lake Windward	75	77	-2	82	84	-2	80	82	-2	81	82	-1	80	78	2
Seaborn Lee	35	39	-4	40	42	-2	55	52	3	40	42	-2	38	40	-2
Lewis	36	35	1	31	36	-5	38	45	-7	42	38	4	39	36	3
Liberty Point	37	35	2	38	39	-1	43	39	4	40	40	0	38	39	-1
Main Street	41	na	na	32	na	na	44	na	na .	46	na	na	34	na	na .
Manning Oaks	62	69	-7	65	71	-6	62	69	-7	68	71	-3	63	66	-3
Medlock Bridge	80	84	-1 -4	82	88	-6	79	84	-7 -5	83	84	-5 -1	79	82	-3
Mimosa	28	41	- <del>14</del> -13	30	42	-0 -12	33	51	-18	43	53	-1 -10	38	46	-3 -8
Mount Olive	35	41	-13 -6	36	35	-12 1	41	45	-10 -4	38	50	-10 -12	37	40	-0 -3
		82	-6 1	82	35 81		83	82	i l	36 87	86	-1∠ 1	83	81	
Mountain Park	83	82				1			1 -2			2	83		2
New Prospect	82	103507	13	85 33	82 37	3 14	84	86		87 26	85 35	∠ -9	800000	77 37	6 12
Notahwood	23	36 74	-13	23	37 77	-14 o	29	44 75	-15 -1	26 70	35	-9 0	25 73	37	-12 -1
Northwood Oak Knoll	71		-3 4	69 27	77	-8 2	74	75 25	-1	78 27	78			74	-1 -1
13-04-07-18-18-18-18-18-18-18-18-18-18-18-18-18-	32	33	-1	37	39	-2 -	43	35	8	37	36	1	35	39	-4
Oakley	35	36	-1	39	34	5	39	40	-1	41	35	6	36	36	0

	To	tal Rea	ding		Total Ma	ith	To	tal Lang	uage	Sc	cial Stu	dies		Scienc	е
All Students	2010	2009	Change 2009 to 2010	2010	2009	Change 2009 to 2010	2010	2009	Change 2009 to 2010	2010	2009	Change 2009 to 2010	2010	2009	Change 2009 to 2010
Ocee	81	80	1	85	81	4	85	79	6	84	82	2	83	78	5
Palmetto	31	33	-2	34	33	1	38	35	3	39	31	8	37	30	7
Parklane	29	27	2	27	27	0	36	29	7	32	32	0	33	32	1
Randolph	44	46	-2	43	46	-3	58	55	3	49	53	-4	49	51	-2
Renaissance	37	43	-6	33	41	-8	38	47	-9	40	42	-2	36	44	-8
River Eves	67	72	-5	64	75	-11	69	71	-2	74	79	-5	70	75	-5
Roswell North	64	68	-4	65	70	-5	68	68	0	70	74	-4	65	70	-5
Shakerag	84	87	-3	89	93	-4	87	88	-1	90	92	-2	84	88	-4
Spalding Drive	58	77	-19	60	74	-14	61	71	-10	64	82	-18	63	77	-14
State Bridge Xing	75	80	-5	80	83	-3	77	80	-3	81	85	-4	78	83	-5
Stonewall Tell	55	53	2	58	56	2	61	60	1	61	57	4	57	51	6
Summitt Hill	83	83	0	82	83	-1	82	80	2	87	86	1	82	82	0
Sweet Apple	81	82	-1	81	81	0	80	80	0	84	86	-2	83	81	2
Tubman	36	26	10	35	34	1	40	50	-10	41	39	2	37	36	1
Evoline West	36	41	-5	32	44	-12	43	42	1	45	41	4	39	43	-4
Wilson Creek	80	82	-2	85	84	1	83	80	3	87	86	1	81	81	0
Woodland	57	67	-10	54	61	-7	57	58	-1	68	68	0	64	69	-5

na = first year in operation

#### FULTON COUNTY SCHOOLS Fall 2010 - Iowa Tests of Basic Skills Grade 8 - Mean National Percentile

×	T	otal Rea	ding		Total Ma	ıth	To	tal Lang	uage	Sc	cial Stu	dies		Scienc	e
			Change			Change			Change			Change			Change
All	2010	2009	2009 to	2010	2009	2009 to									
Students			2010			2010			2010			2010			2010
County (FULTON)	57	56	1	60	58	2	61	60	1	59	58	ì	65	63	2
National Average	50	50	0	50	50	0	50	50	0	50	50	0	50	50	0
Amana	58	55	3	50	55	-5	62	52	10	63	57	6	67	61	6
Autrey Mill	75	71	4	78	74	4	76	74	2	73	70	3	79	74	5
Bear Creek	31	32	-1	33	37	-4	37	41	-4	32	37	-5	40	42	-2
Camp Creek	33	27	6	36	35	1	47	41	6	36	36	0	49	45	4
Crabapple	72	73	-1	69	68	1	72	74	-2	70	73	-3	76	78	-2
Elkins Pointe	59	61	-2	60	58	2	65	63	2	63	61	2	66	63	3
Fulton Science	84	80	4	88	83	5	84	79	5	85	80	5	84	81	3
Hapeville Charter	39	38	1	40	36	4	45	44	1	42	40	2	45	45	0
Haynes Bridge	71	71	0	70	71	-1	70	72	-2	70	69	1	73	73	0
Holcomb Bridge	58	58	0	57	53	4	58	59	-1	60	56	4	69	67	2
Hopewell	70	70	0	69	67	2	69	68	1	70	69	1	74	73	1
KIPP	51	43	8	56	47	9	61	56	5	52	40	12	52	43	9
McNair	29	26	3	31	29	2	33	33	0	32	28	4	36	33	3
Northwestern	80	76	4	80	75	5	79	75	4	80	74	6	82	77	5
Renaissance MS	34	34	0	32	32	0	40	40	0	37	38	-1	44	43	1
Ridgeview	52	49	3	53	54	-1	55	54	1	57	52	5	61	58	3
River Trail	79	77	2	86	81	5	78	77	1	77	76	1	82	80	2
Sandtown	44	44	0	42	43	-1	50	50	0	46	47	-1	53	55	-2
Sandy Springs	49	45	4	47	45	2	53	50	3	52	48	4	57	54	3
Taylor Road	73	72	1	78	74	4	79	77	2	74	69	5	75	74	1
Webb Bridge	73	76	-3	81	82	-1	75	77	-2	77	76	1	77	79	-2
Paul D. West	24	28	-4	32	35	-3	31	36	-5	29	33	-4	35	39	-4
Woodland	32	30	2	35	32	3	39	38	1	37	34	3	43	39	4

#### H. Reading / English Language Arts AMO Results

Annual Measurable Objectives (2010-2011) ES/MS- 80% HS-90.8%

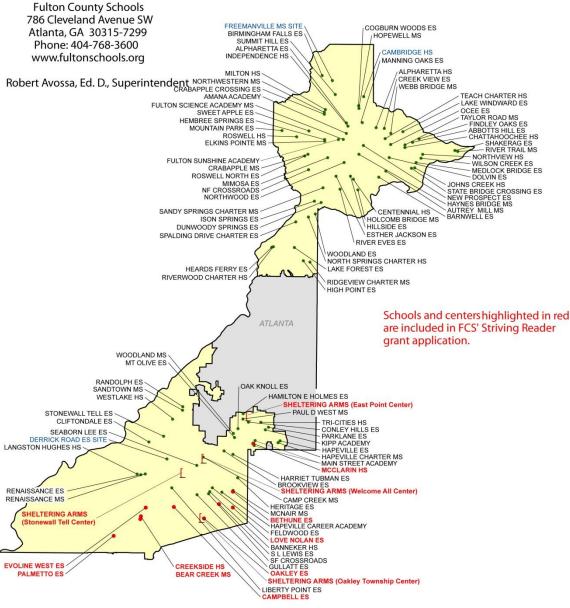
	SCHOOL	DISTRICT	STATE
Bear Creek MS	ALL-91.8%	ALL- 94.5%	ALL- 92.1%
(DID NOT MAKE AYP)	ASIAN(not minimum size)-	ASIAN- 99.3	ASIAN- 96.1
	100	BLACK-90.8	BLACK-87.9
	BLACK- 91.5	HISPANIC- 90.6	HISPANIC- 90.8
	HISPANIC- 93.5	WHITE- 98.6	WHITE- 95.4
	WHITE(not minimum size)-	MULTI-RACIAL- 96.7	MULTI-RACIAL- 94.2
	89.1	SWD- 79.3	SWD- 73.9
	MULTI-RACIAL(not	EL- 85.6	EL- 84.2
	minimum size)-90.9	ED- 89.5	ED- 88.6
	EL(not minimum size)-87.1		
	ED- 91.1		
	SWD-58.5		
Bethune ES	ALL-88.9	ALL- 94.5%	ALL- 92.1%
(DID MAKE AYP)	BLACK- 88.6	ASIAN- 99.3	ASIAN- 96.1
	ED- 88.2	BLACK-90.8	BLACK-87.9
	SWD(not minimum size)-	HISPANIC- 90.6	HISPANIC- 90.8
	59.7	WHITE- 98.6	WHITE- 95.4
		MULTI-RACIAL- 96.7	MULTI-RACIAL- 94.2
		SWD- 79.3	SWD- 73.9
		EL- 85.6	EL- 84.2
		ED- 89.5	ED- 88.6
Campbell ES	ALL- 87.6%	ALL- 94.5%	ALL- 92.1%
(DID NOT MAKE AYP)	BLACK- 86.3	ASIAN- 99.3	ASIAN- 96.1
	HISPANIC- 91.7	BLACK-90.8	BLACK-87.9
	MULTI-RACIAL(not	HISPANIC- 90.6	HISPANIC- 90.8
	minimum size)- 86.7	WHITE- 98.6	WHITE- 95.4
	ED- 87.3	MULTI-RACIAL- 96.7	MULTI-RACIAL- 94.2
	EL- 88	SWD- 79.3	SWD- 73.9
	SWD- 65.5	EL- 85.6	EL- 84.2
G 1 11 HG	ATT 00 20/	ED- 89.5	ED- 88.6
Creekside HS	ALL- 90.3%	ALL- 95.3%	ALL- 91.7%
(DID NOT MAKE AYP)	BLACK- 91.1	ASIAN- 97.7	ASIAN- 94
	HISPANIC(not minimum	BLACK-92.6	BLACK-87.9
	size)- 75 ED-89.4	HISPANIC- 87.7 WHITE- 98.3	HISPANIC- 89 WHITE- 95
	SWD(not minimum size)-	MULTI-RACIAL- 97.6	MULTI-RACIAL- 94.6
	55	SWD- 72.9	SWD- 63.4
		EL- 72.5	EL- 68.5
		ED- 89.4	ED- 87.2
Evoline C. West ES	ALL- 87.9%	ALL- 94.5%	ALL- 92.1%
(DID MAKE AYP)	BLACK- 88.1	ASIAN- 99.3	ASIAN- 96.1
( == ::= :::: )	WHITE(not minimum size)-	BLACK-90.8	BLACK-87.9
	73.3	HISPANIC- 90.6	HISPANIC- 90.8
	HISPANIC(not minimum	WHITE- 98.6	WHITE- 95.4
	size)- 89.3	MULTI-RACIAL- 96.7	MULTI-RACIAL- 94.2
	MULTI-RACIAL(not	SWD- 79.3	SWD- 73.9
	minimum size)- 95.5	EL- 85.6	EL- 84.2
	EL(not minimum size)- 80	ED- 89.5	ED- 88.6
	SWD(not minimum size)-		
	66.2		

	SCHOOL	DISTRICT	STATE
	ED-86.8		
Love T. Nolan ES	ALL- 83.6%	ALL- 94.5%	ALL- 92.1%
(DID MAKE AYP)	BLACK- 83.1	ASIAN- 99.3	ASIAN- 96.1
	MULTI-RACIAL(not	BLACK-90.8	BLACK-87.9
	minimum size)- 95.5	HISPANIC- 90.6	HISPANIC- 90.8
	SWD(not minimum size)-	WHITE- 98.6	WHITE- 95.4
	51.4	MULTI-RACIAL- 96.7	MULTI-RACIAL- 94.2
	ED- 81.5	SWD- 79.3	SWD- 73.9
		EL- 85.6	EL- 84.2
		ED- 89.5	ED- 88.6
McClarin HS	ALL- 79.2%	ALL- 95.3%	ALL- 91.7%
(DID NOT MAKE AYP)	BLACK(not minimum	ASIAN- 97.7	ASIAN- 94
	size)- 79.2	BLACK-92.6	BLACK-87.9
	ED(not minimum size)- 81	HISPANIC- 87.7	HISPANIC- 89
		WHITE- 98.3	WHITE- 95
		MULTI-RACIAL- 97.6	MULTI-RACIAL- 94.6
		SWD- 72.9	SWD- 63.4
		EL- 72.5	EL- 68.5
		ED- 89.4	ED- 87.2
Oakley ES	ALL- 88.8%	ALL- 94.5%	ALL- 92.1%
(DID MAKE AYP)	BLACK- 88.4	ASIAN- 99.3	ASIAN- 96.1
	HISPANIC(not minimum	BLACK-90.8	BLACK-87.9
	size)- 91.1	HISPANIC- 90.6	HISPANIC- 90.8
	EL(not minimum size)-94.4	WHITE- 98.6	WHITE- 95.4
	SWD- 81.1	MULTI-RACIAL- 96.7	MULTI-RACIAL- 94.2
	ED- 87.1	SWD- 79.3	SWD- 73.9
		EL- 85.6	EL- 84.2
		ED- 89.5	ED- 88.6
Palmetto ES	ALL-85.8%	ALL- 94.5%	ALL- 92.1%
(DID MAKE AYP)	BLACK- 86.9	ASIAN- 99.3	ASIAN- 96.1
	HISPANIC(not minimum	BLACK-90.8	BLACK-87.9
	size)- 88.9	HISPANIC- 90.6	HISPANIC- 90.8
	WHITE(not minimum size)-	WHITE- 98.6	WHITE- 95.4
	79.4	MULTI-RACIAL- 96.7	MULTI-RACIAL- 94.2
	EL(not minimum size)- 82.4	SWD- 79.3	SWD- 73.9
	SWD(not minimum size)-	EL- 85.6	EL- 84.2
	64	ED- 89.5	ED- 88.6
	ED- 85.7		

#### I. Map of Targeted Early Learning Centers and Schools



### 2011-2012 Map of Schools



\*\*Future school sites indicated in blue text

#### J. Striving Reader Comprehensive Literacy Grant Specific Program Assurances

\*\* Please note: The Georgia Department of Education (GaDOE) considers the applicant to be the fiscal agent for the grant. Therefore, any grants awarded will be in the name of the fiscal agent.

#### **Fulton County Board of Education**

Official Entity Name for Fiscal Agent/Sub-Grant Award Recipient

**Instructions:** The authorized signatory must initial the box adjacent to each assurance and must sign and date the document in <u>blue ink</u> to certify agreement to comply with each assurance. The fiscal agent must sign and date the document as well. These assurances will be in effect for FY12.

The Sub-grantee hereby assures that it will comply with the following:

Number	Initial Each Box Below in Blue Ink	Assurances	
1.		The Sub-grantee assures that it has the necessary legal authority to apply for and receive a SRCL Grant.	
2.		Sub-grantee certifies that neither it nor its principals are presently debarred, suspended, proposed for debarment, declared ineligible, or voluntarily excluded from participation in this transaction by any Federal department or agency.	
7.		The SRCL projects will target students who attend Title I schools or schools eligible for Title I schoolwide programs and their families.	
8.		The SRCL project will be administered in accordance with all applicable statutes, regulations, program plans, and applications.	
9.		The Grantee will participate in all technical assistance/information-sharing opportunities and professional development activities provided through the STRIVING READER COMPREHENSIVE LITERACY GRANT Project Grant Program.	
10.		All activities must be correlated with the development of STRIVING READER COMPREHENSIVE LITERACY GRANT goals for children birth through grade 12.	
11.		The second year of funding is dependent upon successful program implementation and progress aligned with the components of the request for application submitted.	

12.		Prior to any material change affecting the purpose, administration, organization, budget, or operation of the SRCL project, the Subgrantee agrees to submit an appropriately amended application to
		GaDOE for approval.
13.		The Sub-grantee agrees to notify the GaDOE, in writing, of any
13.		change in the contact information provided in its application.
		The activities and services described in the application shall be
		administered by or under the supervision and control of the Sub-
14.		grantee. The Sub-grantee shall not assign or subcontract, in whole
		or in part, its rights or obligations without prior written consent of GaDOE. Any attempted assignment without said consent shall be
		void and of no effect.
		The Sub-grantee will use fiscal control and sound accounting
15.		procedures that will ensure proper disbursement of and account for
		Federal and state funds paid to the program to perform its duties.
1.0		Funds shall be used only for financial obligations incurred during the
16.		grant period.
17	N/A	The SRCL project funds will supplement, not supplant Federal, state,
17.		and other local funds that the applicant would otherwise receive.
		The Sub-grantee will, if applicable, have the required financial and
18.		compliance audits conducted in accordance with the Single Audit Act
10.		Amendments of 1966 and OMB Circular A-133, "Audits of States,
		Local Governments, and Non-Profit Organizations.
		The fiscal agent will adopt and use proper methods of administering
		each program, including: (A) the enforcement of any obligations
19.		imposed on agencies, institutions, organizations, and other recipients
		responsible for carrying out each program; and (B) the timely correction of deficiencies in program operations that are identified
		through audits, monitoring, evaluation and/or technical assistance.
		The Sub-grantee will cooperate in carrying out any evaluation of
		each such program conducted by or for the Georgia Department of
20.		Education, the U.S. Department of Education, or other state or
		Federal officials.
		The Sub-grantee will submit reports to GaDOE as may reasonably be
21		required. The Sub-grantee will maintain such fiscal and
21.		programmatic records and provide access to those records, as
		necessary, for those departments to perform their duties.
22.		The Sub-grantee will submit an annual summative evaluation report no later than June 30.
23.		
		documents, papers, and records of the Sub-grantee related to the Sub-
		grantee's charges and performance under the SRCL sub-grant.
		necessary, for those departments to perform their duties.  The Sub-grantee will submit an annual summative evaluation report no later than June 30.  The Sub-grantee agrees that GaDOE, or any of its duly authorized representatives, at any time during the term of this agreement, shall have access to, and the right to audit or examine any pertinent books,

24.	The property (e.g., computers, equipment, classroom desks, tables, and pilferable items) purchased with the SRCL grant funds must be managed in accordance with EDGAR section 74.34 through 74.37 (for non-profit organizations) and with EDGAR section 80.32 and 80.33 (for school districts).
25.	The Sub-grantee certifies that it will abide by GaDOE's Conflict of Interest and Disclosure Policy. Applicants with a conflict of interest must submit a disclosure notice.
26.	The Sub-grantee will comply with the Family Education Rights and Privacy Act of 1974 (34 C.F.R. 99).
27.	Sub-grantee will comply with all Federal statutes relating to nondiscrimination. These include but are not limited to Title VI of the Civil Rights Act of 1964, which prohibits discrimination on the basis of race, color, or national origin; Title IX of the Education Amendments of 1972, which prohibits discrimination on the basis of sex; Section 504 of the Rehabilitation Act of 1973, which prohibits discrimination on the basis of handicaps; and the Age Discrimination Act of 1975, which prohibits discrimination on the basis of age, and the Americans with Disabilities Act of 1990, which prohibits discrimination on a basis of disability.
28.	In accordance with the Federal Drug-Free Workplace and Community Act Amendments of 1989 and the Drug-Free Workplace Act of 1988, the Sub-grantee understands that the unlawful manufacture, distribution, dispensing, possession, or use of a controlled substance, marijuana, or dangerous drug is prohibited at geographic locations at which individuals are directly engaged in the performance of work pursuant to the 21 <sup>st</sup> CCLC grant.
29.	All technology purchases (software and hardware) will be approved by the LEA Technology Director for compatibility with current operating systems and building infrastructure. The Technology Director must ensure that any purchases for the building will be able to be implemented and sustained beyond the grant period.

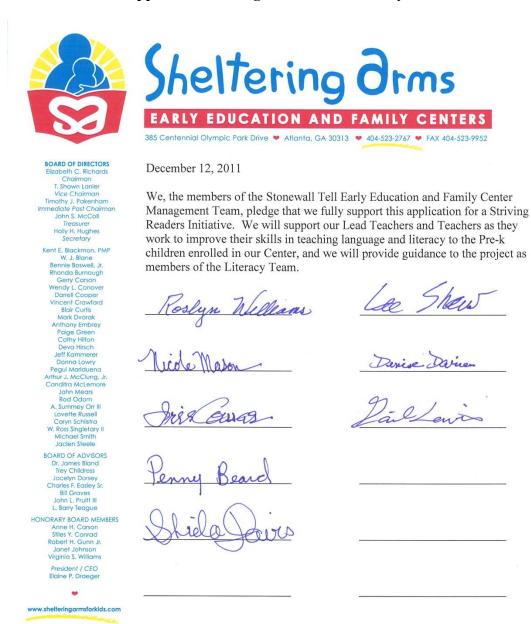
My signature below certifies that I am the authorized signatory for the Fiscal Agent and official Sub-grantee, and that I have read, understand, and agree to abide by all assurances. I also understand that failure to abide by all assurances may result in loss or reduction of grant funding. Please sign in blue ink.

Signature of Fiscal Agency Head (required)
Dr. Robert Avossa
Typed Name of Fiscal Agency Head (required)
Superintendent
Typed Position Title of Fiscal Agency Head (required)
Date (required)
Name of entity/agency acting as Co-Applicant, if applicable:
Co-Applicant Assurance Signatures, if applicable:
My signature below certifies that I am the authorized signatory of the Co-Applicant for the grant program, and that I have read, understand, and agree to abide by all Assurances enumerated in pages 1-5. I also understand that failure to abide by all Assurances may result in loss or reduction of grant funding.
Please sign in blue ink.
Signature of Co-Applicant's Authorized Agency Head (if applicable)
Typed Name of Co-Applicant's Authorized Agency Head (if applicable)
Typed Position Title of Co-Applicant Authorized Agency Head (if applicable)

Fulton County Schools: Sheltering Arms' Approach to Litera	Fultor	i County	Schools:	Sheltering Arm	s' Approach	to Literac
--	--------	----------	----------	----------------	-------------	------------

Date (if applicable)

#### K. Letter of Support – Sheltering Arms Pre-K Faculty





## Sheltering Orms

#### EARLY EDUCATION AND FAMILY CENTERS

385 Centennial Olympic Park Drive • Atlanta, GA 30313 • 404-523-2767 • FAX 404-523-9952

BOARD OF DIRECTORS Elizabeth C. Richards Chairman T. Shawn Lanier Vice Chairman Timothy J. Pakenham nmediate Past Chairman John S. McColl Treasurer

Kent E. Blackmon, PMP ent E. Blackmon, PM W. J. Blane Bennie Boswell, Jr. Rhonda Burnough Gerry Carson Wendy L. Conover Darrell Cooper Vincent Crawford Blair Curtis Mark Duarak Blair Curtis
Mark Dvorak
Anthony Embrey
Paige Green
Cathy Hilton
Deva Hirsch
Jeff Kammerer
Donna Lowry
Pegui Mariduena Jr.
Canditra McLemore
John Mears Canditra McLemore
John Mears
Rod Odom
A. Summey Orr III
Lovette Russell
Caryn Schilstra
W. Ross Singletary II
Michael Smith
Jaclen Steele

BOARD OF ADVISORS Dr. James Bland Trey Childress Jocelyn Dorsey Charles F. Easley Sr. Bill Graves John L. Pruitt III L. Barry Teague

HONORARY BOARD MEMBERS Anne H. Carson Stiles Y. Conrad Robert H. Gunn Jr. Janet Johnson Virginia S. Williams

President / CEO Elaine P. Draeger

www.shelteringarmsforkids.com





December 12, 2011

We, the members of the Welcome All Early Education and Family Center Management Team, pledge that we fully support this application for a Striving Readers Initiative. We will support our Lead Teachers and Teachers as they work to improve their skills in teaching language and literacy to the Pre-k children enrolled in our Center, and we will provide guidance to the project as members of the Literacy Team.

Berrice Passholl



## Sheltering Orms

#### EARLY EDUCATION AND FAMILY CENTERS

385 Centennial Olympic Park Drive • Atlanta, GA 30313 • 404-523-2767 • FAX 404-523-9952

BOARD OF DIRECTORS

BOARD OF DIRECTORS
Elizabeth C. Richards
Chairman
T. Shawn Lanier
Vice Chairman
Timothy J. Pakenham
Immediate Past Chairman
John S. McColl Treasurer Holly H. Hughes Secretary

Kent E. Blackmon, PMP W. J. Blane W. J. Blane Bennie Boswell, Jr. Khonda Burnough Gerry Carson Wendy L. Conover Darrell Cooper Vincent Crawford Blair Curtis Mark Dvorak Anthony Embrey Paige Green Cathy Hillon Deva Hirsch Deva Hissch
Jeff Kammerer
Donna Lowry
Pegui Mariduena
Arthur J, McClung, Jr.
Canditra McLemore
John Mears
Rad Odom
A. Summey Orr III
Lovette Russell
Caryn Schilstra
W. Ross Singlelary II
Michael Smith
Jacien Steele

BOARD OF ADVISORS Dr. James Bland Trey Childress Jocelyn Dorsey Charles F. Easley Sr. Bill Graves John L. Pruitt III L. Barry Teague

HONORARY BOARD MEMBERS Anne H. Carson Stiles Y. Conrad Robert H. Gunn Jr. Janet Johnson Virginia S. Williams

President / CEO Elaine P. Draeger

December 12, 2011

We, the members of the Oakley Township Early Education and Family Center Management Team, pledge that we fully support this application for a Striving Readers Initiative. We will support our Lead Teachers and Teachers as they work to improve their skills in teaching language and literacy to the Pre-k children enrolled in our Center, and we will provide guidance to the project as members of the Literacy Team.

www.shelteringarmsforkids.com







and supported by Head Stated Way, the Georgia Depart of Early Care and Learning, and center communities.



T. Shawn Lanier

T. Shawn Lanier
Vice Chairman
Timothy J. Pakenham
Immediate Past Chairman
John S. McColl
Treasurer
Holly H. Hughes
Secretary

Secretary
Kent E. Blackmon, PMP
W. J. Blane
Bennie Boswell, Jr.
Rhondo Burnough
Gerry Carson
Wendy L. Conover
Darnell Cooper
Vincent Crawford
Blair Curlis
Mark Dvorak
Anthony Embrey
Paige Green
Cathy Hillon
Deva Hirsch
Jeff Kammerer
Donna Lowry

Donna Lowry

Pegui Mariduena Arthur J. McClung, Jr. Canditra McLemore John Mears Rod Odom A. Summey Orr III Lovette Russell Caryn Schilstra W. Ross Singletary II Michael Smith

Jaclen Steele BOARD OF ADVISORS

Dr. James Bland Trey Childress Jacelyn Dorsey Charles F. Easley Sr. Bill Graves John L. Pruitt III L. Barry Teague

### Sheltering Orms

#### EARLY EDUCATION AND FAMILY CENTERS

385 Centennial Olympic Park Drive • Atlanta, GA 30313 • 404-523-2767 • FAX 404-523-9952

BOARD OF DIRECTORS December 12, 2011 Elizabeth C. Richards Chairman

> We, the members of the East Point Early Education and Family Center Management Team, pledge that we fully support this application for a Striving Readers Initiative. We will support our Lead Teachers and Teachers as they work to improve their skills in teaching language and literacy to the Pre-k children enrolled in our Center, and we will provide guidance to the project as members of the Literacy Team.

Bernice Parchall

Angela Howell

Deputh Graham

HONORARY BOARD MEMBERS Anne H. Carson Stiles Y. Conrad Robert H. Gunn Jr. Janet Johnson Virginia S. Williams

President / CEO Elaine P. Draeger

www.shelteringarmsforkids.com





#### X. Budget

#### A. District Budget Narrative

#### **Assessments and Supplies**

Fulton County Schools (FCS) requested funding includes costs for the purchase of required DIBELS Next assessment for all elementary schools, as well as supplies for four teachers per grade level at eight elementary schools. Additionally, funding is requested for required Scholastic Reading Inventory (SRI), as well as licenses, teacher kits, and product support plans.

#### **Curriculum and Instructional Supplies**

We request funding for instructional materials and supplies for each targeted Pre-K site with extended programming for 17 weeks, as well as for ESOL curriculum and other appropriate curricula. We also request funding for curriculum and instructional supplies to be used by one cohort of the Parent Leadership Institute for teenage parents at McClarin High School, in order to build the skills and capacity of parents to take greater leadership roles in the systems serving their children, including early learning programs and schools, and to make suggestions for revisions to the curriculum and training. Also, Bright from the Start has approved the use of several curricula in order to provide students with materials that promote oral language development, phonological awareness, and print awareness across all subject areas. Each Pre-K classroom and special needs Pre-K classroom would receive these materials.

#### **Professional Development**

We request funding for targeted teachers to have a full day of SRI Implementation training. Additionally, we request funding for targeted teachers to attend the Leadership Institute for Language and Literacy, a four-day series of workshops focused on leading language and literacy improvement through a variety of best practices. United Way Pre-K teachers will attend

two-day, five-hour professional learning opportunities based on their needs. We also request funding for professional learning opportunities for group daycare, family daycare homes, and selected childcare centers in the targeted feeder patterns that support the coordination and alignment of services from birth-5, and support the feeder patterns in these communities. The three-day, five-hour trainings for Fulton County Pre-K teachers will focus on implementing researched based instruction to foster language and literacy, support and extend Pre-K curriculum concepts, and integrate math and science concepts. Pre-K teachers will also attend professional learning for a total of five days at the Literacy Institute with the United Way to learn additional literacy strategies, as well as professional learning to develop skills in implementing the Bright from the Start curriculum. All requested professional development funding also includes benefits calculated at 27.7% for full-time employees and at 10% for teacher stipends for targeted teachers to attend content-specific professional learning.

Additionally, professional development funds will be utilized in a partnership with the Georgia Wolf Trap Literacy Program K-2, which has a professional learning focus. In GA Wolf Trap/Alliance Theatre, classroom teachers work with professional teaching artists to learn drama strategies that promote learning in literacy skills including speaking, listening, reading and writing. The program also builds drama skills in oral and non-verbal expression, creative and critical thinking, ensemble work and self-regulation. Targeted teachers will attend an on-site full-day orientation and instructional session presented by Alliance Theatre at the Woodruff Arts Center staff and Teaching artists, as well as a Summer Seminar. These costs include teacher registration fees and teacher stipends. Also, services provided include 12 classroom sessions with Teaching Artists, to include coaching, demonstration lessons and observations.

#### **Subcontractors/Consultants**

We request funding for one full-time equivalent Project Director to manage grant funds, and one Professional Assistant III. Both of these costs include benefits calculated at 27.7%.

Requested contractor funding also includes the cost of Pre-K lead teachers for an additional 21 days and Pre-K teacher assistants for an additional 16 days. The amount includes the daily rate for these teachers and 27.7% for benefits. Additionally, we request funding for Pre-K teachers to be supported by experienced literacy coaches from Bright from the Start throughout the school year.

The GA Wolf Trap Literacy Program K-2 costs include contract fees for Teaching Artists to hold five planning sessions with targeted teachers, documentation, assessment, and curriculum development for each classroom, supplies, including simple props, puppets, and story-telling objects for each classroom, and program administration fees, including training and supervision of Teaching Artists, site coordination, curriculum development, scheduling and data management, budget administration, workshop and seminar design, and other administrative tasks carried out by the Director and Assistant Director of the Institute for Educators and Teaching Artists. Teaching Artists are paid Social Security (Alliance Theatre) at .09%, based on residency, planning, and workshop fees.

#### **Print Materials**

We request funding for print materials through GA Wolf Trap, including books, scripts, and supplies for targeted Pre-K classrooms.

#### **Events**

We request funding for a parent/caregiver event offered each year through GA Wolf Trap, including a Teaching Artist fee per targeted classroom. We also request funding for targeted Pre-K classrooms to have Read Aloud Workshops.

#### **Pupil Travel/Field Trip**

We request funding for the annual field trip through GA Wolf Trap to an Alliance
Theatre production for young people. These costs include ticket prices for students, a
complimentary ticket for the teacher, and bus transportation per classroom. Targeted Pre-K
classrooms will have the option to attend either a play at the Alliance Theatre, or a performance
at the Teaching Museum.

#### **Stipends/Additional Salary Money**

We request funding for teacher stipends for required Georgia Department of Education Summer Training to implement the grant.

#### **Travel**

We request funding for teacher travel expenses for required Georgia Department of Education Summer Training to implement the grant.