Criterion-Referenced Competency Tests (CRCT)

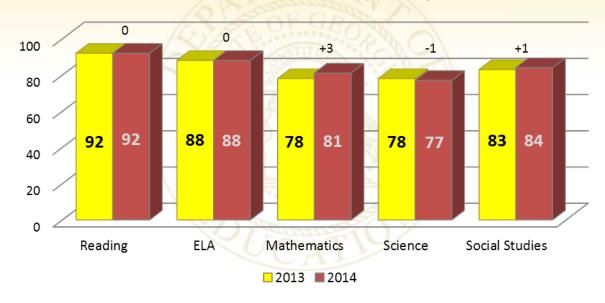
2014 Results

2014 CRCT Results

- CRCT is comprised of 30 tests in grades 3 8
- When compared to performance in 2013:
 - the percent of students meeting or exceeding the standard:
 - increased on 14 tests,
 - remained the same on 8 tests, and
 - decreased on 8 tests
 - the percent of students <u>exceeding</u> the standard:
 - increased on 17 tests,
 - remained the same on 6 tests, and
 - decreased on 7 tests

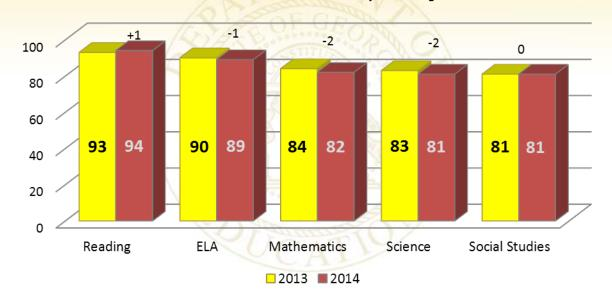


Percentage of Students Meeting or Exceeding the Standard CRCT – Grade 3 2013 – 2014



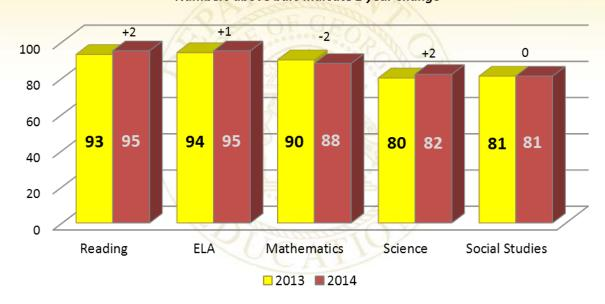


Percentage of Students Meeting or Exceeding the Standard CRCT – Grade 4



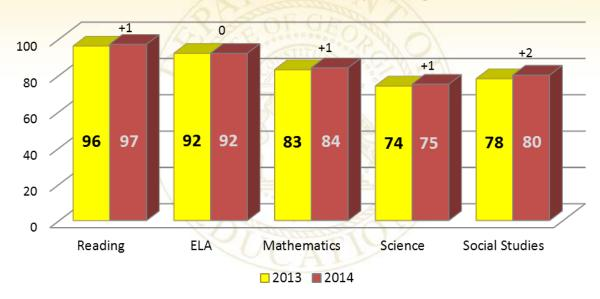


Percentage of Students Meeting or Exceeding the Standard CRCT – Grade 5 2013 – 2014





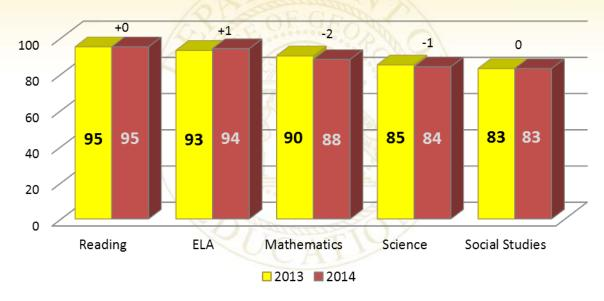
Percentage of Students Meeting or Exceeding the Standard CRCT – Grade 6 2013 – 2014





Percentage of Students Meeting or Exceeding the Standard CRCT – Grade 7

2013 - 2014





Percentage of Students Meeting or Exceeding the Standard CRCT – Grade 8 2013 – 2014

