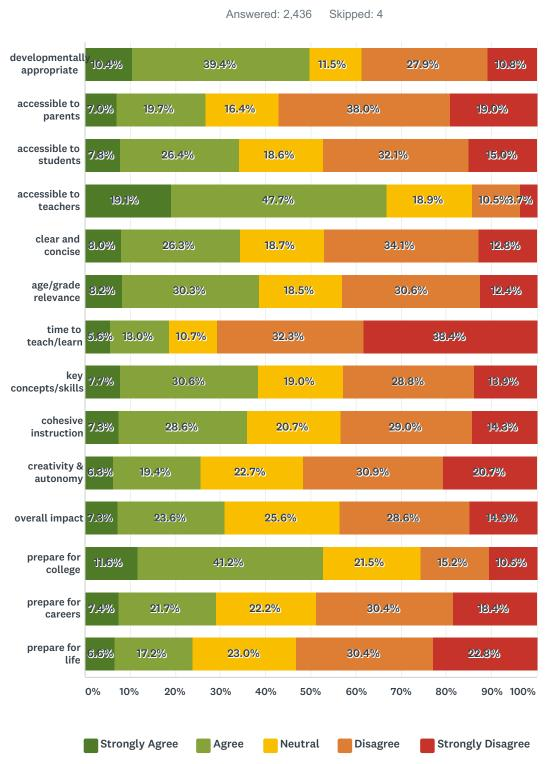
Q4 Please rate the following statements based on the current Mathematics standards. The current standards:



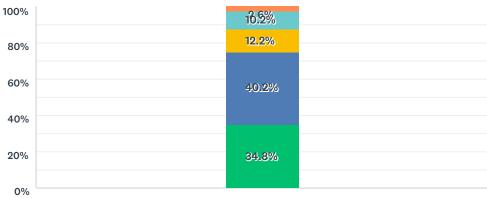
	STRONGLY AGREE	AGREE	NEUTRAL	DISAGREE	STRONGLY DISAGREE	TOTAL	WEIGHTED AVERAGE
developmentally appropriate	10.4% 252	39.4% 954	11.5% 279	27.9% 675	10.8% 261	2,421	2.89

Mathematics Survey 2019

accessible to parents	7.0%	19.7%	16.4%	38.0%	19.0%		
	170	477	397	922	461	2,427	3.42
accessible to students	7.8%	26.4%	18.6%	32.1%	15.0%		
	189	639	450	777	364	2,419	3.20
accessible to teachers	19.1%	47.7%	18.9%	10.5%	3.7%		
	462	1,154	458	254	89	2,417	2.32
clear and concise	8.0%	26.3%	18.7%	34.1%	12.8%		
	194	634	451	822	309	2,410	3.17
age/grade relevance	8.2%	30.3%	18.5%	30.6%	12.4%		
	198	733	449	740	301	2,421	3.09
time to teach/learn	5.6%	13.0%	10.7%	32.3%	38.4%		
	135	317	260	786	932	2,430	3.85
key concepts/skills	7.7%	30.6%	19.0%	28.8%	13.9%		
•	188	742	461	698	338	2,427	3.11
cohesive instruction	7.3%	28.6%	20.7%	29.0%	14.3%		
	178	694	502	704	347	2,425	3.14
creativity & autonomy	6.3%	19.4%	22.7%	30.9%	20.7%		
	152	469	549	749	502	2,421	3.40
overall impact	7.3%	23.6%	25.6%	28.6%	14.9%		
	176	571	618	692	361	2,418	3.20
prepare for college	11.6%	41.2%	21.5%	15.2%	10.5%		
	280	996	521	367	255	2,419	2.72
prepare for careers	7.4%	21.7%	22.2%	30.4%	18.4%		
	178	525	538	735	445	2,421	3.31
prepare for life	6.6%	17.2%	23.0%	30.4%	22.8%		
	159	413	552	729	548	2,401	3.46

Q5 Rigor by Grade Level

Answered: 2,420 Skipped: 20



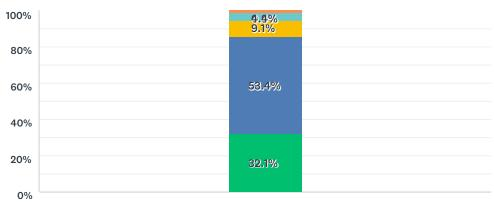
Rate the level of rigor for the age/grade level to which they are assigned.

Too rigorous fo	r the age/grade level		
Appropriate le	vel of rigor for the age/grade	level	Neutral
Somewhat rigo	rous for the age/grade level	No	ot rigorous for the age/grade level

	TOO RIGOROUS FOR THE AGE/GRADE LEVEL	APPROPRIATE LEVEL OF RIGOR FOR THE AGE/GRADE LEVEL	NEUTRAL	SOMEWHAT RIGOROUS FOR THE AGE/GRADE LEVEL	NOT RIGOROUS FOR THE AGE/GRADE LEVEL	TOTAL	WEIGHTED AVERAGE
Rate the level of rigor for the age/grade level to which they are assigned.	34.8% 843	40.2% 973	12.2% 296	10.2% 246	2.6% 62	2,420	2.05

Q6 Emphasis on standards

Answered: 2,430 Skipped: 10



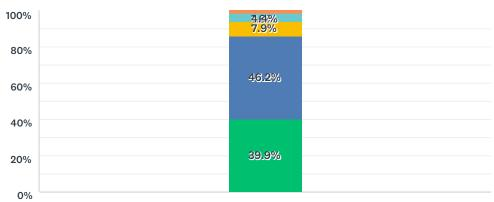
Rate the level of emphasis on the standards within your school.

Too much emphasis	Appropriate level emphasis	Neutral
Some level of emphasis	No emphasis	

	TOO MUCH EMPHASIS	APPROPRIATE LEVEL EMPHASIS	NEUTRAL	SOME LEVEL OF EMPHASIS	NO EMPHASIS	TOTAL	WEIGHTED AVERAGE
Rate the level of emphasis on the standards within your school.	32.1% 781	53.4% 1,298	9.1% 221	4.4% 108	0.9% 22	2,430	1.89

Q7 Standards Drive Instruction

Answered: 2,433 Skipped: 7



Too influential	Appro	opi	iate level of influence	Neutral
Some level of infl	uence		No influence	

	TOO INFLUENTIAL	APPROPRIATE LEVEL OF INFLUENCE	NEUTRAL	SOME LEVEL OF INFLUENCE	NO INFLUENCE	TOTAL	WEIGHTED AVERAGE
Rate the degree to which the standards drive local/classroom instructional or curricular decisions and practices.	39.9% 971	46.2% 1,124	7.9% 193	4.4% 106	1.6% 39	2,433	1.82