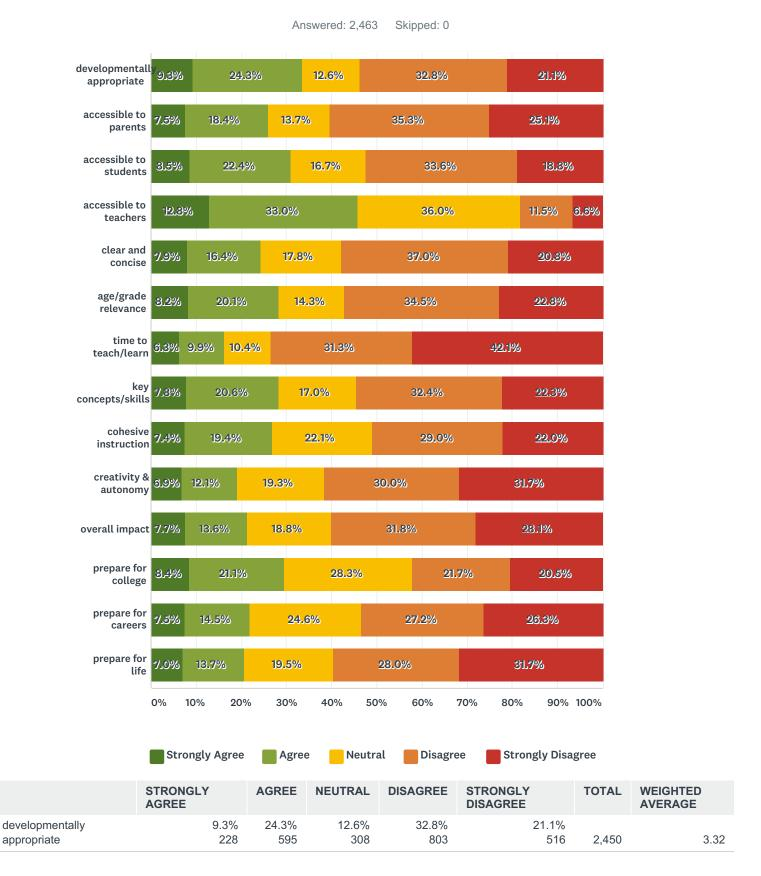
# Q4 Please rate the following statements based on the current Mathematics standards. The current standards:

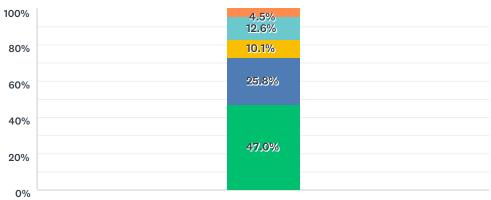


#### Mathematics Survey 2019

accessible to parents	7.5%	18.4%	13.7%	35.3%	25.1%		
	185	452	335	866	616	2,454	3.52
accessible to students	8.5%	22.4%	16.7%	33.6%	18.8%		
	209	547	409	822	460	2,447	3.32
accessible to teachers	12.8%	33.0%	36.0%	11.5%	6.6%		
	313	807	879	282	162	2,443	2.66
clear and concise	7.9%	16.4%	17.8%	37.0%	20.8%		
	194	401	436	905	508	2,444	3.46
age/grade relevance	8.2%	20.1%	14.3%	34.5%	22.8%		
	201	493	351	845	558	2,448	3.44
time to teach/learn	6.3%	9.9%	10.4%	31.3%	42.1%		
	154	244	255	768	1,035	2,456	3.93
key concepts/skills	7.8%	20.6%	17.0%	32.4%	22.3%		
•	192	504	416	794	546	2,452	3.41
cohesive instruction	7.4%	19.4%	22.1%	29.0%	22.0%		
	182	476	541	712	540	2,451	3.39
creativity & autonomy	6.9%	12.1%	19.3%	30.0%	31.7%		
	169	297	473	736	776	2,451	3.67
overall impact	7.7%	13.6%	18.8%	31.8%	28.1%		
	188	333	461	780	690	2,452	3.59
prepare for college	8.4%	21.1%	28.3%	21.7%	20.5%		
	207	517	695	531	502	2,452	3.25
prepare for careers	7.5%	14.5%	24.6%	27.2%	26.3%		
	183	355	605	667	645	2,455	3.50
prepare for life	7.0%	13.7%	19.5%	28.0%	31.7%		
	171	336	477	685	775	2,444	3.64

### Q5 Rigor by Grade Level

Answered: 2,452 Skipped: 11



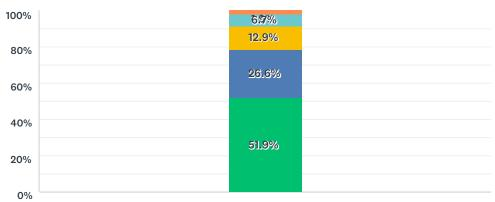
Rate the level of rigor for the age/grade level to which they are assigned.

Too rigorous fo	r the age/grade level		
Appropriate le	vel of rigor for the age/grade	level	Neutral
Somewhat rigo	rous for the age/grade level	No	ot rigorous for the age/grade level

	TOO RIGOROUS FOR THE AGE/GRADE LEVEL	APPROPRIATE LEVEL OF RIGOR FOR THE AGE/GRADE LEVEL	NEUTRAL	SOMEWHAT RIGOROUS FOR THE AGE/GRADE LEVEL	NOT RIGOROUS FOR THE AGE/GRADE LEVEL	TOTAL	WEIGHTED AVERAGE
Rate the level of rigor for the age/grade level to which they are assigned.	47.0% 1,152	25.8% 632	10.1% 248	12.6% 309	4.5% 111	2,452	2.02

## Q6 Emphasis on standards

Answered: 2,461 Skipped: 2



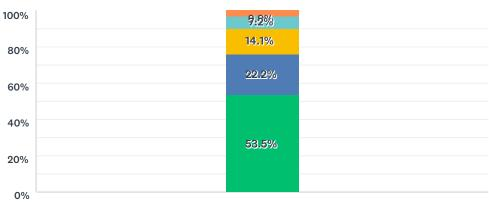
Rate the level of emphasis on the standards within your school.

Too much emphasis	Appropriate level emphasis	Neutral Neutral
Some level of emphasis	No emphasis	

	TOO MUCH EMPHASIS	APPROPRIATE LEVEL EMPHASIS	NEUTRAL	SOME LEVEL OF EMPHASIS	NO EMPHASIS	TOTAL	WEIGHTED AVERAGE
Rate the level of emphasis on the standards within your school.	51.9% 1,277	26.6% 654	12.9% 318	6.7% 165	1.9% 47	2,461	1.80

#### Q7 Standards Drive Instruction

Answered: 2,454 Skipped: 9



Rate the degree to which the standards drive local/classroom instructional or curricular decisions and practices.

Too influential	Appro	pr	iate level of influence	Neutral
Some level of infl	uence		No influence	

	TOO INFLUENTIAL	APPROPRIATE LEVEL OF INFLUENCE	NEUTRAL	SOME LEVEL OF INFLUENCE	NO INFLUENCE	TOTAL	WEIGHTED AVERAGE
Rate the degree to which the standards drive local/classroom instructional or curricular decisions and practices.	53.5% 1,313	22.2% 546	14.1% 346	7.2% 177	2.9% 72	2,454	1.84