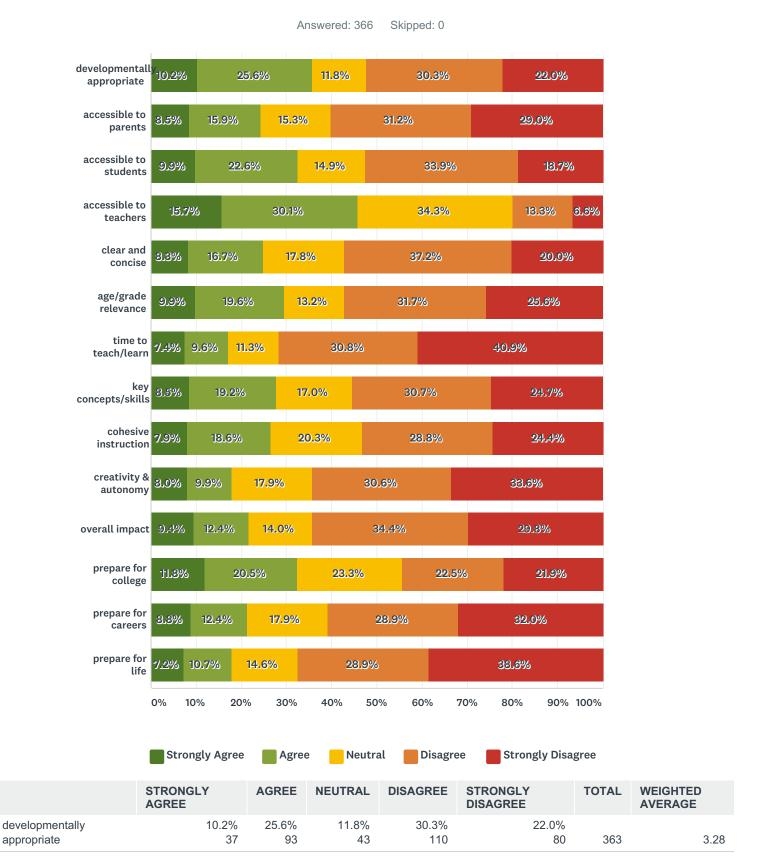
Q4 Please rate the following statements based on the current Mathematics standards. The current standards:

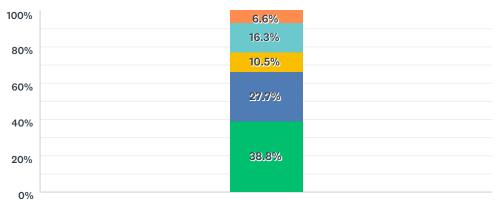


Mathematics Survey 2019

accessible to parents	8.5%	15.9%	15.3%	31.2%	29.0%		
	31	58	56	114	106	365	3.56
accessible to students	9.9%	22.6%	14.9%	33.9%	18.7%		
	36	82	54	123	68	363	3.29
accessible to teachers	15.7%	30.1%	34.3%	13.3%	6.6%		
	57	109	124	48	24	362	2.65
clear and concise	8.3%	16.7%	17.8%	37.2%	20.0%		
	30	60	64	134	72	360	3.44
age/grade relevance	9.9%	19.6%	13.2%	31.7%	25.6%		
	36	71	48	115	93	363	3.44
time to teach/learn	7.4%	9.6%	11.3%	30.8%	40.9%		
	27	35	41	112	149	364	3.88
key concepts/skills	8.5%	19.2%	17.0%	30.7%	24.7%		
	31	70	62	112	90	365	3.44
cohesive instruction	7.9%	18.6%	20.3%	28.8%	24.4%		
	29	68	74	105	89	365	3.43
creativity & autonomy	8.0%	9.9%	17.9%	30.6%	33.6%		
	29	36	65	111	122	363	3.72
overall impact	9.4%	12.4%	14.0%	34.4%	29.8%		
	34	45	51	125	108	363	3.63
prepare for college	11.8%	20.5%	23.3%	22.5%	21.9%		
	43	75	85	82	80	365	3.22
prepare for careers	8.8%	12.4%	17.9%	28.9%	32.0%		
	32	45	65	105	116	363	3.63
prepare for life	7.2%	10.7%	14.6%	28.9%	38.6%		
	26	39	53	105	140	363	3.81

Q5 Rigor by Grade Level

Answered: 361 Skipped: 5



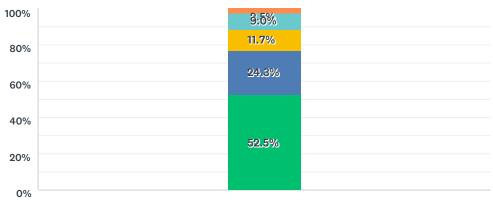
Rate the level of rigor for the age/grade level to which they are assigned.

Too rigorous fo	r the age/grade level		
Appropriate le	vel of rigor for the age/grade	level	Neutral
Somewhat rigo	rous for the age/grade level	No	ot rigorous for the age/grade level

	TOO RIGOROUS FOR THE AGE/GRADE LEVEL	APPROPRIATE LEVEL OF RIGOR FOR THE AGE/GRADE LEVEL	NEUTRAL	SOMEWHAT RIGOROUS FOR THE AGE/GRADE LEVEL	NOT RIGOROUS FOR THE AGE/GRADE LEVEL	TOTAL	WEIGHTED AVERAGE
Rate the level of rigor for the age/grade level to which they are assigned.	38.8% 140	27.7% 100	10.5% 38	16.3% 59	6.6% 24	361	2.24

Q6 Emphasis on standards





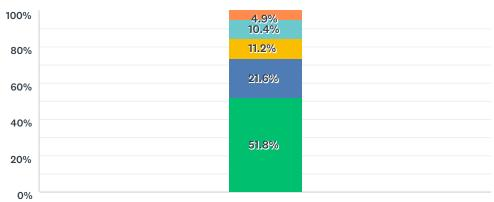
Rate the level of emphasis on the standards within your school.

Too much emphasis	Appropriate level emphasis	Neutral
Some level of emphasis	No emphasis	

	TOO MUCH EMPHASIS	APPROPRIATE LEVEL EMPHASIS	NEUTRAL	SOME LEVEL OF EMPHASIS	NO EMPHASIS	TOTAL	WEIGHTED AVERAGE
Rate the level of emphasis on the standards within your school.	52.5% 192	24.3% 89	11.7% 43	9.0%	2.5%	366	1.85

Q7 Standards Drive Instruction

Answered: 365 Skipped: 1



Too influential	Appro	pr	iate level of influence	Neutral
Some level of infl	uence		No influence	

	TOO INFLUENTIAL	APPROPRIATE LEVEL OF INFLUENCE	NEUTRAL	SOME LEVEL OF INFLUENCE	NO INFLUENCE	TOTAL	WEIGHTED AVERAGE
Rate the degree to which the standards drive local/classroom instructional or curricular decisions and practices.	51.8% 189	21.6% 79	11.2% 41	10.4% 38	4.9% 18	365	1.95