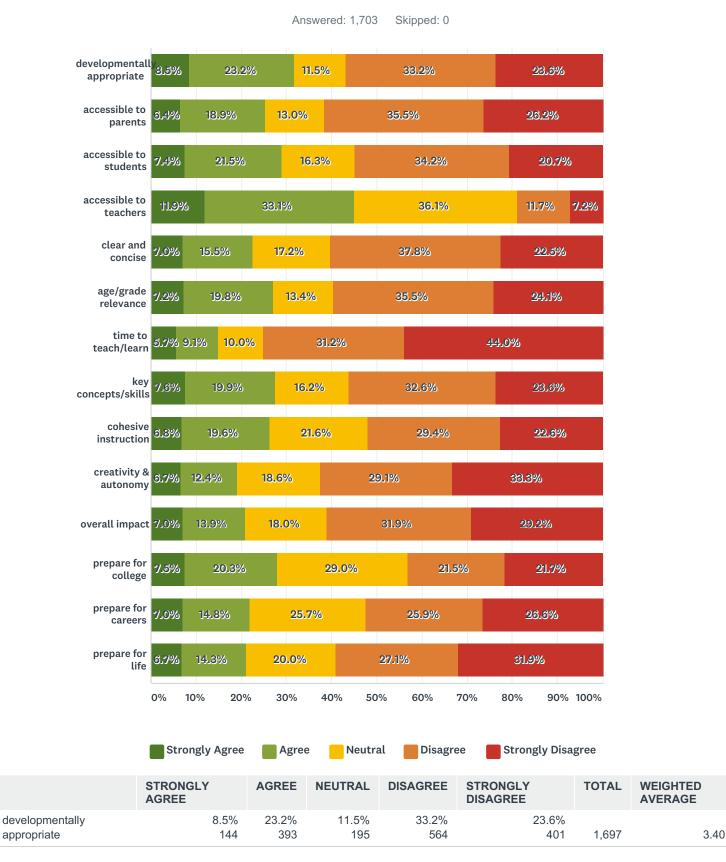
Q4 Please rate the following statements based on the current Mathematics standards. The current standards:

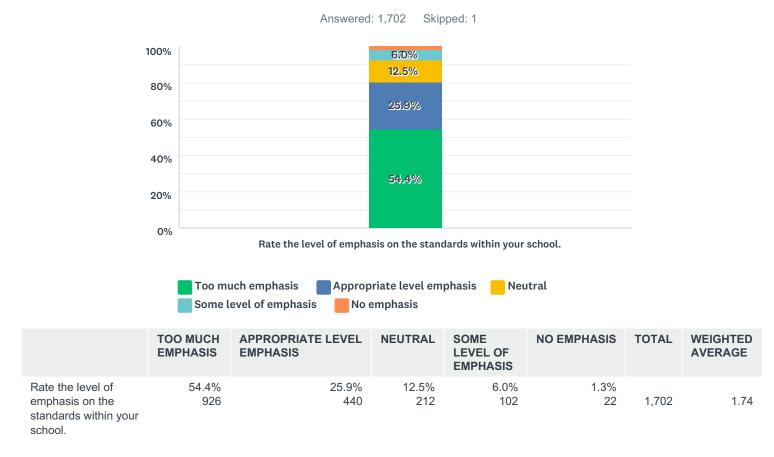


Mathematics Survey 2019

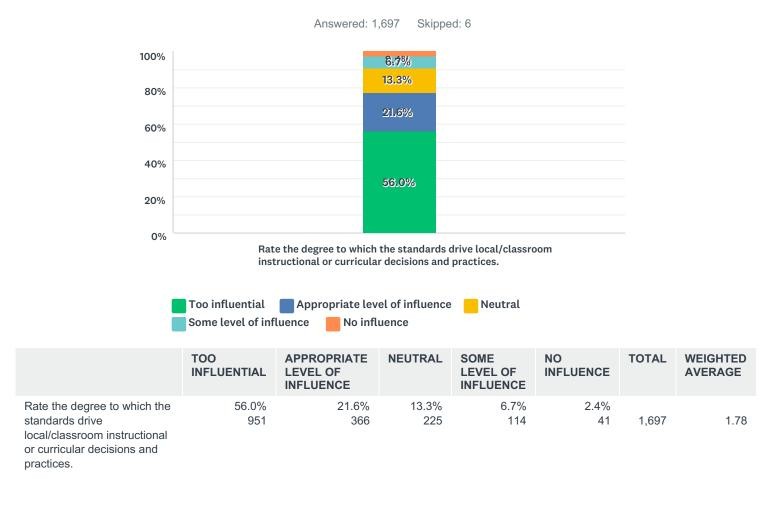
accessible to parents	6.4%	18.9%	13.0%	35.5%	26.2%		
	109	321	220	603	445	1,698	3.56
accessible to students	7.4%	21.5%	16.3%	34.2%	20.7%		
	125	364	276	580	351	1,696	3.39
accessible to teachers	11.9%	33.1%	36.1%	11.7%	7.2%		
	201	559	611	198	122	1,691	2.69
clear and concise	7.0%	15.5%	17.2%	37.8%	22.5%		
	119	263	291	640	381	1,694	3.53
age/grade relevance	7.2%	19.8%	13.4%	35.5%	24.1%		
	122	337	228	602	409	1,698	3.49
time to teach/learn	5.7%	9.1%	10.0%	31.2%	44.0%		
	97	155	170	531	748	1,701	3.99
key concepts/skills	7.6%	19.9%	16.2%	32.6%	23.6%		
	129	338	275	554	401	1,697	3.45
cohesive instruction	6.8%	19.6%	21.6%	29.4%	22.6%		
	115	332	366	499	384	1,696	3.42
creativity & autonomy	6.7%	12.4%	18.6%	29.1%	33.3%		
	113	210	316	494	565	1,698	3.70
overall impact	7.0%	13.9%	18.0%	31.9%	29.2%		
	119	236	306	542	495	1,698	3.62
prepare for college	7.5%	20.3%	29.0%	21.5%	21.7%		
	127	345	492	364	368	1,696	3.30
prepare for careers	7.0%	14.8%	25.7%	25.9%	26.6%		
	119	252	437	440	452	1,700	3.50
prepare for life	6.7%	14.3%	20.0%	27.1%	31.9%		
	114	242	339	458	540	1,693	3.63

Q5 Rigor by Grade Level

Answered: 1,698 Skipped: 5											
	100%		4.6% 12.2%								
	80%		9.2%								
	60%		23.3%								
	40%										
	20%		50.6%								
	0%	Pate the level of rig	or for the age/s	rade level to which t	hov						
Rate the level of rigor for the age/grade level to which they are assigned.											
	_	rous for the age/grade le									
Appropriate level of rigor for the age/grade level											
	Somewhat rigorous for the age/grade level Not rigorous for the age/grade level										
	TOO RIGOROUS FOR THE AGE/GRADE LEVEL	APPROPRIATE LEVEL OF RIGOR FOR THE AGE/GRADE LEVEL	NEUTRAL	SOMEWHAT RIGOROUS FOR THE AGE/GRADE LEVEL	NOT RIGOROUS FOR THE AGE/GRADE LEVEL	TOTAL	WEIGHTED AVERAGE				
Rate the level of rigor for the age/grade level to which they are assigned.	50.6% 860	23.3% 396	9.2% 156	12.2% 208	4.6% 78	1,698	1.97				



Q6 Emphasis on standards



Q7 Standards Drive Instruction