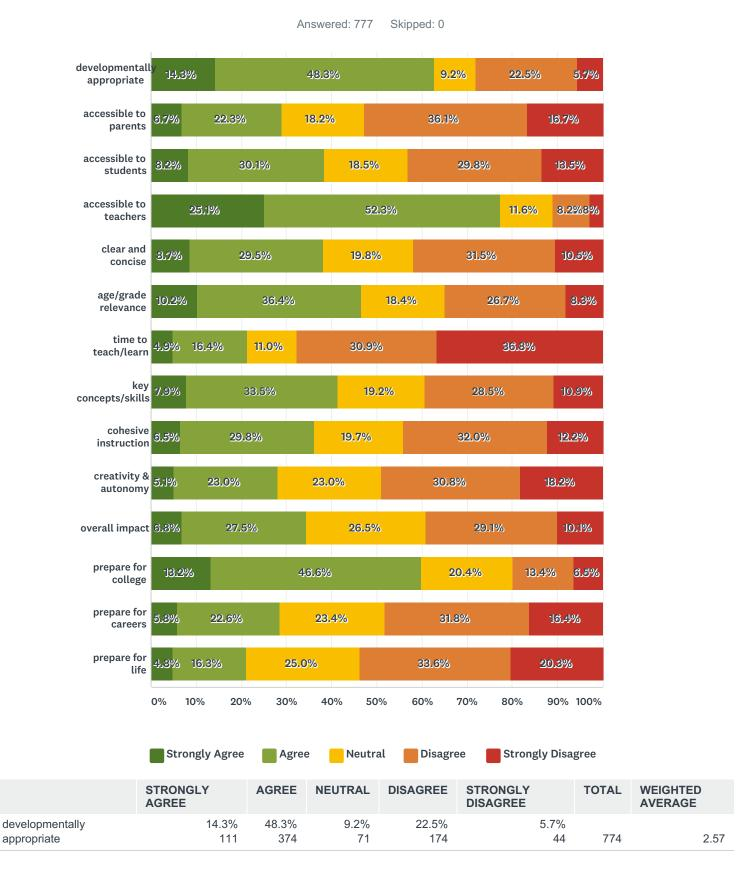
# Q4 Please rate the following statements based on the current Mathematics standards. The current standards:

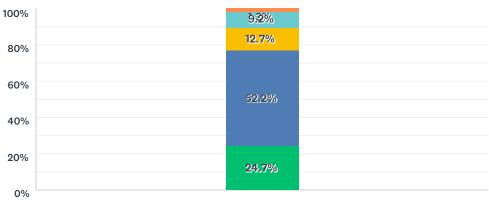


#### Mathematics Survey 2019

accessible to parents	6.7%	22.3%	18.2%	36.1%	16.7%		
	52	172	141	279	129	773	3.34
accessible to students	8.2%	30.1%	18.5%	29.8%	13.5%		
	63	233	143	230	104	773	3.10
accessible to teachers	25.1%	52.3%	11.6%	8.2%	2.8%		
	194	404	90	63	22	773	2.11
clear and concise	8.7%	29.5%	19.8%	31.5%	10.5%		
	67	228	153	243	81	772	3.06
age/grade relevance	10.2%	36.4%	18.4%	26.7%	8.3%		
	79	281	142	206	64	772	2.86
time to teach/learn	4.9%	16.4%	11.0%	30.9%	36.8%		
	38	127	85	239	285	774	3.78
key concepts/skills	7.9%	33.5%	19.2%	28.5%	10.9%		
	61	259	148	220	84	772	3.01
cohesive instruction	6.5%	29.8%	19.7%	32.0%	12.2%		
	50	230	152	247	94	773	3.14
creativity & autonomy	5.1%	23.0%	23.0%	30.8%	18.2%		
	39	177	177	237	140	770	3.34
overall impact	6.8%	27.5%	26.5%	29.1%	10.1%		
	53	213	205	225	78	774	3.08
prepare for college	13.2%	46.6%	20.4%	13.4%	6.5%		
	102	359	157	103	50	771	2.53
prepare for careers	5.8%	22.6%	23.4%	31.8%	16.4%		
	45	174	180	245	126	770	3.30
prepare for life	4.8%	16.3%	25.0%	33.6%	20.3%		
	37	125	191	257	155	765	3.48

### Q5 Rigor by Grade Level

Answered: 774 Skipped: 3



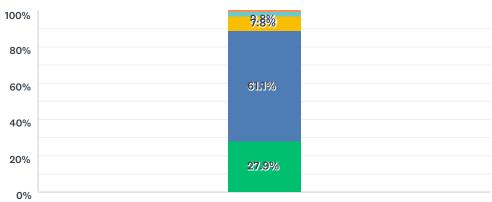
Rate the level of rigor for the age/grade level to which they are assigned.

Too rigorous for the age/grade level	
Appropriate level of rigor for the age/grade level	Neutral
Somewhat rigorous for the age/grade level	Not rigorous for the age/grade level

	TOO RIGOROUS FOR THE AGE/GRADE LEVEL	APPROPRIATE LEVEL OF RIGOR FOR THE AGE/GRADE LEVEL	NEUTRAL	SOMEWHAT RIGOROUS FOR THE AGE/GRADE LEVEL	NOT RIGOROUS FOR THE AGE/GRADE LEVEL	TOTAL	WEIGHTED AVERAGE
Rate the level of rigor for the age/grade level to which they are assigned.	24.7% 191	52.2% 404	12.7% 98	9.2% 71	1.3% 10	774	2.10

## Q6 Emphasis on standards

Answered: 773 Skipped: 4



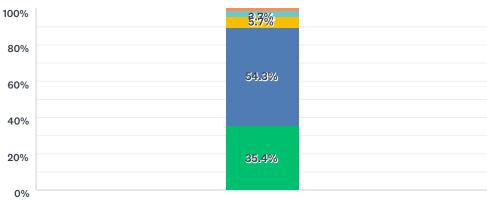
Rate the level of emphasis on the standards within your school.

Too much emphasis	Appropriate level emphasis	Neutral
Some level of emphasis	No emphasis	

	TOO MUCH EMPHASIS	APPROPRIATE LEVEL EMPHASIS	NEUTRAL	SOME LEVEL OF EMPHASIS	NO EMPHASIS	TOTAL	WEIGHTED AVERAGE
Rate the level of emphasis on the standards within your school.	27.9% 216	61.1% 472	7.8% 60	2.8%	0.4%	773	1.87

#### Q7 Standards Drive Instruction

Answered: 776 Skipped: 1



Rate the degree to which the standards drive local/classroom instructional or curricular decisions and practices.

Too influential	Appro		iate level of influence	Neutral
Some level of infl	uence		No influence	

	TOO INFLUENTIAL	APPROPRIATE LEVEL OF INFLUENCE	NEUTRAL	SOME LEVEL OF INFLUENCE	NO INFLUENCE	TOTAL	WEIGHTED AVERAGE
Rate the degree to which the standards drive local/classroom instructional or curricular decisions and practices.	35.4% 275	54.3% 421	5.7% 44	3.7% 29	0.9%	776	1.80