**360 – Degrees of Family Engagement:** Wrapping School Home and Community Engagement Around Student Achievement Outcomes



#### **Overview of the 360-Degrees of Family Engagement Curriculum**

#### Jennie Couture

Statewide Inclusion Coordinator **Michelle Sandrock** 

Parent Engagement Program Manager Patti Solomon Family Engagement Specialist



## Are You 360?

# 360-Degrees of Family Engagement is a **PROCESS**.

You may already be 360 and not even know it!



#### Are You 360?

#### Probing Questions on Family Engagement in the School Improvement Process

PLEASE ANSWER YES OR NO BASED ON YOUR SCHOOL'S AND/OR DISTRICT'S FAMILY ENGAGEMENT WORK				
		YES/NO		
1.	Do you have a family engagement professional who is part of the school or district leadership team?			
2.	Do you have a family engagement team at the school or district level? If so, does your team include personnel from Title I, Special Education, Georgia's Pre-K and/or Head Start?			
3.	Do you have a research-based framework in place that explains how to acknowledge the needs of your school's or district's families and meet them where they are?			
4.	Do you have a family engagement annual plan that is embedded within the school's or district's improvement plan?			
5.	Do you base family engagement policy and plans on sound research and data?			
6.	Are student goals and family goals measured to track their impact on student achievement?			
7.	Do you have a family engagement strategy to guide your work?			
8.	Are families learning vital behaviors to become active participants in improving student learning?			
9.	Do you include both measures of effort and measures of effect when setting goal results for family engagement work?			
10.	Do you have data evidence to show that family engagement is making an impact in student achievement for all students in your school or district?			
Nam	le:			
Scho	pol/District:			
Date	:			
Acti	on Items to Discuss:			

Georgia Department of Education, Dr. John Barge, State School Superintendent Bright From the Start, Mr. Bobby Cagle, Commissioner June 12, 2012 • Page 1 of 1



## **Today's Agenda**

The What...

The Who...

The Why...

The How...



### of 360 – Degrees of Family Engagement!



# What is 360 – Degrees of Family Engagement?

- A comprehensive Family Engagement Process and Plan that embeds family engagement into school improvement goals by:
  - Encouraging collaboration across departments
  - > Acknowledging various needs of families
  - Utilizing research and data
  - Breaking down school or district goals into measurable activities that matter



# What is 360 – Degrees of Family Engagement?

#### **Required for Priority Schools to Meet Turnaround Principle Seven**

Title I Parent Involvement Policy

**Executive Summary** 

360-Degrees of Family Engagement Plan

School or District Improvement Plan

In-Depth and Collaborative Plan of Work

Embedded Family Engagement Activities



## 360-Degrees of Family Engagement Impact

# Title 1About 1,000,000 studentsPre-K84,000 studentsSpecial Education180,000 students





## Who is Involved in the 360-Degrees of Family Engagement Process?

Parent hired to partner with local school systems in special education family engagement initiatives



Special Education Parent Mentors Pre – K Director or Early Care & Education Designee

Title I Parent Involvement Coordinators



Provides School Readiness and Support Services to Families

Liaison between home & school who builds parent capacity to increase student achievement.



# How to Impact in 360-Degrees

Changing perceptions up, down, and all around

Influencing school and district leadership 360 Team

Creating teamwork within education

You are in a position to lead, observe, and influence in every direction

Working among parents and communities



# Why 360-Degrees of Family Engagement?

Do you drop family and community engagement when no one is looking?





## **Acknowledging the Needs of Families**

One year in Georgia...

- 2,513,356 children from birth to age 18 make up 26 percent of the state's population
- 494,787 children live in poverty (1 in 5 children)
- 5,756 babies are born to girls ages 15 17 (16 each day)
- 60,810 of teens ages 16 19 are not in school and not working (11 percent)

Sources for Georgia statistics include child abuse and neglect, teen births, and low birth weight 2007 data from Georgia Department of Human Resources; and U.S. Census Bureau 2007 data for poverty and high school dropouts. For additional data or information visit gafcporg/kidscount.





## What Does the Research Say?

Students do better when a parent is engaged. Outside factors such as economics and ethnicity do not matter if the parent is engaged.

Henderson and Mapp (2002)

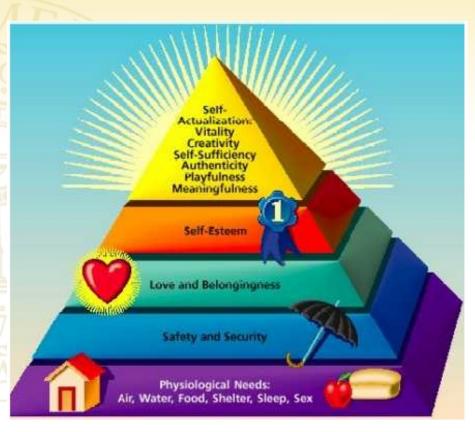






## **Maslow's Hierarchy of Needs**

Self actualization
Esteem Needs
Belonging Needs
Safety Needs
Physiological Needs





## Head Start Parent and Family Engagement Outcomes

Guidance on what families need in order to be healthy, as well as ready to focus on school and community engagement.

Head Start Parent and Family Engagement Outcomes					
1. FAMILY WELL-BEING	Parents and families are safe, healthy, and have increased financial security.				
& POSITIVE PARENT-CHILD RELATIONSHIPS	Beginning with transitions to parenthood, parents and families develop warm relationships that nurture their child's learning and development.				
FAMILIES A SLIFELONG EDUCATORS	Parents and families observe, guide, promote, and participate in the everyday learning of their children at home, school, and in their communities.				
4. FAMILIESAS LEARNERS	Parents and families advance their own learning interests through education, training and other experiences that support their parenting, careers, and life goals.				
5. FAMILY ENGAGEMENT IN TRANSITIONS	Parents and families support and advocate for their child's learning and development as they transition to new learning environments, including EHS to HS, EHS/HS to other early learning environments, and HS to kindergarten through elementary school.				
6. FAMILY CONNECTIONS TO PEERS AND COMMUNITY	Parents and families form connections with peers and mentors in formal or informal social networks that are supportive and/or educational and that enhance social well-being and community life.				
7. FAMILIES A SADVO CATES AND LEADER S	Parents and families participate in leadership development, decision- making, program policy development, or in community and state organizing activities to improve children's development and learning experiences.				



## PTA's National Standards for Family-School Partnerships



Family – School Partnerships are what parents, schools, and communities can do together to support student success.

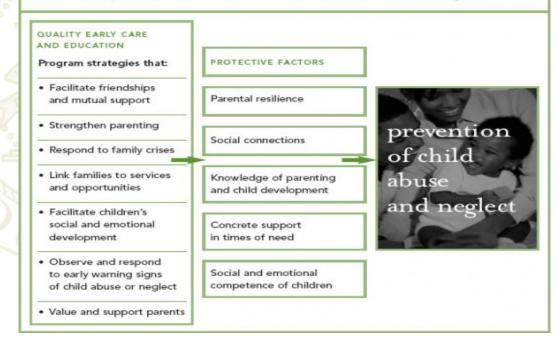


## Strengthening Families Protective Factors

Although Strengthening Families was developed in early childhood education programs, partners in a large variety of settings working with many different populations are exploring ways to apply the approach.

#### how early childhood programs help prevent child abuse and neglect

Excellent early care and education programs use common program strategies to build the protective factors known to reduce child abuse and neglect.





## 360-Degrees of Family Engagement Crosswalk

How to use this CHART to engage	Begin with understanding a family's motivation level to create meaningful engagement.		Then focus on what families need to allow meaningful engagement at each level.	Use the Family- School Standards to engage families at each level.	Respond to needs early with school supports for protective factors at each level.		Take one level at a time and match the motivation type, the framework element, the standard, and the protective factor in each column to better engage families in education.
Look at Each LEVEL	ABRAHAM MASLOW'S Hierarchy of Needs	Examples of Psychological needs at each level.	HEAD START Family and Community Engagement Framework	<u>PTA</u> National Standards for Family – School Partnerships	<u>STRENGTHENING</u> FAMILIES Protective Factors	Examples of engagement	<i>f issues that may affect a family's level of t.</i> t.

A tool to assist educators in understanding where families are in the school engagement equation.



### **Crosswalk Scenarios**

### **Small Group Exercise**

school

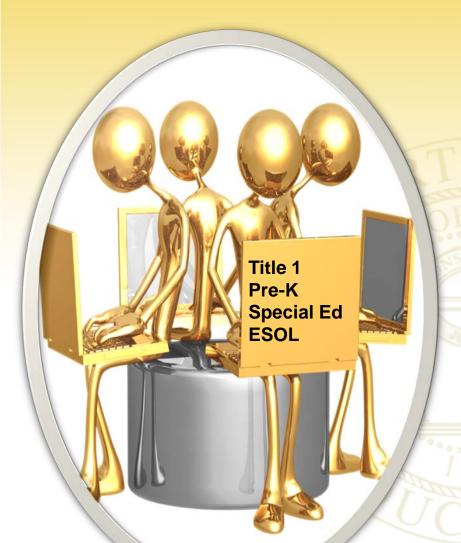
### ACHIEVEMENT

## community

### home







## **Ready! Set! Go!**

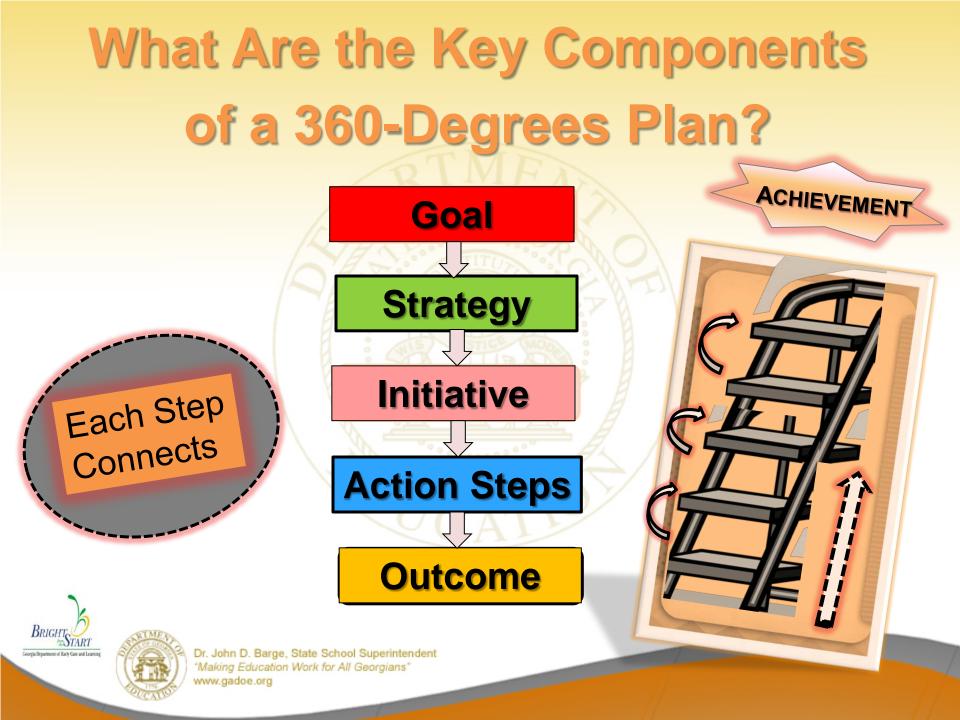
Let's review the *key* components used by

<u>family engagement</u> <u>professionals</u> to develop a 360 Plan to impact

student achievement.



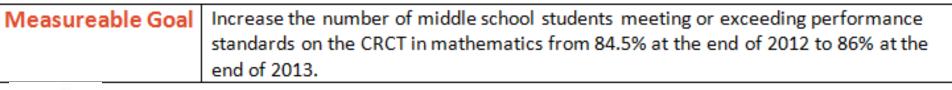




## Measurable Goal

The measurable goal from your school or district improvement plan should be used as the goal for your 360-Degrees of Family Engagement Plan.









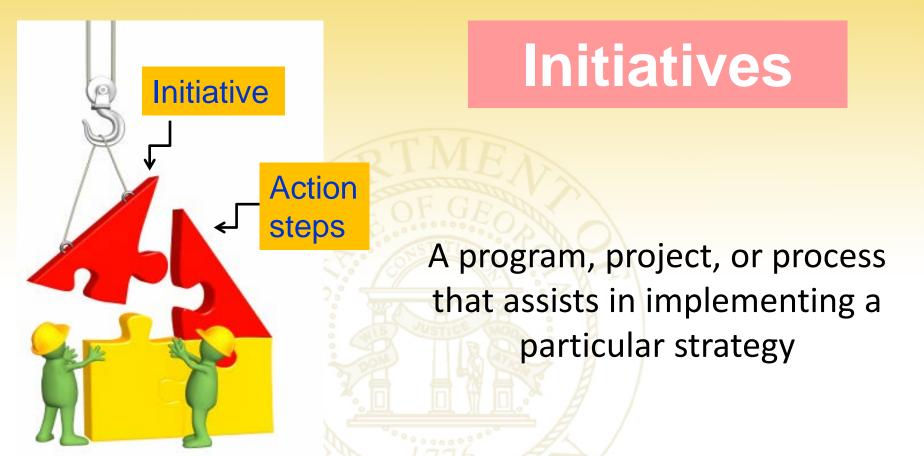
# A broad internal plan of action that will aid in achieving the measureable goal



Strategy

Activate the **National Standards for Family-School Partnerships** by *embedding* sustainable family, school, and community engagement activities in the school improvement process to increase student achievement.





#### Initiative

Facilitate the partnership between educators, families and the community to support students in reaching higher math results by increasing academic and social supports through increased opportunities for practice and remediation, as well as two way communication opportunities.





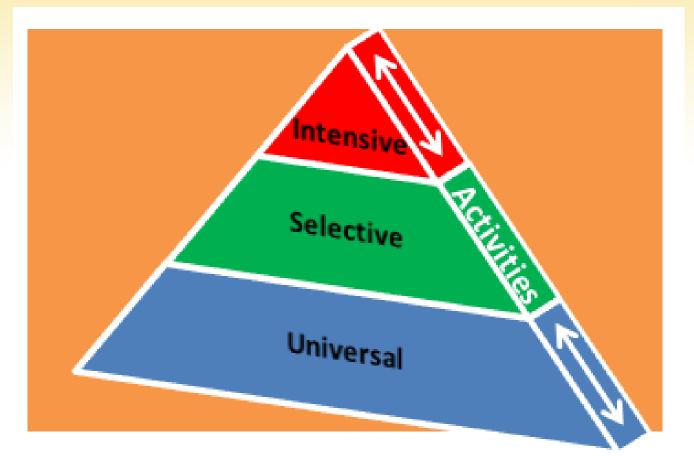


## Your action steps will move the 360 Team along to carry out a designated initiative through **ACTIVITES**.



<ul> <li>Activity: The importance of math in today's world becomes the focus of every activity and promotion in the school from gym class to after school events.</li> <li>Steps in Universal Activity <ul> <li>a. Math problem is published in the monthly parent newsletter. Steps are given on how to solve the problem.</li> <li>b. Math problems are tied into other school activities such as sports and music nights with fun number problems for everyone to try.</li> <li>c. Math is promoted in signage throughout school and community.</li> <li>d. Speakers are invited to Skype into the school for five minute lessons on how they use math in business.</li> </ul> </li> </ul>	2 and 6 (Family – School Partnership Standards) 1 and 3 (Student, Family, and Community Involvement and Support)	Principal, Title I PIC, Math Teachers, Coaches, Music Teacher, Counselors, Parent Mentor, Parent leaders (if applicable), and Community Business leaders	A. School calendar of events, technology, monthly parent newsletters, expert knowledge to develop math problems B. Math signage, Math in business speakers, businesses to promote math on signage and kiosks.	9/12 to 5/13 Ongoing Ongoing Ongoing	Parents will learn new ways to use math with their student thru the activity.	80% of families in the school will report, through survey results, that they completed the math problem in the newsletter with their children each time a newsletter was sent home. 80% of families will report that they learned something new about math over the school year and how it is applied in today's world. 75% of families will report that they saw the school's math materials in businesses across the community.
e. Local businesses are asked to promote math on signage and kiosks.				Ongoing		<ul> <li>25 speakers will Skype into select middle school classes for five minute lessons throughout the school year.</li> <li>50% of the parents whose c children heard the Skype lesson will share that their children were able to teach the lesson to them.</li> <li>75% of families will show, through a pre and post survey, that they learned new ways to use math with their children throughout the year.</li> <li>50 posters regarding math will be placed in businesses, community centers and libraries.</li> <li>10 churches will put a school math update and math problem in their church bulletins at least three times in the year.</li> </ul>

## **Targeting Students and Their Families**







#### Vital Behaviors Family Initiative Benchmarks

Vital behaviors are the <u>smallest set</u> of <u>actions</u> that will lead to the results you want.

They are **must do** actions versus **should do** actions.

Behaviors are actions, not results or qualities.

- If you cannot "do it", it is not a behavior.
- Just because it is a behavior does not make it vital.







## **Family Goal Results**

• **Qualitative Data** is a *process* rather than an *outcome*. It provides an in depth description of virtually any information that can be captured that is not numerical in nature.

Ouantitative Data provides numerical information that is based on statistical methods such as experiments and questions.



## **Family Goal Results**

Measures of Effort refers to what activities were conducted and how they were implemented.

Measures of Effect refer to the impact that resulted from families achieving identified family benchmarks.

Using a combination of *measures of effort* and *measures of effect* gives reliable information from numerical measurements that are backed up by detailed information around the process.





# A measure that examines the effectiveness of a specific initiative as it relates to meeting measurable goals







## Where Do You Go From Here?



- Read the 360-Degrees of Family Engagement Curriculum at <u>http://www.gadoe.org/School-</u> <u>Improvement/Federal-Programs/Pages/360-</u> <u>Degrees-Series.aspx</u>
- Work with the School or District Leadership Team
   Think Outside the Box



BRIGH

## **Contact Information**



Dr. John D. Barge, State School Superintendent "Making Education Work for All Georgians"



#### Michelle Sandrock

Parent Engagement Program Manager Outreach Programs msandrock@doe.k12.ga.us 404-232-1148

#### Patti Solomon

Family Engagement Specialist Division for Special Education psolomon@doe.k12.ga.us 404-844-8774





Dr. John D. Barge, State School Superintendent "Making Education Work for All Georgians" www.gadoe.org Jennie Couture Statewide Inclusion Coordinator Bright from the Start

jennie.couture@decal.ga.gov 404-463-6561

**Priority School**? You can also talk with your GaDOE School Improvement Specialist!

### **Open for Questions**



