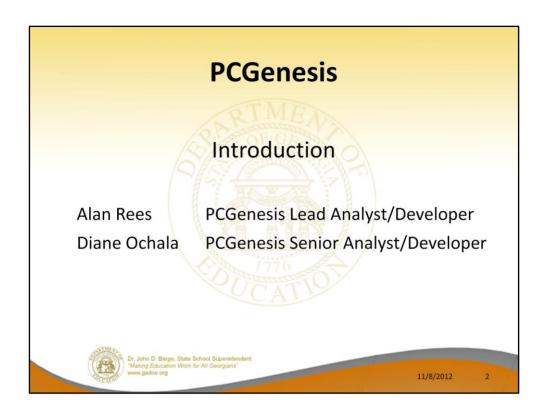
PCGenesis Current Status & Future Plans

GASBO Augusta, GA November 7, 2012



11/8/2012



Good morning & welcome the PCGenesis Current Status & Future Plans Session. Diane & I thank you for coming today. Please feel free to make comments or ask questions during the presentation. When we get to the future plans portion, we need your input to help us focus on your needs. So all of you, please join in the discussion

PCGenesis Sessions/Training at GASBO

- Session 1 8:40
 - PCGenesis Current Status & Future Plans
- Session 2 10:00
 - PCGenesis Substitute Pay/Employee Leave & Other New Functions
- Session 3 11:00
 - PCGenesis Training Tips & Tools
- Session 4 2:10
 - PCGenesis Training PCG Basics
- Session 5 3:10
 - PCGenesis Training Handling Payroll Issues & Other Adv Features



11/8/2012

Agenda

- Recent Enhancements
- Future Plans
- Site Recommendations
- User Input



11/8/2012

Į.





Recent Enhancements PCGenesis System

- Screen Color Option for Site & User
- Updated Reorganization Task
- New Features for QWord Utility
- Third Party Printing / Data Capture Option




11/8/2012





		N (20 8/2	
	en Color Option for Site & allation Instructions: K:\DOCUMENT\Set Site Color Opti		
	Ost=8991 Rel=12.03.00 09/14/2012 WHIT001 SY CADEXSYS CA\SECOND WHITE ### BUSINESS APPLICATIONS SYSTEM ### RELEASE 12.03.00 NEW FEATURES & TIPS ****	PREFACE	
1) This release allows the site to personalize their screen color. To activate to option you MUST USE the new PCGCIr Shortcut and follow these steps: Enable SITE Screen Color Selection: **Copy the shortcut K:\PCGIcon\PCGCIr to each Desktop **Open PCGCIr and go to Set System Background Color (F30 - F20) **Set "User Screen Color Selection" * Ves **Set "User Screen Color Selection" * Ves **Set "User Screen Color Selection" * Yes (Optional) F1 to Validate F8 to Save if validation passed F9 to Select Screen Color A screen will appear with 9 screen color options. Select a color and a sample screen will appear. Enter to Return. F8 to Save selection if desired or F16 to Reenter F16 to Return **F16 to Exit*	his	
	Enable USER Screen Color Selection: * At Logon, input User ID, Password and select F15 * Repeat steps as shown above **** PCGenesis Information/Documentation **** enesis Documentation **** PCGenesis Information/Documentation **** entact DOE Help Desk ticketGdoe.k12.ga.us - (404)651-9503 / (800)869-1011 *** Niput:/pontaldoex.l2.ga.ushe/poeput-aspay?		
ENTER DATE OF THE PARTY OF THE	-Highlight LINK and select Ctrl-C to copy and Ctrl-U to paste in your Browser - Continue to the Master Henu, F16 - LOCOFF	12.03.00	
((3 700))	Dr. John D. Barge, State School Superintendent Making Education Work for All Georgians* www.gadoe.org	11/8/2012 9	11/2

Demo Screen Color Setup F30, F20





Updated Scheduled Reorganization

- Will perform most functions within a program, which provides more control of the process
- Will create a recap report which will allow the user to verify that the reorganization process has completed successfully
- Installation Instructions available in K:\DOCUMENT\Setup New PCGReorg.doc



11/8/2012





Added Features to Word Print Queue


- Access via the <u>see</u> button from any menu
- The Print-Save Pint-Save button will allow the user to print the document and then save the document on the print queue
- The Print-Delete Pint-Delete button will allow the user to print the document and then delete the document from the print queue
- The Labels Labels button will allow the user to print on AVERY 5162 label stock (two columns of seven labels)
- The 3rd Party 3rd button will allow the user to print for use by a 3rd party without any PCL (printer control language) codes.
- The Save User Options Save User Options button allows the user to save their Sort & Refresh preferences




11/8/2012

14

Demo QWord





Added Features to Word Print Queue

- Word Print Queue requires a Macro be installed in MS Word for each individual PC
- Installation Instructions available in K:\DOCUMENT\Word 2010 Macro for QWord.doc
- Call the Help Desk for assistance or refer to PCG Documentation for instructions




11/8/2012

Recent Enhancements Payroll

- New & Improved Pay Check Remittance
- Export Option for Earnings History
- Suppress Leave on Payroll Remittance
- Substitute Pay & Employee Leave System



11/8/2012



Export Option for Earnings History

- Allows users to select fields from the earnings history data for export
- Allows Selection by the following Options:
 - Set Filter
 - Date Range
 - Earning Type
 - Etc.
- Earnings History
- Earnings History Gross Pay distribution



11/8/2012

New Substitute Pay & Employee Leave System

- The new Substitute Pay and Employee Leave system has been operational since May in the beta site
- Nine sites are now operational
- More sites are in process
- A detailed presentation is scheduled later today in this room
- Using the new system is Optional



11/8/2012

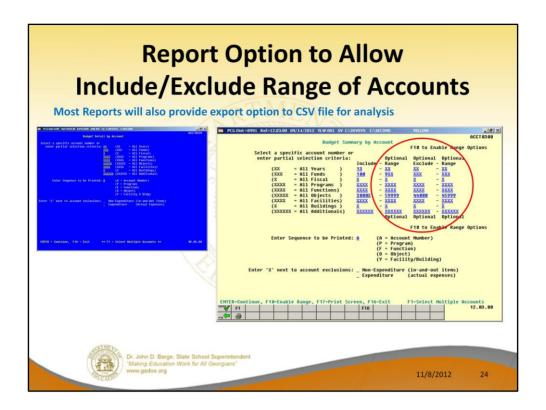
Recent Enhancements Financial

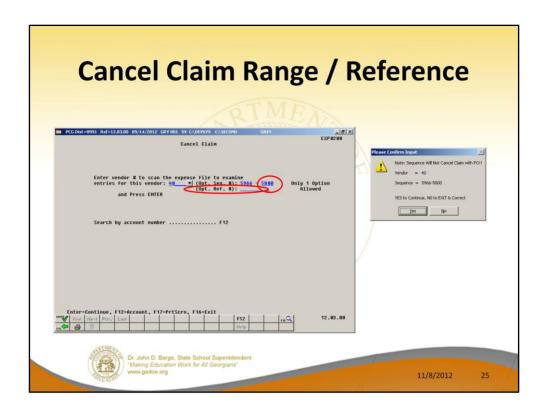
- Add Information to Vendor File
- Range / Export Option for Financial Reports
- Cancel Claims by Range / Reference
- School Nutrition DE-106 File Submission (SNO)
- Screen Print Option for Selected Screens



11/8/2012



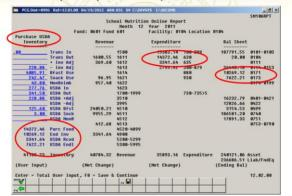




Example – Summer Salary Accruals

School Nutrition DE-106 File Submission (SNO)

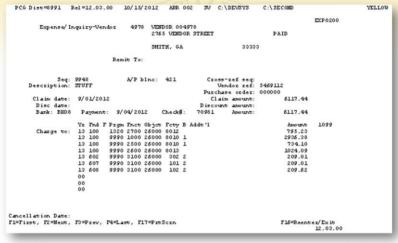
- Sample User Input Screen Purchase USDA
 - Note Inventory Type Displayed
 - Note Some Inventory values pulled from Expenditure & Balance Sheet



Dr. John D. Barge, State School Superintendent
Making Education Work for All Georgians'
www.gadoe.org


11/8/2012

Add Screen Print Option to Selected Screens



Dr. John D. Barge, State School Superintendent "Making Education Work for All Georgians" www.gadoe.org

11/8/2012



2007 PCG User Survey PCG Missing Features

- Database
- GUI User Interface
- Leave / Substitute
- School Level Access
- Web Access
- Ad Hoc Reporting



11/8/2012

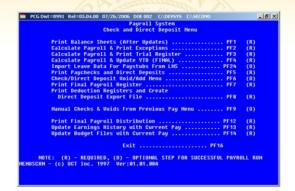
2007 PCG User Survey PCG Missing Features

- Database
- GUI User Interface Pop-up, Pull-down, Color
- Leave / Substitute New Module
- School Level Input via CSV Files
- Web Access
 3rd Party
- Ad Hoc Reporting CSV Export, Range, Filter



11/8/2012


GUI User Interface Old PCG Menu




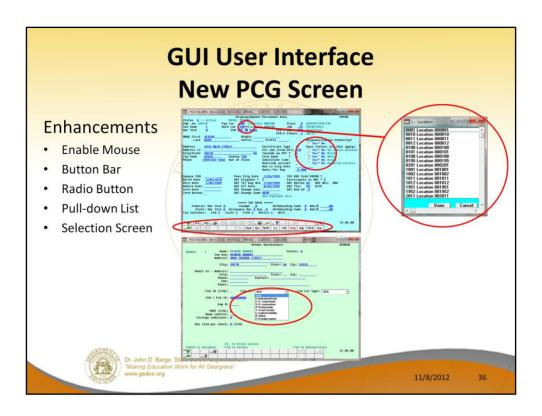


11/8/2012

GUI User Interface New PCG Menu PCO Dict-8991 Rel-3/20100 99/06/2012 CN 0/01 CND/SYS CNSCOND Payroll System Payroll System Payroll System Peyroll System 1 - - Calculate Payroll 8 Print Trail Register 1 - - Calculate Payroll 8 Update VTO Final 2 - - Check/Direct Deposit Void/Med Menu 7 - - Print Final Payroll Register 8 - - Print Deduction Registers & Create Direct Deposit Export File 9 - - Manual Checks & Voids From Previous Pay Menu 12 - - Print Final Payroll Distribution 13 - - Update Earnings Histony Whit Current Pay Ind. Peyroll System Peyroll Syste







School Level Access

- New Hire Import
- Payroll Gross Data Import
- Leave Import
- Purchase Order Import
- Claim Import



11/8/2012

Third Party Printing / Data Capture

- A third party company, such as SoftDocs, will now be able to interface with PCGenesis
- PCGenesis will output text-only files so that these files may be captured by a third party
 - Payroll Checks
 - Direct Deposit Advices
 - W2s
 - 1099s
 - Vendor Checks
 - Purchase Orders
- Third Party will provide multiple options such as Employee Web Access



11/8/2012

Site Recommendations

- Upgrade any Server > 3-5 years old
- Implement Terminal Server Access (User Desktop)
- Backup K:*.* in Full Site Backup (Retain 3 weeks)
- Backup Data to CD/DVD Nightly
- Document Restore Procedures from Backup
- Add PCGReorg.bat to Scheduled Tasks
- 2008 Server (64 bit) OK



11/8/2012

PCGenesis Substitute Pay/Employee Leave & Other New Functions

Session 2 - 10:00 Today

- Enhanced Substitute Pay and Employee Leave System
 - Input Employee Leave
 - Import Employee Leave
 - Post Leave
 - Leave Reports
 - Leave Setup
 - Wrap up
- CPI Cycle 3 Reporting
- New GHI Fields
- New PSERS
- W2
 Dr. John D. Barge, State School Supplemental Making Education Work for All Georg

11/8/2012

PCGenesis Tips & Tools

Session 3 – 11:00 Today

- Tips & Tools Overview
- PCG Tips
- Payroll Tools
- Financial Tools



11/8/2012

PCGenesis Basics Training Session 4 – 2:10 Today

- PCG Overview
- Payroll
- Personnel
- Certified/Classified Personnel Information (CPI)
- Financial
- Tools



11/8/2012

PCGenesis

Training - Handling Payroll Issues & Other Advanced Features

Session 5 - 3:10 Today

- Void/Add Menu
- Manual/Void Check Run
- Refunding Deductions
- Correcting PSERS and TRS
- Overpayments
- Garnishments
- W2s
- · Getting Ready for 2013 GHI



11/8/2012

Help us focus our efforts

- What Major Feature/Function Do You Need?
- We Welcome Your Input/Requests in Writing
- Complete the 'Comments and Requests' Today
- Provide Your Input During the Discussion



11/8/2012

