# PCGenesis Little Used Functionality

**GASBO** 

Augusta, GA

November 6, 2013

### **PCGenesis**

### **PCGenesis Development Team**

Alan Rees

PCGenesis Lead Analyst/Developer

Diane Ochala

PCGenesis Senior Analyst/Developer

### Agenda

- Overview
- System Tools
- Payroll Tools
- Financial Tools

### Overview

### System

- Terminal Services
- Qword
- 3<sup>rd</sup> Party

#### Tools

– Filter (Payroll)

Mass Update (Payroll)

- Export (Payroll) (Financial)

Import (Payroll) (Financial)

Range (Financial)



### System

Terminal Services

(PCG Access)

Qword

(Print Files)

• 3<sup>rd</sup> Party

(Option)

### **Terminal Services**

#### Workstation access

- Shortcut Runs Program from Server at Workstation
- All Data Loaded to Workstation from Server via LAN

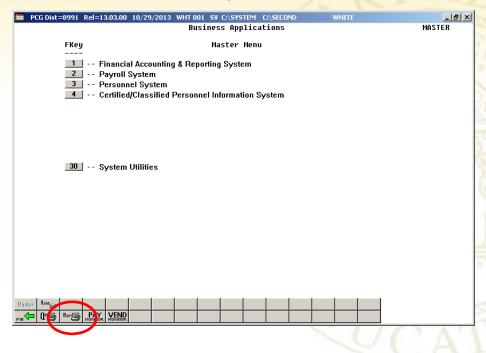
#### Terminal Server Access

- Workstation Opens Window to Server
- Program Runs on Server (User Desktop)
- Benefits
  - No Data Network Traffic Required
  - Faster Processing
  - Improved Data Integrity

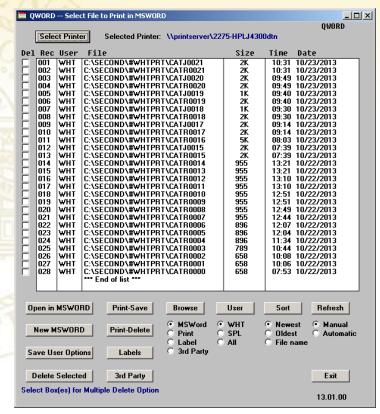


### QWord

#### Start From Any Menu

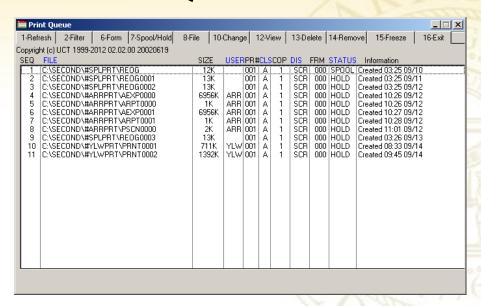


#### Replacement for UQueue



### QWord

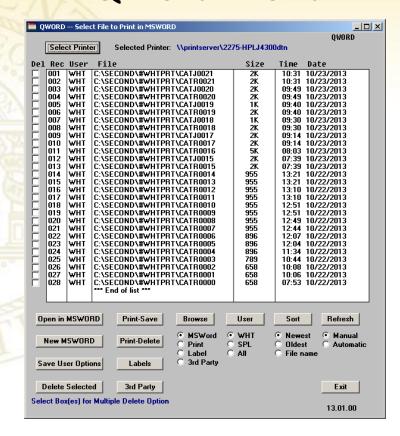
#### **UQueue Menu**



#### **QWord Advantages**

- ✓ All Current Functions
- ✓ Able to Browse to Select File
- ✓ Able to Select Printer

#### **QWord Menu**

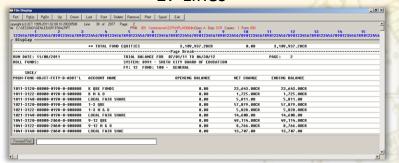




### QWord

#### **UQueue**

#### 17 Lines



#### **QWord Advantages**

- ✓ View Full Page Not 17 Lines
- ✓ Able to Save & Distribute
- ✓ Access to All Word Features

#### QWord

#### 66 Lines

RUN DATE: 11/08/2011 ROLL FUNDS:	SYSTEM: 8991 - SMI	,03/01/11 TO 06/30/12 PH CITY BOARD OF EDUCATION		PAGE: 2
SECE/	FY: 12FUND: 100 -	- GENERAL		
PRGM-FUNC-OBJCT-FCTY-B-ADDT'L	ACCOUNT NAME	OPENING BALANCE	NET CHANGE	ENDING BALANCE
011-3120-00000-0198-0-000000	K OBE FUNDS	0.00	23.643.00CR	23.643.00CF
011-3122-00000-0198-0-000000	K M & O	0.00	1.725.00CR	1.725.000
011-3140-00000-0198-0-000000	LOCAL FAIR SHARE	0.00	5.811.00	5,811.00
	1-3 OBE	0.00	57.879.00CR	57,879,000
021-3122-00000-0198-0-000000	1-3 M & O	0.00	5.828.00CR	5,828,000
	LOCAL FAIR SHARE	0.00	14.608.00	14.608.00
041-3120-0000-2060-0-00000	9-12 OBE	0.00	49.114.00CR	49,114,000
041-3122-0000-2060-0-00000	9-12 M & O	0.00	8,766.00CR	8.766.000
041-3140-00000-2000-0-000000	LOCAL FAIR SHAE	0.00	13.707.00	13.707.00
	4-5 CBE	0.00	32.753.00CR	32.753.000
051-3120-00000-0198-0-000000	4-5 M & O	0.00	3.153.00CR	3,153,000
	LOCAL FAIR SHARE	0.00	8.599.00	8,599.00
061-3120-0000-0198-0-00000		0.00	3.836.00CR	3,836,000
061-3122-00000-0198-0-000000		0.00	275.00CR	275.0003
1061-3122-00000-0198-0-000000		0.00	882.00	882.00
	1-3 EARLY INTERVENTION	0.00	13,752.00CR	13,752.000
	1-3 EARLY INTERVENTION	0.00	1,046.00CR	1.046.000
	LOCAL FAIR SHARE	0.00	3.240.00	3.240.00
1081-3120-00000-0198-0-00000		0.00	61.997.00CR	61.997.000
1081-3120-0000-0199-0-00000		0.00		
			5,743.00CR	5,743.000
081-3140-00000-0199-0-000000	9-12 LOCAL FAIR SHARE	0.00	16,315.00	16,315.00
091-3120-0000-0198-0-000000		0.00	12,514.00CR	12,514.000
091-3122-00000-0198-0-000000		0.00	1,412.00CR	1,412.000
091-3140-00000-0198-0-000000		0.00	2,317.00	2,317.00
1100-3120-00000-2060-0-000000		0.00	3,085.00CR	3,085.000
	20 DAYS ADDITIONAL LOCAL FAIR	0.00	731.00	731.00
	STAFF DEV	0.00	40.00CR	40.000
	LOCAL FAIR SHARE	0.00	60.00CR	60.0003
	MEDIA QBE FUNDS	0.00	9,083.00CR	9,083.0003
310-3122-00000-2060-0-000000		0.00	5,982.00CR	5,982.0003
	LOCAL FAIR SHARE	0.00	3,286.00	3,286.00
320-3125-00000-8012-0-000000		0.00	95,181.00CR	95,181.0009
	ESOL	0.00	2,108.00CR	2,108.000
351-3122-00000-0198-0-000000		0.00	57.00CR	57.000
351-3140-00000-0198-0-000000		0.00	540.00	540.00
	ON-BEHALF OBE REVENUE-GHI	0.00	331,275.00CR	331,275.0003
450-3120-00000-8010-0-000000	INDIRECT COST CENTRAL ADMIN	0.00	86,278.00CR	86,278.0003
450-3122-00000-8010-0-000000	INDIRECT COST M & O CENTRAL	0.00	6,673.00CR	6,673.000
450-3140-00000-8010-0-000000	LOCAL FAIR SHARE	0.00	16,561.00	16,561.00
455-3120-00000-8010-0-000000	SCHOOL ADMINISTRATION	0.00	100,207.00CR	100,207.000
455-3122-00000-8010-0-000000	SCHOOL ADMINISTRATION M & 0	0.00	3,300.00CR	3,300.000
455-3140-00000-8010-0-000000	SCHOOL ADM LOCAL FAIR SHARE	0.00	18,091.00	18,091.00
457-3122-00000-8010-0-000000	FACILITY M = 0	0.00	127,321.00CR	127,321.000
	FACILITY LOCAL FAIR SHARE	0.00	22,858.00	22,858.00
470-3200-00000-8010-0-000000	EQUALIZATION GRANT	0.00	167,849.00CR	167,849.0003
1500-3125-00000-0198-0-000000	SCHOOL NURSE	0.00	10,872.00CR	10,872.000
1858-4520-00000-8010-0-000000	CHILDREN'S INTERVENTION	0.00	0.00	0.00
011-3120-0000-0198-0-00000	SPEC ED QBE FUNDS	0.00	47,192.00CR	47,192.000
011-3122-00000-0198-0-000000	SP ED M & O	0.00	4,249.00CR	4,249.0003
011-3140-00000-0198-0-000000		0.00	12.483.00	12,483.00



### **Third Party Printing / Data Capture**

- A third party company, such as SoftDocs, will now be able to interface with PCGenesis
- PCGenesis will output text-only files so that these files may be captured by a third party
  - Payroll Checks
  - Direct Deposit Advices
  - W2s
  - 1099s
  - Vendor Checks
  - Purchase Orders
- Third Party will provide multiple options such as Employee Web Access



### **Real User Comments**

- Purchase Order Import Without this tool, we would be drowning. We are not in a position to add any personnel to finance, and this tool has been a life-saver.
- Receipt We have setup templates to import the monthly QBE and week SFS receipts (regular and electronic payments).
- Vendor Payments for any period
  - This is a wonderful tool that we use to produce comparisons for expenses.
  - We use this tool to assist in the completion of the Capital Projects information for the auditors.
- Budget Activity Summary
  - Our directors use these reports for making projects they love it.
  - I know that this is not an export, but I thought that some of the people may not know the benefit of opening their reports in Word. Monthly reports are saved as Word documents and are sent out to all principals and directors. They absolute love the reports.
- Gross Data export is a wonderful tool to use when building the budgets and updating Sept. payroll.
- Deduction export/import is absolutely fabulous! We use this feature each year to minimize errors and improve efficiencies during the entry of Open Enrollment changes.



### **Payroll Tools**

- Filter
- Mass Update
- New Hire
- Gross Data
- Deduction
- Payroll/Deduction/CPI
- Earnings History
- Gross Pay Distribution

**Export** 

**Export** 

**Export** 

**Export** 

**Export** 

**Export** 

**Import** 

**Import** 

**Import** 

**Import** (Partial)



### **Filter**

#### Available From PAYFIND and Other Screens

#### ■ PCG Dist=8991 Rel=13.03.00 10/29/2013 WHT 001 SV C:\SYSTEM C:\SECOND \_ 1 × 1 Display/Update Personnel Data PAYFIND Select Employee Current Order Filter set: Class, TRS, Contract Mo, Certified, Status Emp Number Input: Empno Cls Cert Pens ContMo Job Stat Mth Fkey Name Input Employee Number or Name or SSN - Press Enter Key F16 to Exit, F18 Clear employee filter F1-9 = Choose from Selection Above 13.02.00

**PAYFIND** 

#### **FILTER**

PCG Di	t=8991	Rel=13	.03.00	10/29	/2013	WHT 0	01 SV	C:\SYST	EM C	:\SECON	(D	1	WHITE				_	[8] X
	Mas	s Upd						onths, n Filt		vice	& Pay					P	AYFIN	ID
Filter S	set: (									ertif	ied (	C or	N): <u>C</u>	13	month	(Y o	r N):	_
Class	Code:													_				
Work Loc	tion:		_						_					_				
Job	Code:		_				_				_			_				
cs	Job:																	
HOT			on fi	le. T	his m	ay be		en are to se										
Fil <sup>1</sup>	er cor	nditio	ns se	et.														
ENTER F1	F2	F3	F4	F5	F6	F7	F8	F9 ,	710 <b>T</b>					F15 Q		1	3.02.	00
F16 SET E	N F18 🚮		PGUP.	$_{\text{PGDN}} \nabla$							Help							

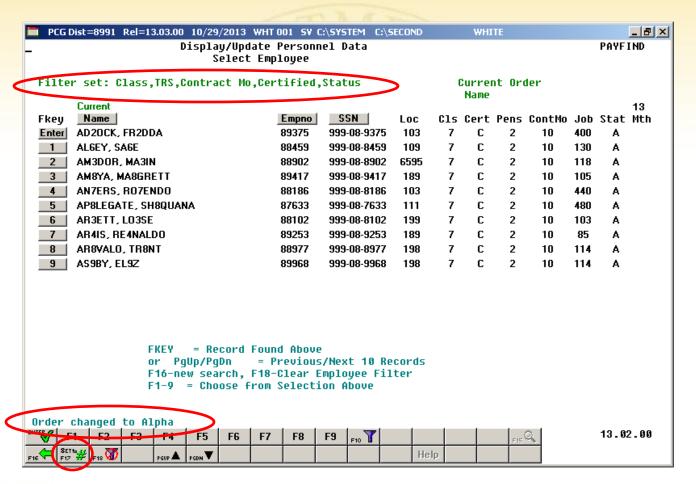
- Status
- Pension
- Contract Mo
- Certified
- 13 Month

- Class
- Work Location
- Job Code
- CSI Job



Dr. John D. Barge, State School Superintendent "Making Education Work for All Georgians" www.gadoe.org

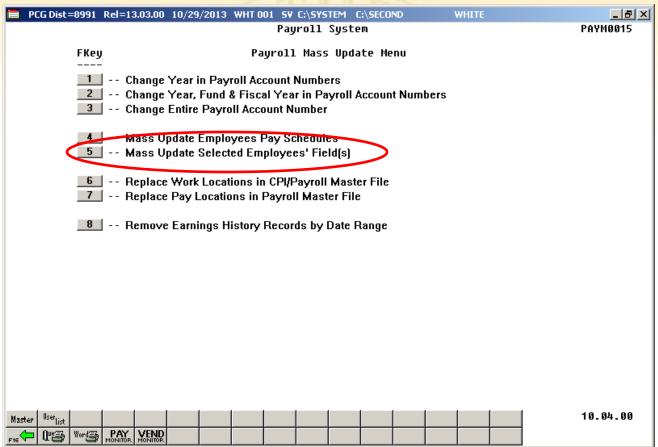
### **Filter**





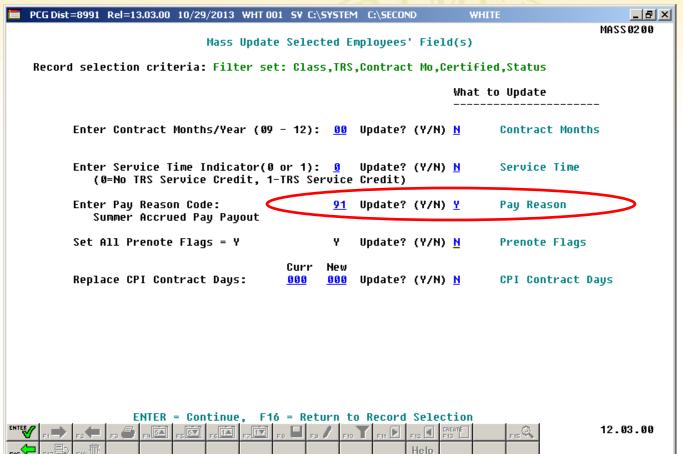
### **Mass Update**

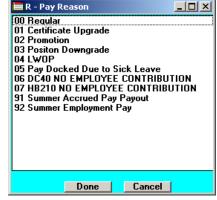
F2, F13, F6




### **Mass Update**

F2, F13, F6, F5





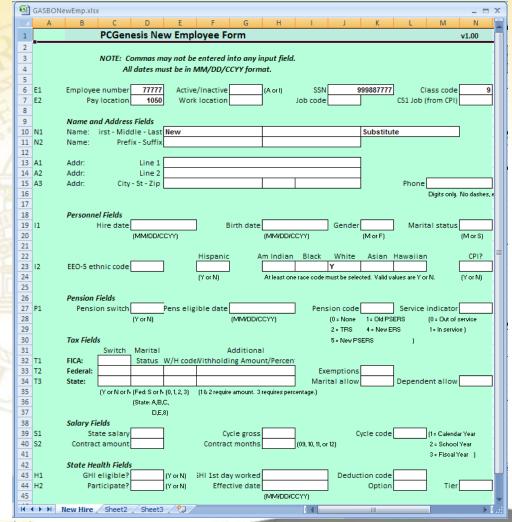




### **New Hire Import**

#### **PCGenesis New Employee Form**

- Required Fields
  - Status
  - Employee Number
  - Pay Location
  - Class
  - Sex Code
  - Work LOC
  - Job
  - Mar Stat
  - SSN (99999999 for temp)
  - EEO-5 Job
  - EEO-5 Ethnic
  - First name
  - Last Name
  - At Least One Race Code
  - Address 1
  - City, St
  - Zip
  - Include on CPI
  - Sick Bank
  - Hire Date
  - GHI Elig
  - Mar Stat (Fed & State)
  - Fed Exempt
  - Fed W/H Code
  - State Allow
  - State W/H Code
  - Tax Switches
  - TRS Service
  - Cycle



### **New Hire Import**

F2, F13, F8, F9

```
Import New Employees - Batch Mode

0001 FILES PROCESSED IN TRIAL MODE.

0000 FILES PASS VALIDATION.

0001 FILES FAIL VALIDATION.

CHECK PRINT QUEUE FOR IMPORT REPORTS.
```

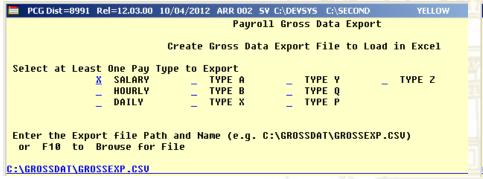
```
Run date: 10/04/2012
                               EMPLOYEE NEW HIRE IMPORT ERROR REPORT
                                                                                 Page:
Program: PAYPI150
                          Load File Name: C:\PCGNewEmployee\GASBONewEmp.csv
Import Input Lines and Error Messages
Employee Number: 077777
    Field Name
                       Field Value
    Status Code
                                      Invalid value for field.
    Work Location
                       0000
                                      Invalid value for field.
                       000 Invalid value for field.
    Job Code
                                     Invalid value for field.
    Ethnic Code
                                      Invalid value for field.
    GHI Option
    GHI Tier
                       GHI Eligible/Option ... 00
                                      GHI Eliqible Must = Y when GHI Option selected
    Gender Code
                                      Invalid value for field.
                                      Invalid value for field.
                                      Invalid value for field.
                                      Invalid value for field.
                                      Invalid value for field.
                                    ...Invalid value for field.
                       Hire Date
                                      Invalid value for field.
    GHI Participation Sw.
    Federal Marital Stat Invalid value for field.
                                      Invalid value for field.
    State Marital Status
    Federal Tax Switch
                                      Invalid tax switch, Must be Y or N
                                    ...Invalid tax switch. Must be Y or N
    FICA Tax Switch
                                      FICA tax switch must be . X, N, or M
                                      Retire Switch must be Y, N or R
    Retirement Switch
                       Q......Invalid value for field.
    Pay Cycle
```

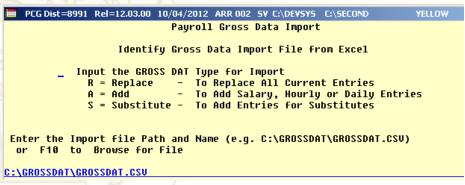


### **Gross Data Export/Import**

F2, F13, F8, F1 **Export** 

F2, F13, F8, F2 **Import** Payroll Setup – Before F4





- Select One or More Pay Type
  - ΑII
  - Salary
  - Hourly and/or Daily
  - Any combination
- Modify output and Import to Update

- **Select Gross Data Type** 
  - R = Replace Current Employee Items
  - A = Add Items to Employee
  - S = Substitute Items
- Use Import in Place of User Screen Input
- Works Well with New Substitute Pay / Leave System



### **Gross Data Export/Import**

### **Export**

- Budget
- Report
- Furlough
- Special Pay
- New Contract

### **Import**

- Furlough
- Special Pay
- New Contract
- Substitute

(B)	GROS	SSEXP.CS	5V																					_ 🗆 2
	A	В	С	D	E	F	G	Н	1	J	K	L	M	N	0	Р	QR	S	Т	U	٧	W X		Υ
1	TYPE	EMPNO	LNAME	FNAME	SEQ	GRTYPE	PAYTYP(F	AYREA!	PERENDD1	PAYRATE	REGHRS	DVTHRS I	REG GR	OVT GR	CONTRAC	FΥ	FND F	PRGM	FNCT	OBJC1	FCTY	B ADD	L PE	NS GR F
2	G	88358	RE3TERIA	ZA3E	- 1	S	11	0	0	0.00	0.00	0.00	789.69	0.00	789.69	13	586 0	9990	3300	19900	302	1	0	0.00
3	G	88358	RE3TERIA	ZA3E	2	S	301	0	0	0.00	0.00	0.00	-13.38	0.00	-13.38	13	586 0	9990	3300	19900	302	1	0	0.00
4	G	88361	BA8ON	MISCHEL	1	S	10	0	0	0.00	0.00	0.00	3260.42	0.00	3260.42	13	403 0	1750	1000	11000	101	1	0	0.00
5	G	88361	BA8ON	MISCHEL	2	S	306	0	0	0.00	0.00	0.00	125.00	0.00	125.00	13	100 0	9990	2210	19900	101	1	0	0.00
6	G	88361	BA80N	MISCHEL	3	S	304	0	0	0.00	0.00	0.00	20.83	0.00	20.83	13	100 0	9990	2210	19900	101	1	0	0.00
7	G	88361	BA80N	MISCHEL	4	S	303	0	0	0.00	0.00	0.00	20.83	0.00	20.83	13	100 0	9990	2100	19900	101	1	0	0.00
8	G	88361	BA80N	MISCHEL	5	S	310	0	0	0.00	0.00	0.00	416.67	0.00	416.67	13	100 0	9990	2100	14600	101	1	0	0.00
9	G	88362	BE7NIER	CO7RINNE	1	S	11	0	0	0.00	0.00	0.00	870.47	0.00	870.47	13	608 0	9990	3100	18400	102	2	0	0.00
10	G	88362	BE7NIER	CO7RINNE	2	Н	22	0	0	8.11	0.00	0.00	0.00	0.00	0.00	13	608 0	9990	3100	18400	102	2	0	0.00
11	G	88363	CA6ALES	DA6	1	S	11	0	0	0.00	0.00	0.00	1079.20	0.00	1079.20	13	404 0	2824	1000	14000	302	1	0	0.00
12	G	88368	PU9LIAM	MOSTON	- 1	S	11	0	0	0.00	0.00	0.00	1320.00	0.00	1320.00	13	100 0	1041	1000	14000	101	1	0	0.00
13	G	88368	PU9LIAM	MOSTON	2		304	0	0	0.00	0.00	0.00	41.67	0.00	41.67	13	100 0	1041	1000	14000	101	1	0	0.00
14	G	88368	PU9LIAM	MOSTON	3	S	310	0	0	0.00	0.00	0.00	83.33	0.00	83.33	13	100 0	9990	2100	14600	101	1	0	0.00
15	G	88369	TO8H	EL80NOR	1	D	25	0	0	70.00	0.00	0.00	0.00	0.00	0.00	13	100 0	1021	1000	11300	302	1	0	0.00
16	G	88369	TO8H	EL80NOR	2		25	0	0	70.00	0.00	0.00	0.00	0.00	0.00	13	100 0	1021	1000	11300	302	1	0	0.00
17	G	88369	TO8H	EL80NOR	3	D	25	0	0	70.00	0.00	0.00	0.00	0.00	0.00	13	415 0	1784	2210	11300	302	1	0	0.00
18	G	88370		AN7ERSON	_	S	10	0	0	0.00	0.00	0.00	4156.75	0.00	4156.75	13	100 0	2041	1000	11000	102	1	0	0.00
19	G	88372	GA5E	MY5ES	_	S	11	0	0	0.00	0.00	0.00	1169.23		1169.23	13	100 0	5071	1000	14000	101	1	0	0.00
20	G	88372	GA5E	MY5ES	2	S	310	0	0	0.00	0.00	0.00	192.31	0.00	192.31	13	100 0	9990	2100	14600	101	1	0	0.00
21	G	88372	GA5E	MY5ES	3	S	310	0	0	0.00	0.00	0.00	96.15	0.00	96.15	13	100 0	9990	2100	14600	102	1	0	0.00
22	G	88373	GU4NN	FR4D	_	S	11	0	0	0.00	0.00	0.00	844.55	0.00	844.55	13	100 0	1500	2100	16300	102	1	0	0.00
23	G	88373	GU4NN	FR4D	2		11	0	0	0.00	0.00	0.00	844.55	0.00	844.55	13	100 0	1500	2100	16300	202	1	0	0.00
24	G	88373	GU4NN	FR4D	3	S	310	0	0	0.00	0.00	0.00	125.00	0.00	125.00	13	100 0	9990	2100	14600	102	1	0	0.00
14	$\leftrightarrow$	GRO	SSEXP /	<b>€</b> ⊒									_ I 4 [		III									<b>)</b>

	A	в С	l D	E	Z	AA	AB	AC	AD	AE	AF	AG	AH	Al	AJ AK	AL	AM	AN	
1	TYPE E	MPNO LNAME	FNAME		PENS AMT G		CONTRAM1 SUI				LOCAL SAL		CONTMO N						_
2	G	88358 RE3TERIA	ZA3E	1	0.00	100.00%	11020.00 Y		789.69	0.00	11020.00	0.00	10	12	16 N	1	302	302	_
3	G	88358 RE3TERIA	ZA3E	2	0.00	0.00%	0.00		0.00	0.00	0.00	0.00	10	12	16 N	1	302	302	
4	G	88361 BA8ON	MI8CHEL	1	0.00	100.00%	46325.00 Y		3843.75	39125.00	200.00	7000.00	10	12	5 C	1	101	101	
5	G	88361 BA8ON	MI8CHEL	2	0.00	0.00%	0.00		0.00	0.00	0.00	0.00	10	12	5 C	1	101	101	
6	G	88361 BA8ON	MISCHEL	3	0.00	0.00%	0.00		0.00	0.00	0.00	0.00	10	12	5 C	1	101	101	
7	G	88361 BA8ON	MISCHEL	4	0.00	0.00%	0.00		0.00	0.00	0.00	0.00	10	12	5 C	1	101	101	
8	G	88361 BA8ON	MISCHEL	5	0.00	0.00%	0.00		0.00	0.00	0.00	0.00	10	12	5 C	1	101	101	
9 1	G	88362 BE7NIER	CO7RINNE	1	0.00	0.00%	10445.68 Y		870.47	0.00	10445.68	0.00	10	12	14 N	1	102	102	
10	G	88362 BE7NIER	CO7RINNE	2	0.00	0.00%	0.00		0.00	0.00	0.00	0.00	10	12	14 N	1	102	102	
11	G	88363 CA6ALES	DA6	1	0.00	100.00%	12950.40 Y		1079.20	0.00	12950.40	0.00	10	12	8 N	1	302	302	
12	G	88368 PU9LIAM	MO9TON	1	0.00	100.00%	18340.00		1445.00	0.00	15840.00	2500.00	10	12	10 N	1	101	101	
13	G	88368 PU9LIAM	MO9TON	2	0.00	0.00%	0.00		0.00	0.00	0.00	0.00	10	12	10 N	1	101	101	
14	G	88368 PU9LIAM	MO9TON	3	0.00	0.00%	0.00		0.00	0.00	0.00	0.00	10	12	10 N	1	101	101	
15	G	88369 TO8H	EL8ONOR	1	0.00	0.00%	0.00		0.00	0.00	0.00	0.00	12	12	9 N	1	6211	6211	
16	G	88369 TO8H	EL80NOR	2	0.00	0.00%	0.00		0.00	0.00	0.00	0.00	12	12	9 N	1	6211	6211	
17	G	88369 TO8H	EL80NOR	3	0.00	0.00%	0.00		0.00	0.00	0.00	0.00	12	12	9 N	1	6211	6211	
18	G	88370 CR7FT	AN7ERSON	1	0.00	100.00%	50081.00 Y		4156.75	49881.00	200.00	0.00	10	12	5 C	1	102	102	
19	G	88372 GA5E	MY5ES	1	0.00	100.00%	18950.00 Y		1457.69	0.00	15200.00	3750.00	10	12	8 N	1	101	101	
20	G	88372 GA5E	MY5ES	2	0.00	0.00%	0.00		0.00	0.00	0.00	0.00	10	12	8 N	1	101	101	
21	G	88372 GA5E	MY5ES	3	0.00	0.00%	0.00		0.00	0.00	0.00	0.00	10	12	8 N	1	101	101	
22	G	88373 GU4NN	FR4D	1	0.00	50.00%	21769.17		1814.10	0.00	20269.17	1500.00	10	12	20 N	1	202	202	
23	G	88373 GU4NN	FR4D	2	0.00	50.00%	0.00		0.00	0.00	0.00	0.00	10	12	20 N	1	202	202	
24 1	G	88373 GU4NN	FR4D	3	0.00	0.00%	0.00		0.00	0.00	0.00	0.00	10	12	20 N	1	202	202	



### **Gross Data Export/Import**

#### **Export**

Furlough

#### **Import**

Furlough

_		SEXP.xlsx		_			_								_	_							_	
	A	B EMPNO	C	FNAME	E	F	G	H	PERENDOT	PAYBATE	K	L	M	N	CONTRACT	P FY	Q F		T	U	FCTY B		L PENS	or.
0												UVIHHS				-	FND F					_		ur
2	G		BA8ON	MISCHEL		В	301	0			0	U	-68.64	0.00	-68.64	13			1000	11000	101 1		0	
3	G		CA6ALES	DA6		В	301	0	-	_	U	U	-22.72	0.00	-22.72	13			1000	14000	302 1		J	
4	G		CA6ALES	DA6		В	25	0	-	-	0	0	0.00	25.00	0.00	13			1000	11400	302 1		J	
5	G		PU9LIAM	MO9TON		В	301	0	-	-	0	0	-26.40	0.00	-26.40	13	100 0	1041	1000	14000	101 1	<u> </u>	J	
6	G		CR7FT	AN7ERSON		В	301	0			0	0	-87.51	0.00	-87.51	13		2041	1000	11000	102 1		0	
7	G	88372		MY5ES		В	301	0	-		0	0	-24.62	0.00	-24.62	13	100 0	5071	1000	14000	101 1	1 1	0	
8	G		GU4NN	FR4D		В	301	0	-		0	0	-17.78	0.00	-17.78		100 0		2100	16300	202 1	1 1	0	
9	G		GU4NN	FR4D	_	В	301	0	-		0	0	-17.78	0.00	-17.78		100 0	1500	2100	16300	102 1	1 1	0	
10	G	88383	WE2ZEL	GR2SEL	2	В	301	0	0	0	0	0	-68.64	0.00	-68.64	13	100 0	1081	1000	11000	102 1	1 1	0	
11	G	88388	SA5PLE	CA5MINE	3	В	301	0	0	0	0	0	-12.31	0.00	-12.31	13	100 0	1310	2220	14000	102 1	1 1	0	
12	G	88388	SA5PLE	CA5MINE	4	В	301	0	0	0	0	0	-12.30	0.00	-12.30	13	100 0	1310	2220	14000	202 1	1 1	0	
13	G	88406	SH3H	CY3US	2	В	301	0	0	0	0	0	-62.21	0.00	-62.21	13	403 0	1750	1000	11000	102 1	1 1	0	
14	G	88425	LA8TON	OC8AVIO	2	В	301	0	0	0	0	0	-30.03	0.00	-30.03	13	403 0	1762	1000	14000	102 1	1 1	0	
15	G	88432	BA9BOUR	GE9ARO	2	В	301	0	0	0	0	0	-27.09	0.00	-27.09	13	403 0	1762	1000	14000	101 1	1 1	0	
16	G	88436	VE5ASCO	OR5LEE	2	В	301	0	0	0	0	0	-32.93	0.00	-32.93	13	403 0	1762	1000	14000	302 1	1 1	0	
17	G	88442	R07NEY	TR7STAN	2	В	301	0	0	0	0	0	-54.13	0.00	-54.13	13	403 0	1750	1000	11000	102 1	1 1	0	
18	G	88449	CH8STER	CASSON	2	В	301	0	0	0	0	0	-101.45	0.00	-101.45	13	100 0	1081	1000	11000	102 1	1 /	0	
19	G	88462	PA3NELL	DO3INIQUE	5	В	301	0	0	0	0	0	-98.49	0.00	-98.49	13	100 0	1041	1000	11000	101 1	1 /	0	
20	G	88487	HI2LMAN	WE2DIE	2	В	301	0	0	0	0	0	-84.96	0.00	-84.96	13	100 0	2041	1000	11000	101 1	1 /	0	
21	G	88492	GA5THIER	NU5BERS	5	В	301	0	0	0	0	0	-73.88	0.00	-73.88	13	100 0	1081	1000	11000	102 1	1 /	0	
22	G	88493	GR4SSMAN	AN4LISA	3	В	301	0	0	0	0	0	-92.84	0.00	-92.84	13	100 0	1051	1000	11000	202 1	1 /	0	
	G	88497	FE8DER	AN8LA	7	В	301	0	0	0	0	0	-23.15	0.00	-23.15	13	100 0	1351	1000	11000	202 1	1 /	0	
	G	88497	FE8DER	AN8LA	8	В	301	0	0	0	0	0	-23.15	0.00	-23.15	13	100 0	1351	1000	11000	102 1	1 /	0	
25	G	88497	FE8DER	AN8LA	9	В	301	0	0	0	0	0	-23,16	0.00	-23,16	13	100 0	1351	1000	11000	101 1	1 1	0	

8	GROS	SEXP.xlsx																		_ =
	Α	В	С	D	E	Z	AA	AB	AC	AD	AE	AF	AG	AH	Al	AJ /	K AL	AM	AN	AO
1	TYPE	EMPNO	LNAME	FNAME	SEQ	PENS AMT	GHI DIST %	CONTRAMT	SUB DIST	CYCLE GR		LOCAL SAL	OTHER	CONTMO	NOPAYS	CLASS CE	RT SERV	PAYLOC	VORKLOC	
2	G		BA80N	MISCHEL	6	0	0	46325.00		3843.75	39125.00	200.00	7000.00	10	12	5 C	1	101		
3	G	88363	CA6ALES	DA6	2	0	0	12950.40		1079.20	0.00	12950.40	0.00	10	12	8 N	1	302	302	
4	G	88363	CA6ALES	DA6	4	0	0	0.00		0.00	0.00	0.00	0.00	10	12	8 N	1	302	302	
5	G	88368	PU9LIAM	MOSTON	4	0	0	18340.00		1445.00	0.00	15840.00	2500.00	10	12	10 N	1	101	101	
6	G		CR7FT	AN7ERSON	2	0	0	50081.00		4156.75	49881.00	200.00	0.00	10		5 C	1	102		
7	G	88372	GA5E	MY5ES	4	0	0	18950.00		1457.69	0.00	15200.00	3750.00	10	12	8 N	1	101	101	
8	G	88373	GU4NN	FR4D	4	0	0	21769.17		1814.10	0.00	20269.17	1500.00	10		20 N	1	202	202	
9	G	88373	GU4NN	FR4D	5	0	0	0.00		0.00	0.00	0.00	0.00	10		20 N	1	202		
10	G	88383	WE2ZEL	GR2SEL	2	0	0	39325.00		3260.42	39125.00	200.00	0.00	10	12	5 C	1	102	102	
11	G	88388	SA5PLE	CA5MINE	3	0	0	14029.60		1169.13	0.00	14029.60	0.00	10	12	8 N	1	102	102	
12	G	88388	SA5PLE	CA5MINE	4	0	0	0.00		0.00	0.00	0.00	0.00	10	12	8 N	1	102	102	
13	G	88406	SH3H	CY3US	2	0	0	35660.00		2955.00	35460.00	200.00	0.00	10	12	5 C	1	102	102	
14	G	88425	LA8TON	OC8AVIO	2	0	0	17115.20		1426.27	0.00	0.00	17115.20	10	12	8 N	1	102	102	
15	G	88432	BA9BOUR	GE9ARO	2	0	0	15443.20		1286.93	0.00	0.00	15443.20	10	12	8 N	1	101	101	
16	G	88436	VE5ASCO	OR5LEE	2	0	0	18772.00		1564.33	0.00	18772.00	0.00	10	12	8 N	1	302	302	
17	G	88442	R07NEY	TR7STAN	2	0	0	33624.00		2571.08	342400.00	200.00	0.00	10	12	5 C	1	102	102	
18	G	88449	CH8STER	CA8SON	2	0	0	58025.00		4818.75	57825.00	200.00	0.00	10	12	5 C	1	102	102	
19	G	88462	PA3NELL	DO3INIQUE	5	0	0	58341.00		4845.09	56141.00	200.00	2000.00	10	12	5 C	1	101	101	
20	G	88487	HI2LMAN	WE2DIE	2	0	0	48628.00		4035.67	48428.00	200.00	0.00	10	12	5 C	1	101	101	
21	G	88492	GA5THIER	NU5BERS	5	0	0	45063.00		3738.59	42113.00	200.00	2750.00	10	12	5 C	1	102	102	
22	G	88493	GR4SSMAN	AN4LISA	3	0	0	53118.00		4409.83	52918.00	200.00	0.00	10	12	5 C	1	202	202	
23	G	88497	FE8DER	AN8LA	7	0	0	42479.00		3523.26	40779.00	200.00	1500.00	10	12	5 C	1	102	102	
24	G	88497	FE8DER	AN8LA	8	0	0	0.00		0.00	0.00	0.00	0.00	10	12	5 C	1	102	102	
25	G	88497	FE8DER	AN8LA	9	0	0	0.00		0.00	0.00	0.00	0.00	10	12	5 C	1	102	102	
H 4	<b>→</b> →	GROS	SEXP 🥙									4							III	



### **Deduction Export/Import**

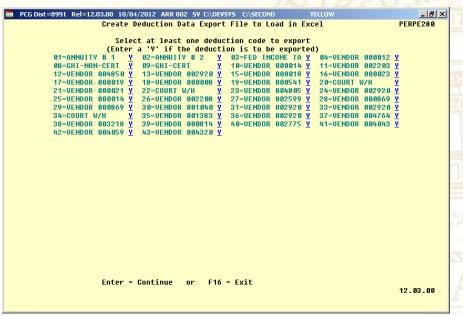
F2, F13, F8, F3

**Export** 

F2, F13, F8, F4

Import

Payroll Setup - Before F4







### **Deduction Export/Import**

### **Export**

- Enrollment
  - Life Insurance
  - Dental
  - Vision
- Report

### **Import**

- Enrollment
  - Life Insurance
  - Dental
  - Vision
- Change

	Α	В	С	D	Е	F	G	Н	1	J
1	TYPE	EMPNO	DEDNO	DEDAMT	EMPLR	DEDBEGDT	DEDENDDT	LNAME	FNAME	SSN
2	D	88358	4	5.07	N	0	0	RESTERIA	ZA3E	999-08-835
3	D	88358	8	80.58	N	0	0	RESTERIA	ZA3E	999-08-835
4	D	88358	24	10.08	N	0	0	RESTERIA	ZA3E	999-08-835
5	D	88358	33	16.69	Υ	0	0	RESTERIA	ZA3E	999-08-835
6	D	88361	9	129.18	N	0	0	BA8ON	MI8CHEL	999-08-836
7	D	88361	1	100.00	N	0	0	BA8ON	MI8CHEL	999-08-836
8	D	88361	3	326.64	N	0	0	BA8ON	MI8CHEL	999-08-836
9	D	88361	4	153.07	N	0	0	BA8ON	MI8CHEL	999-08-836
10	D	88361	11	39.37	N	0	0	BA8ON	MI8CHEL	999-08-836
11	D	88361	24	10.08	N	0	0	BA8ON	MI8CHEL	999-08-836
12	D	88361	25	56.90	N	0	0	BA8ON	MI8CHEL	999-08-836
13	D	88361	28	11.39	N	0	0	BA8ON	MI8CHEL	999-08-836
14	D	88361	33	16.69	Υ	0	0	BA8ON	MI8CHEL	999-08-836
15	D	88361	17	14.58	N	0	0	BA8ON	MI8CHEL	999-08-836
16	D	88361	18	79.00	N	0	0	BA8ON	MI8CHEL	999-08-836
17	D	88362	3	28.55	N	0	0	BE7NIER	CO7RINNE	999-08-836
18	D	88362	4	13.11	N	0	0	BE7NIER	CO7RINNE	999-08-836
19	D	88362	13	5.64	Υ	0	0	BE7NIER	CO7RINNE	999-08-836
20	D	88362	36	1.93	N	0	0	BE7NIER	CO7RINNE	999-08-836
21	D	88362	20	693.00	N	0	0	BE7NIER	CO7RINNE	999-08-836
22	D	88363	13	2.96	Υ	0	0	CA6ALES	DA6	999-08-836
23	D	88363	25	18.80	N	0	0	CA6ALES	DA6	999-08-836
24	D	88363	8	333.96	N	0	0	CA6ALES	DA6	999-08-836
25	D	88363	43	0.42	N	0	0	CA6ALES	DA6	999-08-836
26	D	88363	4	5.54	N	0	0	CA6ALES	DA6	999-08-836
27	D	88368	4	36.19	N	0	0	PU9LIAM	MO9TON	999-08-836
28	D	88368	13	2.96	Υ	0	0	PU9LIAM	MO9TON	999-08-836
29	D	88368	33	58.93	Υ	0	0	PU9LIAM	MO9TON	999-08-836
30	D	88368	8	239.26	N	0	0	PU9LIAM	MO9TON	999-08-836
31	D	88368	3	35.87	N	0	0	PU9LIAM	MO9TON	999-08-836



- How Does This Help ME???
  - Fulfill Request for Employee Demographic Information
    - Superintendent
    - School Board
  - Respond to Benefit Provider Request for Information
  - Provide Meaningful Data for 'What If' Analysis
  - Streamline Data Entry for New Requirements for Employee

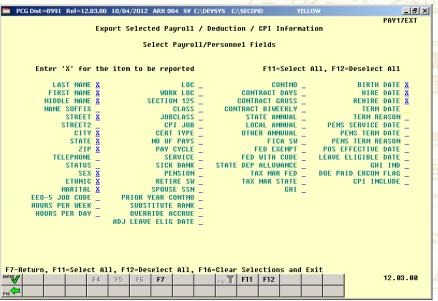
Respond to Benefit Provider Request for Information F2, F13, F8, F5 Set Filter for 'Active'

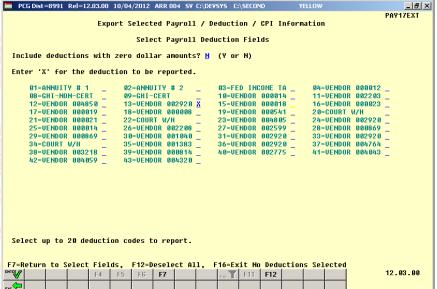
PCG Dist=8991 Rel=12.03.00 10/04/2012 ARR 004 5¥ C:\DEV5Y5	5 C:\SECOND YELLOW
	PAY17EXT
Export Selected Payroll / Dedu	ction / CPI Information
Export File Type: <u>E</u>	Export File for Report
	E = Export File for Report
	I = Create File to Modify & Import
F10 to set selection criteria Filter set: St	atus
Export sort order: © Employee Number	
C Employee SSN	
C Employee Name (Lname Fnam	ie)
Amount Format: • Include Decimal (\$10.00 = 10.	.001
O No Decimal (\$10.00 = 100	
SSN Format: • Alpha - 999-88-7777	
SSN FORMAC: © Alpha - 999-88-7777	
_	
Date Format: • MM/DD/CCYY • CCYYMMDD	
CCTTMMDD	
	elect PAY Items
	elect CPI Items
Deduction(s) Selected: 1 F6 to se	elect Deductions
Enter=Create File, F4=Select PAY Items, F5=Select C	PI Items, F6=Select Deductions, F16=Exit
	T F11 F12 12.03.00
PTG PTG	
F16 V	



#### **Respond to Benefit Provider Request for Information**

Select Employee Personnel Information Select Employee Deduction Information





#### **Export**

- List of Names
- How Many Minorities
- By Class
- By Location
- Your Choice

#### **Import**

- Ethnic
- EEO-5 Job Code
- Hours Per Day
- Hours Per Week
- Substitute Rank



	PAYEXP2																_ [	=
	Α	0	Р	Q	R	S	T	U	V	W	Х	Υ	Z	AA	AB	AC	AD	L
1	Empno									Rehire Date		DED Code				DED Er Amt		┸
2	88362		N		N	N	M	8/1/1983	9/1/2007	7/1/2008	VENDOR 002920	13	5.64	0.00%	0.00	0.00		1
3	88363		N		N	N	М	10/1/1973	2/1/2004		VENDOR 002920	13	2.96	0.00%	0.00	0.00		1
4	88368	N	N	Υ	N	N	M	10/1/1967	9/1/2000		VENDOR 002920	13	2.96	0.00%	0.00	0.00		1
5	88370	N	N	Y	N	N	M	3/1/1981	11/1/2007		VENDOR 002920	13	2.96	0.00%	0.00	0.00		
6	88373	N	N	Υ	N	N	M	4/1/1968	8/1/2004		VENDOR 002920	13	2.96	0.00%	0.00	0.00		
7	88379	N	N	Υ	N	N	M	4/1/1970	1/1/2009		VENDOR 002920	13	2.96	0.00%	0.00	0.00		
8	88388	N	N	Y	N	N	M	2/1/1956	8/1/1994		VENDOR 002920	13	2.96	0.00%	0.00	0.00		
9	88406	N	N	Y	N	N	M	5/1/1979	8/1/2010		VENDOR 002920	13	2.96	0.00%	0.00	0.00		
LO	88419	N	N	Υ	N	N	M	8/1/1961	8/1/1999	9/1/1999	VENDOR 002920	13	13.96	0.00%	0.00	0.00		
1	88425	Υ	N	N	N	N	M	7/1/1980	3/1/2004		VENDOR 002920	13	8.21	0.00%	0.00	0.00		
2	88432	Υ	N	N	N	N	S	12/1/1972	7/1/2008		VENDOR 002920	13	12.70	0.00%	0.00	0.00		
13	88436	Υ	N	N	N	N	M	10/1/1973	6/1/1992	8/1/1998	VENDOR 002920	13	15.66	0.00%	0.00	0.00		
14	88462	N	N	Υ	N	N	M	4/1/1971	8/1/2010		VENDOR 002920	13	18.00	0.00%	0.00	0.00		
15	88502	Υ	N	Υ	N	N	M	4/1/1970	4/1/2001		VENDOR 002920	13	20.96	0.00%	0.00	0.00		
16	88525	N	N	Υ	N	N	M	6/1/1953	7/1/2007		VENDOR 002920	13	2.96	0.00%	0.00	0.00		
17	88564	N	N	Υ	N	N	M	3/1/1963	8/1/1995	8/1/1996	VENDOR 002920	13	2.96	0.00%	0.00	0.00		
18	88573	N	N	Υ	N	N	M	12/1/1959	9/1/2003		VENDOR 002920	13	2.96	0.00%	0.00	0.00		
19	88595	N	N	Υ	N	N	M	3/1/1954	3/1/2006		VENDOR 002920	13	2.96	0.00%	0.00	0.00		
20	88602	N	Υ	N	N	N	S	3/1/1949	10/1/1994	8/1/1995	VENDOR 002920	13	2.96	0.00%	0.00	0.00		
21	88609	N	Υ	N	N	N	M	2/1/1951	8/1/1997		VENDOR 002920	13	2.96	0.00%	0.00	0.00		
•	<b>→</b>	PAYEX	P2012	1004	<b>*</b>						14							ĺ

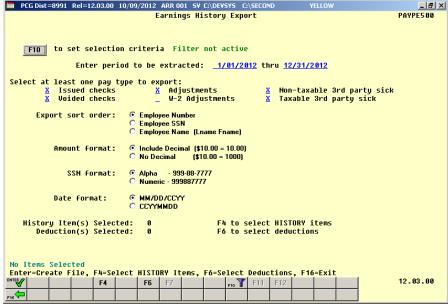
Dr. John D. Barge, State S

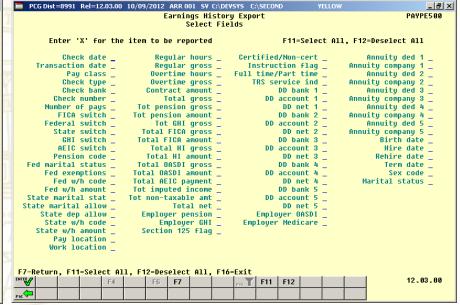
"Making Education Work for All Georgians
www.gadoe.org

### **Earnings History Export**

F2, F13, F8, F7

#### **Earnings**

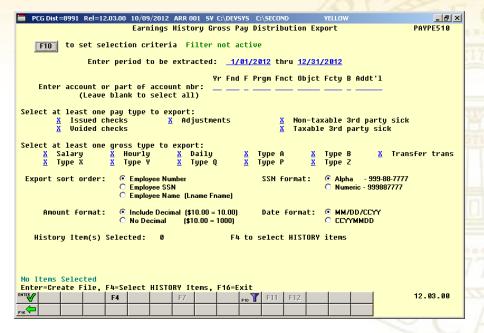


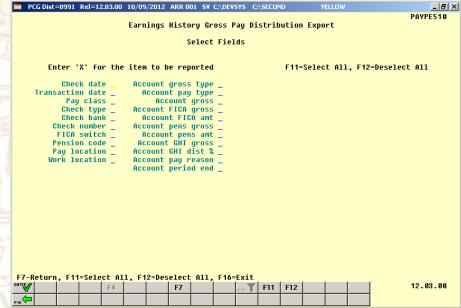


### **Earnings History Export**

F2, F13, F8, F8

#### **Gross Pay Distribution**







### **Financial Tools**

Budget Report

**Export** 

Range

Revenue Report

**Export** 

Range

GL Report

**Export** 

Budget/Revenue Load

**Export Import** 

Accounts Receivable Load

**Import** 

Claim Load

**Import** 

Receipt Load

**Import** 

PO Load

**Import** 

### **Export Financial Report for Analysis**

Option to Create Report and CSV File for Use with Excel

```
F1, F9, F1, F8
                    - Balance Sheet for Any Period
F1, F9, F3, F2
                    - Budget Account Activity Summary
                    - Budget Chart of Accounts
F1, F9, F3, F3
F1, F9, F30
                    - CS1 with Transmission File
F1, F9, F31
                    - DOAA Transparency in Government Export File
                    - General Ledger for Any Period
F1, F9, F1, F4
F1, F9, F1, F3
                    - Journal Voucher for Any Period
F1, F9, F1, F2
                    - Receipts for Any Period
F1, F9, F3, F9
                    - Revenue Account Activity Summary List
                    - Revenue Chart of Accounts
F1, F9, F3, F10
F1, F9, F1, F5/F6
                    - Revenue & Expenditure for any Period
                    - School Nutrition Online Reporting System File (DE 106)
F1, F9, F1, F9
                    - Trial Balance & Audit Year-End Transmission File
F1, F9, F1, F7
F1, F9, F1, F1
                    - Vendor Payments for Any Period
```

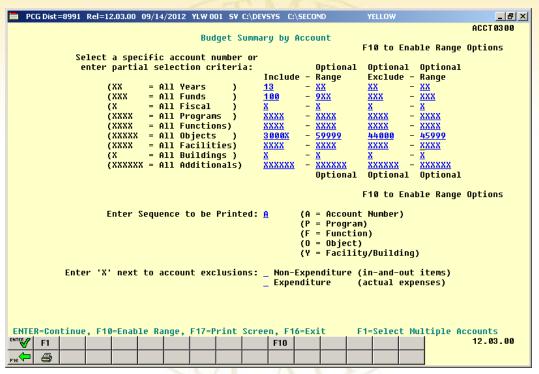


### **Export Financial Report for Analysis**

- How Will This Help ME???
  - Fulfill Request for Budget Analysis
    - Superintendent
    - School Board
  - Evaluate Budget Planning Options
  - Review Spending History
  - Provide Meaningful Data for 'What If' Analysis

### Report Include/Exclude Range

Some Reports will also provide export option to CSV file for analysis



F1, F9, F3, F2 - Budget Account Activity

F1, F9, F3, F9 - Revenue Account Activity

F1, F9, F3, F12 - Summary of Monthly Estimated vs Actual Expenses



### **Export Financial Report for Analysis**

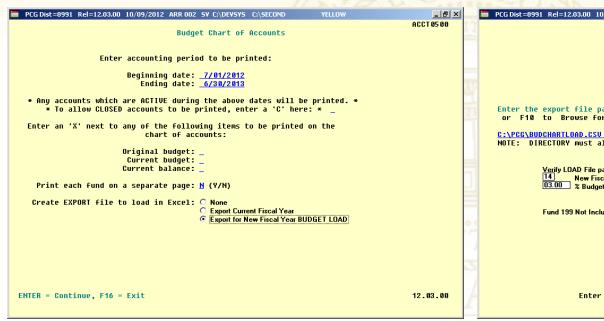
#### Export All Object 620xx and Sort by FCTY and/or FNCT

1	BUD	)GSU	IM2	0120925	.xlsx												
	Α	В	С	D	E	F	G	Н	I J	K	L	M	N O	P Q	R	S	T
1	FY	FND	F	PRGM	FNCT	OBJCT	FCTY I	B AD	DL Description	Original	Budget	Disbursed	FCTY	FNCT	Claims	Open PO's	Balance
2	12	100	0	3011	1000	62000	101	1	101 VOC.INSTR.ENERGY-FUEL MHS	0.00	0.00	0.00	0.00 101	0.00 1000	0.00	0.00	0.00
3	12	462	0	1839	2700	62000	102	1	0 FY12 21ST CENT FUEL MMS	8,840.00	8,840.00	8,327.09			0.00	0.00	512.91
4	12	608	0	9990	2700	62000	102	2	0 SUMMER FEEDING BUS FUEL	0.00	0.00	0.00	8,327.09 102		0.00	0.00	0.00
5	12	462	0	1839	2700	62000	202	1	0 BUS FUEL / EXPENSE	8,840.00	8,840.00	8,327.10			0.00	0.00	512.90
6	12	463	0	1839	2700	62000	202	1	0 21ST CENT BUS EXP. FY11	0.00	0.00	0.00	8,327.10 202		0.00	0.00	0.00
7	12	402	0	1763	2700	62000	302	1	0 MIGRANT SUMMER FUEL FOR BUS	0.00	0.00	0.00			0.00	0.00	0.00
8	12	403	0	1763	2700	62000	302	1	2 MIGRANT FUEL FIELD TRIP	0.00	0.00	0.00			0.00	0.00	0.00
9	12	462	0	1839	2700	62000	302	1	0 21ST CENT. FUEL MES	13,680.00	13,680.00	8,187.07	8,187.07 302		0.00	0.00	5,492.93
10	12	100	0	1320	2700	62000	8012	0	0 TRANSP.ENERGY/FUEL	168,000.00	168,000.00	119,174.12			1,814.56	0.00	47,011.32
11	12	402	0	1762	2700	62000	8012	0	0 MIGRANT BUS FUEL	1,100.00	1,100.00	567.80			0.00	0.00	532.20
12	12	402	0	1763	2700	62000	8012	0	0 MIGRANT SUMMER FUEL FOR BUS	0.00	0.00	0.00			0.00	0.00	0.00
13	12	462	0	1839	2700	62000	8012	0	0 21ST CENTURY TRANSP.FUEL EXP.	0.00	0.00	0.00			0.00	0.00	0.00
14	12	463	0	1839	2700	62000	8012	0	0 21ST CENTURY TRANSP.FUEL	0.00	0.00	0.00			0.00	0.00	0.00
15	12	560	0	1540	2700	62000	8012	0	0 PRE-K TRANSP. EXPENSE	0.00	0.00	9,330.75	129,072.67 801	2 153,913.93 2700	0.00	0.00	-9,330.75
16	12	100	0	9990	2600	62000	8013	0	0 M&O ENERGY/FUEL	50,000.00	50,000.00	48,802.20			0.00	0.00	1,197.80
17	12	100	0	9990	2600	62000	8013	1	0 M&O ENERGY/FUEL	14,000.00	14,000.00	8,573.91			0.00	0.00	5,426.09
18	12	100	0	9990	2600	62000	8013	2	0 M&O ENERGY/FUEL	100,000.00	100,000.00	102,770.99			0.00	0.00	-2,770.99
19	12	100	0	9990	2600	62000	8013	3	0 M&O ENERGY/FUEL	85,500.00	85,500.00	77,050.55			0.00	0.00	8,449.45
20	12	100	0	9990	2600	62000	8013	9	0 M&O ENERGY/FUEL	150,000.00	150,000.00				0.00	0.00	20,414.01
21	12	560	0	1540	2600	62000	8013	3	0 PRE-K OPERATIONS EXP.	0.00	0.00	6,141.64	372,925.28 801	372,925.28 2600	0.00	0.00	-6,141.64
22									Totals	599,960.00	599,960.00	526,839.21	526,839.21	526,839.21	1,814.56	0.00	71,306.23



## **Export Budget/Revenue for New Fiscal Year**

**F1**, **F3** (Budget) or **F1**, **F5**, **F3** (Revenue)







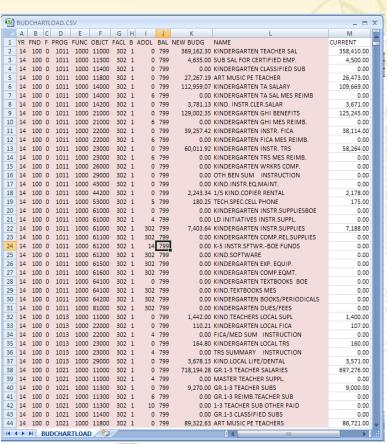
### **Export Budget for New Fiscal Year**

4 A YR	В	C D	E	F	G H		J	K	L	M	N	0	Р	Q	R
	FND			-					NAME	CURRENT			•	~	- "
14	100			11000	302 1		799		KINDERGARTEN TEACHER SAL	358.410.00					
14	100			11300	302 1		799		SUB SAL FOR CERTIFIED EMP.	4,500.00					
14	100	0 1011	1000	11400	302 1	0	799		KINDERGARTEN CLASSIFIED SUB	0.00					
14	100			11800	302 1	0	799		ART MUSIC PE TEACHER	26,473.00					
14	100			14000	302 1		799	, , , , , , , , , , , , , , , , , , , ,	KINDERGARTEN TA SALARY	109.669.00					
14	100	0 1011		14000	302 1		799		KINDERGARTEN TA SAL MES REIMB	0.00					
14	100	0 1011	1000	14200	302 1	0	799	3.781.13	KIND. INSTR.CLER.SALAR	3,671.00					
14	100	0 1011	1000	21000	302 1	0	799	129.002.35	KINDERGARTEN GHI BENEFITS	125.245.00					
14	100	0 1011	1000	21000	302 1	6	799	0.00	KINDERGARTEN GHI MES REIMB.	0.00					
14	100	0 1011		22000	302 1		799		KINDERGARTEN INSTR. FICA	38.114.00					
14	100	0 1011	1000	22000	302 1		799		KINDERGARTEN FICA MES REIMB.	0.00					
14	100			23000	302 1		799		KINDERGARTEN INSTR. TRS	58,264.00					
14	100			23000	302 1		799		KINDERGARTEN TRS MES REIMB.	0.00					
14	100			26000	302 1		799		KINDERGARTEN WRKRS COMP.	0.00					
14	100	0 1011	1000	29000	302 1	0	799	0.00	OTH BEN SUM INSTRUCTION	0.00					
14	100	0 1011	1000	43000	302 1	0	799	0.00	KIND.INSTR.EQ.MAINT.	0.00					
14	100	0 1011	1000	44200	302 1	0	799	2.243.34	1/5 KIND.COPIER RENTAL	2.178.00					
14	100	0 1011	1000	53000	302 1	5	799	180.25	TECH.SPEC.CELL PHONE	175.00					
14	100	0 1011	1000	61000	302 1	0	799	0.00	KINDERGARTEN INSTR.SUPPLIESBOE	0.00					
14	100	0 1011	1000	61000	302 1	4	799	0.00	LD INITIATIVES INSTR.SUPPL.	0.00					
14	100	0 1011	1000	61000	302 1	302	799	7.403.64	KINDERGARTEN INSTR.SUPPLIES	7.188.00					
14	100	0 1011	1000	61100	302 1	302	799	0.00	KINDERGARTEN COMP.REL.SUPPLIES	0.00					
14	100	0 1011	1000	61200	302 1	14	799	0.00	K-5 INSTR.SFTWRBOE FUNDS	0.00					
14	100	0 1011	1000	61200	302 1	302	799	0.00	KIND.SOFTWARE	0.00					
14	100	0 1011	1000	61500	302 1	302	799	0.00	KINDERGARTEN EXP. EQUIP.	0.00					
14	100	0 1011	1000	61600	302 1	302	799	0.00	KINDERGARTEN COMP.EQMT.	0.00					
14	100	0 1011	1000	64100	302 1	0	799	0.00	KINDERGARTEN TEXTBOOKS BOE	0.00					
14	100	0 1011	1000	64100	302 1	302	799	0.00	KIND.TEXTBOOKS MES	0.00					
14	100	0 1011	1000	64200	302 1	302	799	0.00	KINDERGARTEN BOOKS/PERIODICALS	0.00					
14	100	0 1011	1000	81000	302 1	302	799	0.00	KINDERGARTEN DUES/FEES	0.00					
14	100	0 1013	1000	11000	302 1	0	799	1,442.00	KIND.TEACHERS LOCAL SUPL	1,400.00					
14	100	0 1013	1000	22000	302 1	0	799	110.21	KINDERGARTEN LOCAL FICA	107.00					
14	100	0 1013	1000	22000	302 1	4	799	0.00	FICA/MED SUM INSTRUCTION	0.00					
14	100	0 1013	1000	23000	302 1	0	799	164.80	KINDERGARTEN LOCAL TRS	160.00					
14	100	0 1013	1000	23000	302 1	4	799	0.00	TRS SUMMARY INSTRUCTION	0.00					
14	100	0 1013	1000	29000	302 1	0	799	3,678.13	KIND.LOCAL LIFE/DENTAL	3,571.00					
14	100	0 1021	1000	11000	302 1	0	799	718,194.28	GR.1-3 TEACHER SALARIES	697,276.00					
14	100	0 1021	1000	11000	302 1	4	799	0.00	MASTER TEACHER SUPPL.	0.00					
14	100	0 1021	1000	11300	302 1	0	799	9,270.00	GR.1-3 TEACHER SUBS	9,000.00					
14	100	0 1021	1000	11300	302 1	6	799	0.00	GR.1-3 REIMB.TEACHER SUB	0.00					
14	100	0 1021	1000	11300	302 1	10	799	0.00	1-3 TEACHER SUB OTHER PAID	0.00					
14	100	0 1021	1000	11400	302 1	0	799	0.00	GR.1-3 CLASSIFIED SUBS	0.00					
14	100	0 1021	1000	11800	302 1	0	799	89,322.63	ART MUSIC PE TEACHERS	86,721.00					

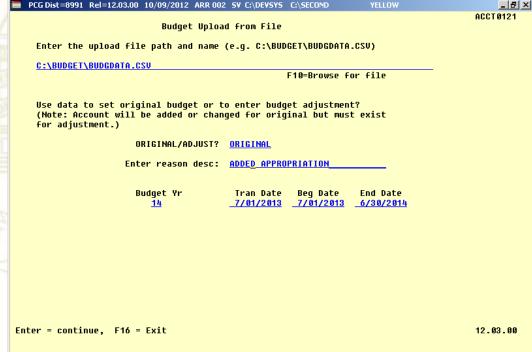


### **Import Budget**

Export Current Budget to Modify & Import for New Financial Year



F1, F1, F4





### **Import Financial Data Entry**

Option to Import Financial Data Input from CSV File Created with Excel

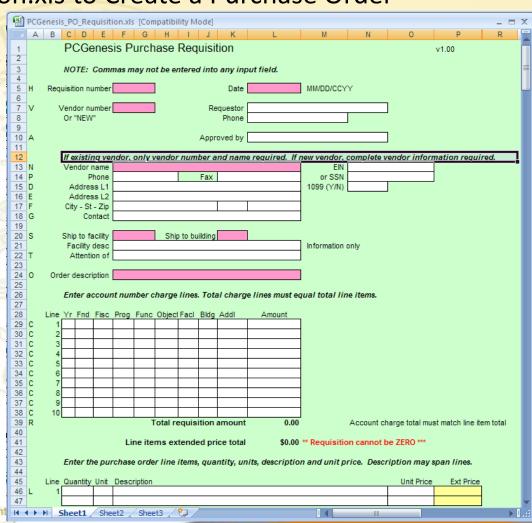
```
F1, F2, F2 - Import Purchase Order
```

```
F1, F3, F5 - Import Claim
```

### **Import Purchase Order**

Use PCGenesis\_PO\_Requisition.xls to Create a Purchase Order

- H Requisition, Date
- V NEW or Vendor Nbr
- N Vendor Name, EIN
- P Phone, SSN
- D Address 1, 1099
- E Address 2
- F City, St, Zip
- G Contact
- S Ship to facility, Ship to Building
- T Attention of
- O Order Description
- C Enter up to 10 Charge Lines
- R Enter Total (Must Balance)
- L Enter Items, Qty, Unit, Desc, Price



### **Import Claim**

Use claim.xls to Create a Claim (Non-PO)

#### Line 2 – Enter Reason for Claim

V – Vendor Nbr, Reference, Blnc, Date

X – Discount Date & Amount

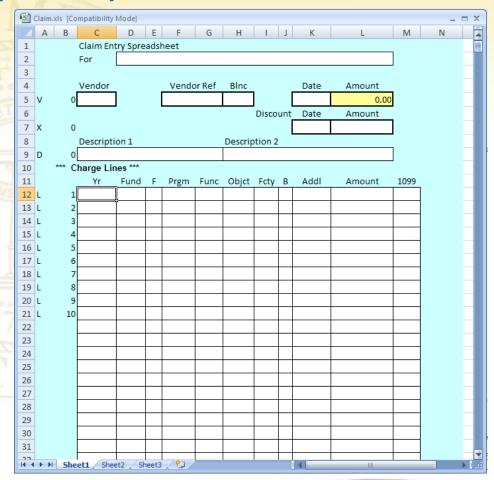
D – Description 1 & 2

L – Enter Account, Amount, 1099

(Up to 998 entries allowed)

#### Example:

Summer Salary Accrual Power Bill





### Import Receivable/Receipt

Use ReceiptOrReceivableTemplate.xls to Create a Receipt or Receivable

H – 'RCV' (receivable) or 'REC' (receipt)

Line 5 – Enter Reason

B – A/R balance acct for Receivable or

R – Reference # for Receipt

S – Source, Date

D – Accounts Receivable Reason

L – Enter Account, Amount

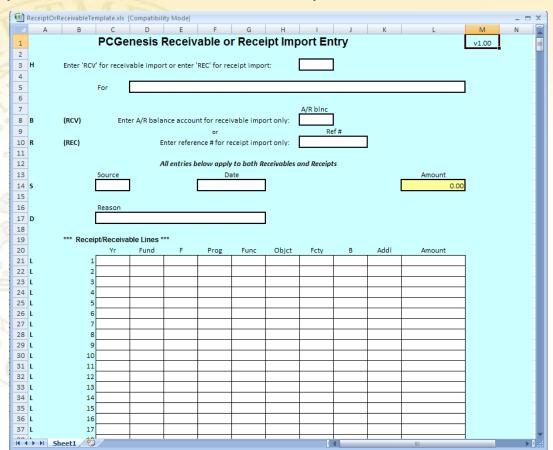
(Up to 998 entries allowed)

Create this to import a Receivable, Then Change the 'H' & 'R' lines to import the Receipt

#### Example:

**QBE** 

**Taxes** 



Example: Will Aid Processing Monthly QBE



### **Import Journal Entry**

Use Journal Entry.xls to Create a Journal Entry

- V Voucher Nbr, MM, DD, YY, FY. Reason
- C Bank, Ck No, Vendor/Payee, Amt (998)
- L Acct Type, 1099, Account, DR Amount CR Amount, Bank, Source/Vendor
- C Bank, Ck No, Vendor/Payee, Amt (20)

(Up to 20 Lines OR up to 998 Lines)

#### Example:

QBE (no longer best option)

Transfer Fund from School Nutrition

